UTILISATION OF MRA TO PREDICT THE COMPRESSIVE STRENGTH OF CEMENT MORTAR WITH DIFFERENT W/C RATIOS IN THE AREA OF CHEMICAL ATTACK

¹G.Mohan Krishna, ²R.Shabhari, ³M.Rajender reddy, ⁴Perika Ramasri

^{1,2,3}Assistant Professor, ⁴UG Student, ^{1,2,3,4}Department of Civil Engineering, Visvesvaraya College of Engineering & Technology, Hyderabad, India

Abstract

The non-linear statistical method known as multiple regression analysis (MRA) is used to forecast the strength parameter of mortar or concrete. The versatile substance utilized in building projects is mortar. The w/c ratio, environmental factors, chemicals, etc. all typically affect the cement mortar's compressive strength. There are two phases to the process. Using compressive testing equipment, the mortar's compressive strength was first determined. Different water-cement ratios (0.3, 0.4, 0.5, and 0.6) are used to mould mortar cubes, which are then cured in MgCl2 solutions at 0%, 5%, 10%, and 15% concentrations. The compressive strength of these mortar cubes has been evaluated for 28 days, 56 days, and 90 days. Utilizing experimental results, the prediction equation is developed in the second step. These experimental values and predicted values are compared. R2 and standard error values of modal equation are 0.85 and 2.38 respectively. **Keywords-** Multiple Regression Analysis(MRA), W/C ratio.

Reywords- Multiple Regression Analysis(MIRA), w/C

Introduction

The term "mortar" comes from the Latin word "mortarium," which meaning "to smash." Stones, bricks, and concrete masonry are all bound together by the versatile substance known as mortar. Additionally, it is employed as a decorative element on walls sometimes and to cover in the uneven gaps between stone walls. Cement mortar hardens during curing, resulting in a stiff component. Because it is utilized as the cheapest material to repair the building blocks, the mortar functions as a weaker component in comparison to the building blocks and serves as a sacrifice element in masonry. Mortar typically consists of a binding agent, fine aggregate, and water. In construction cement mortar has better advantage over lime mortar by setting quickly and becoming a rigid mass. The strength of mortar depends upon its mix proportions.

Water-Cement Ratio

If the water content increases strength of cement mortar will decreases. Water-cement ratio is inversely proportional to the compressive strength of the mortar. Approximately 23% of water by the weight of the cement is required to complete the hydration process and 15% of water by the weight of cement is entrapped in between the voids of cement paste. So, the total water required for consistency of cement is approximately 38% by the weight of the cement.

Regression Analysis

Regression analysis is a statistical process of comparing relationships between outcome results. The most commonly used analysis is linear regression where researcher finds the valuewhich is closest to data according to specific mathematical criterion. Regression analysis is used for two conceptual different purposes. Firstly it is used for divination and predicts where it is use has most accurate overlap with machine learning. Secondly this analysis can be used to conclude the relationship between independent and dependent variables. But mostly regression compares relationship between dependent variables and collection of independent variables in fixed dataset.

Objectives:

To find the compressive strength of mortar with varying w/c ratio in MgCl2 solution.

To develop the prediction model using experimental compressive strength values with the help of MRA.

Methodology

The study is made by casting of cement mortar cubes (1:3) with varying water-cement from 0.3 to 0.6 and cured in MgCl2 solution(0% to 15%) then tested for 28days, 56days and 90days compressive strength. By using these experimental values compressive strength prediction equation is developed in the regressionanalysis tool. Then these experimental and predicted values are compared.

Materials and their properties:

The following are materials used in project work and each is explained in detail. They are as follows:

- i. Cement
- ii. Fine aggregate
- MgCl2 solution iii.
- iv. Water

i. Cement: Cement is a binding material and it occupies 20% to 30% of the total volume of mortar. In this investigation OPC53 grade cementis used.

Table 1: Physical properties of Cement

Results
33
45
187
7.5
1.0
3.15

Fine aggregate: In this experimental investigation naturally occurring river sand is used. The sand which is passing through the 4.75mm sieve and retained on 75µ sieve is used. Sand is of zone-II as per IS 383-1970. In the mortar 70% to 80% of volume occupies by the fine aggregate.

Table	2:Physical	properties	of Fine aggregate
	2	1 1	

Description of test	Results	
Specific gravity	2.71	
Water absorption	1.42	1
Fineness modulus	2.39	
Zone	ĩ	

MgCl2 solution: It is prepared by adding the magnesium chloride pellets to the distilled water. For example to prepare the 5% MgCl2 solution 5grams of magnesium chloride pellets are added to 1 litre of distilled water.

Water: As per IS 456: 2000 the water used in the mixing should be portable water. Water is clean, odorless, colorless and free from organics material. Water which is used in mortar mixing having ph range from 6.5 to 8.5.

w/c ratio	Cement(kg/m ³)		Sand(kg/m ³)	Water(lit /m ³)
0.3	4	178.8	1915.2	143.64
0.4	4	178.8	1915.2	191.52
0.5	4	178.8	1915.2	239.4
0.6	4	178.8	1915.2	287.28

Table 3: Quantity of materials per cubic meter fordifferent w/c ratio

70

Figure 1: Casting of cement mortar cubes



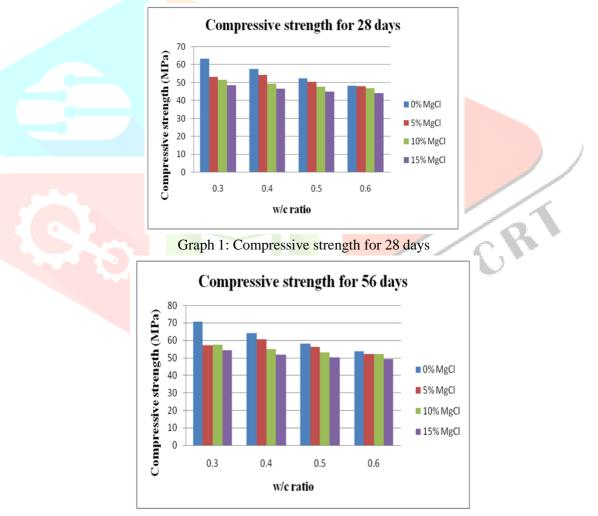
IS 4031(part 6) 1988 code book is followed to cast the mortar cubes.

Results

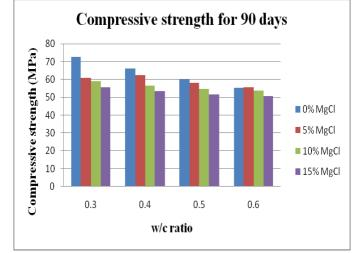
Compressive Strength Test

In the below graphs, w/c ratio is taken on x-axis and compressive strength is taken on y-axis. Three graphs are plotted for 28days, 56days and 90days curing age. From all the graphs it is concluded that the maximum compressive strength is obtained at 0% MgCl2 solution and

0.3 w/c ratio.



Graph 2: Compressive strength for 56 days



Graph 3: Compressive strength for 90 days

Development of Modal Equation

The multiple linear regression is developed using excel software and the modal accuracy is found out in terms of R^2 as 0.85. This R^2 value shows that strong relation between the predicted values and experimental values.

Compressive Strength = Intercept+(W/Cratio)*a1+(Curing days)*a2+(MgCl2 %)*a3 Finally obtained equation is:

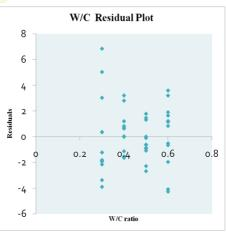
Compressive Strength= 65.28 – 26.99(W/Cratio) + 0.11(Curing days) – 0.65(MgCl2 %) Output:

Regression statistics:

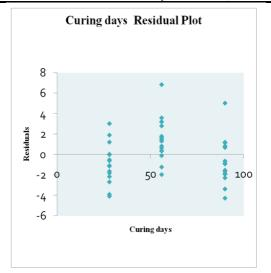
Mutliple R	0.925582
R Square	0.856702
Adjusted R Square	0.846932
Standard Error	2.387539
Observations	48

Plotting

The below graphs are plotted between dependent variable (residuals) and independent variables (w/c ratio, curing days). Residual showing on Y- axis and independent variables on X-axis. Residual is the difference between the predicted values and experimental values.

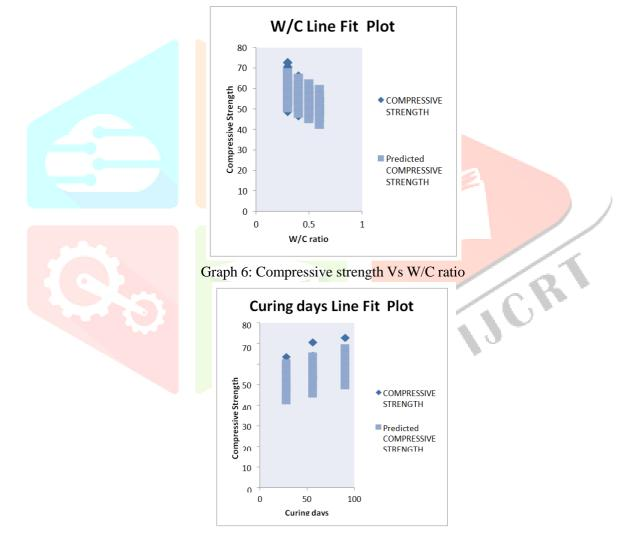


Graph 4: Residuals Vs W/C ratio



Graph 5: Residuals Vs curing days





Graph 7: Compressive strength Vs curing days

Conclusions

The conclusions from the study are as follows: The compressive strength of cement mortar decreases from 0.3 to 0.6 when the w/c ratio is increased. The compressive strength of the mortar is lowered from 0 to 15 by increasing the MgCl2 solution %. With a 0.3 w/c ratio and a 0% MgCl2 solution, the compressive strength is at its maximum. Minimum strength using 15% MgCl2 solution and 0.6 w/c. The R2value for the linear regression model, which was created, was 0.85. The model's standard error is 2.38, which is quite low.

www.ijcrt.org

References:

- [1] Chou, Jui-Sheng, and Chih-Fong Tsai. "Concrete compressive strength analysis using a combined classification and regression technique." Automation in Construction 24(2012): 52-60.
- [2] Ohemeng, Eric A., and Stephen O. Ekolu. "Strength prediction model for cement mortar made with waste LDPE plastic as fine aggregate." Journal of Sustainable Cement-Based Materials 8.4 (2019): 228-243.
- [3] Tiwari, Preeti, Rajiv Chandak, and R. K. Yadav. "Effect of salt water on compressive strength of concrete." International Journal of Engineering Research and Applications 4.4(2014): 38-42.
- [4] Taylor, Michael A., and Adam Kuwairi. "Effects of ocean salts on the compressive strength of concrete." Cement and ConcreteResearch 8.4 (1978): 491-500.
- [5] Reddy, V. Venkateswara, et al. "Effect of magnesium chloride (MgCl2) on ordinaryPortland cement concrete." Indian Journal of Science and Technology 4.6 (2011): 643-645.
- [6] Sutter, Lawrence, et al. "Petrographic evidence of calcium oxychloride formation in mortars exposed to magnesium chloride solution." Cement and Concrete Research 36.8(2006): 1533-1541.
- [7] Xie, Ning, Yudong Dang, and Xianming Shi."New insights into how MgCl2 deterioratesPortland cement concrete." Cement and ConcreteResearch 120 (2019): 244-255.
- [8] Eskandari, Hamid, Morteza Gharouni Nik, and Mohammad Mahdi Eidi. "Prediction of mortar compressive strengths for different cement grades in the vicinity of sodium chloride using ANN." Procedia Engineering 150 (2016): 2185-2192.
- [9] Magudeaswaran, P., C. Vivek Kumar, and Rathod Ravinder. "Prediction of strength and durability properties of HPC composites using Adaptive Neuro-fuzzy Inference System." E3S Web of Conferences. Vol. 184. EDP Sciences, 2020.
- [10] Nematinejad, Masoud, et al. "ANNPrediction of bond strength between steel rebar and concrete containing microsilica, nano-silica and fibers."
- [11] Abdeen, Mostafa AM, and Hossam Hodhod. "Analytic Formulae for Concrete Mix Design Based on Experimental Data Base and Predicting the Concrete Behavior Using ANNTechnique." International Journal of engineering 4.5 (2011): 368-386.
- [12] Eskandari-Naddaf, Hamid, and Ramin Kazemi. "ANN prediction of cement mortar compressive strength, influence of cement strength class." Construction and Building Materials 138 (2017): 1-11.
- [13] Maes, Mathias, and Nele De Belie. "Resistance of concrete and mortar againstcombined attack of chloride and sodium sulphate." Cement and Concrete Composites 53 (2014): 59-72.
- [14] Chen, Yanjuan, et al. "Resistance of concrete against combined attack of chloride and sulfate under dryingwettingcycles." Construction and BuildingMaterials 106 (2016): 650-658.
- [15] Wang, Dezhi, et al. "Durability of concrete containing fly ash and silica fume against combined freezing-thawing and sulfate attack." Construction and BuildingMaterials 147 (2017): 398-406.
- [16] Joshaghani, Alireza. "Evaluating the effects titanium dioxide on resistance of cement mortar against combined chloride and sulfate attack." Structural Concrete 19.5 (2018): 1318-1327.
- [17] Maes, Mathias, Florian Mittermayr, and Nele De Belie. "The influence of sodium and magnesium sulphate on the penetration of chlorides in mortar." Materials and structures 50.2 (2017): 153