www.ijcrt.org © 2017 IJCRT | National Conference Proceeding NCESTFOSS Dec 2017 | ISSN: 2320-2882 National Conference on Engineering, Science, Technology in Industrial Application and Significance of Free Open Source Softwares Organized by K G REDDY College of Engineering & Technology & IJCRT.ORG 2017

A Relative Execution Investigation of OFDM using MATLAB Recreation with M-PSK and M-QAM Mapping

¹P.Spandana, ²U.Alavelu ¹Asst Professor, ²Asst Professor ^{1,2}ECE, ¹,²KGRCET, Moinabad, India

Abstract— In remote correspondence, idea of parallel transmission of images is connected to accomplish high throughput and better transmission quality. Orthogonal Recurrence Division Multiplexing (OFDM) is one of the methods for parallel transmission. The possibility of OFDM is to part the aggregate transmission transfer speed into various orthogonal subcarriers all together to transmit the images utilizing these subcarriers in parallel. In this paper, proposed OFDM framework configuration is reproduced utilizing MATLAB simulink tool stash. The computerized adjustment plans for example, M-PSK (M-array Stage Move Keying) and M-QAM (M-array Quadrature Plentifulness Adjustment), which give method for parallel transmission, are contrasted with investigate the BER execution of outlined OFDM framework. Specified plans utilized as a part of OFDM framework can be chosen on the premise of the necessity of energy or range effectiveness and BER examination.

Keywords—OFDM;MATLAB Simulink;M-PSK;M-QAM;BER

I.INTRODUCTION

Numerous techniques are proposed to battle the multipath impacts in remote correspondence. One of the answers for battle Entomb Image Impedance (ISI) is multicarrier balance for information transmission [1], [3], [11], that is Orthogonal Recurrence Division Multiplexing (OFDM). The examination of Bit Blunder Rate (BER) execution recommends, OFDM is superior to Code Division Numerous Entrance (CDMA) which is for the most part consolidated in existing 3G frameworks [3], [11]. The point of OFDM is to separate the wide recurrence selectivity of blurring channels into various level blurring channels [1], [11]. Using a Discrete Fourier Change (DFT) for the age and gathering of OFDM signals takes out the necessity of banks of simple sub transporter oscillators [5] [10]. Orthogonality property permits numerous data signs to be transmitted in parallel over a typical channel and identified, without impedance. In OFDM range each sub channel has a crest at the subcarrier recurrence and nulls uniformly divided with a recurrence hole equivalent to the transporter dispersing $\Delta f = 1/T$ s, where Ts is OFDM image span [1], [2], [5]. Another normal for orthogonality is that every bearer has a whole number of sine wave cycles in a single piece period [8]. Despite the fact that OFDM empowers basic evening out, it is delicate to transporter recurrence balance [2], [7]. The top to normal proportion (Standard) of the transmitted flag control is huge [4], [5], [7], [8]. OFDM framework execution can be enhanced by channel coding [1], [6].

II. DISPLAY PLAN OF OFDM HANDSET UTILIZING MATLAB/SIMULINK

The OFDM system is modeled using MATLAB/SIMULUNK to allow various parameters of the system to be varied and tested. The following OFDM system parameters are considered for the simulation.

Bit rate R = 1/T: 1 Mbps Information mapping: M-PSK and M-QAM IFFT, FFT estimate: 64-point Channel utilized: AWGN Watch Interim size: IFFT measure/4 = 16 tests OFDM transmitted casing size: 64+16 = 80

The framework display for OFDM with M-PSK mapping is appeared in Figure 1, speaking to the following pieces. M-PSK piece can be traded by M-QAM obstruct for promote correlation.

A.Parallel source

The subjective Bernoulli twofold generator produces combined data that is diagram based. In data yield, 48 tests for each packaging are used, and data rate is 1 Mbps.

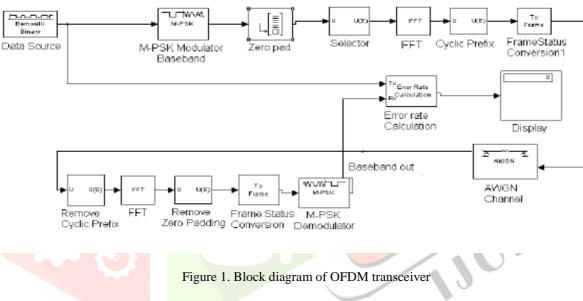
www.ijcrt.org © 2017 IJCRT | National Conference Proceeding NCESTFOSS Dec 2017 ISSN: 2320-2882 National Conference on Engineering, Science, Technology in Industrial Application and Significance of Free Open Source Softwares Organized by K G REDDY College of Engineering & Technology & IJCRT.ORG 2017

B.Data mapping

The info information stream is accessible serially, changed over into parallel stream as indicated by advanced adjustment plot. The information is transmitted in parallel by relegating each information word to one transporter in the transmission. Once each subcarrier has been apportioned images, they are stage mapped by balance conspire, which is then spoken to by a complex In-stage and Quadrature-stage (I-Q) vector.

The group of stars charts of various M-PSK and M-QAM mapping are appeared in Figure 2. Consider QPSK mapping in M-PSK piece of proposed display, which maps 2 bits per image into stage, as appeared in Figure 2(a). Every blend of 2 bits of information relates to an extraordinary I-Q vector. In M-PSK obstruct, by changing bits per image, we can delineate information for 8-PSK, 16-PSK and so forth. By moving to higher request group of stars, it is conceivable to transmit more bits per image in parallel bringing about rapid correspondence. The utilization of stage move keying produces consistent sufficiency flag and lessen issues with sufficiency variance because of blurring.

M-QAM tweak can be considered as blend of ASK (Amplitude Shift Keying) furthermore, M-PSK. Computerized M-PSK is an exceptional instance of M-QAM, where the abundancy of the tweaked flag is steady. In M-QAM, group of stars focuses are typically orchestrated in a square matrix with level with even and vertical dividing as appeared in Figure 2(c) and Figure 2(d), albeit different arrangements are likewise conceivable [9]. In the event that information rates past those offered by 8-PSK are required, it is more common to move to M-QAM since it accomplishes a more noteworthy separation between neighboring focuses in the I-Q plane by dispersing the focuses all the more equally. In M-QAM the area of group of stars focuses never again show a similar adequacy thus the demodulator should now effectively identify stage and abundancy, as opposed to simply stage.



C.IFFT-Frequency space to time area change

The IFFT changes over recurrence space information into time area flag and in the meantime keeps up the orthogonality of subcarriers. The genuine flag yield can be created by masterminding conjugate subcarriers [4] as appeared in Figure 3(b). In this stage, IFFT mapping, zero cushion, and selector pieces are incorporated. Zero cushion pieces adds zeros to change the IFFT canister size of length L, as the quantity of subcarriers might be less than canister estimate. Selector square reorders the subcarriers. The IFFT canister setting, for complex OFDM motion for the given outline, is appeared in Figure 3(a). The IFFT piece figures the Backwards Fast Fourier Transform (IFFT) of length L focuses, where L must be energy of 2 [8].

D. Guard period

The effect of ISI on an OFDM signal can be eliminated by the addition of a guard period at the start of each symbol [5]. This guard period is a cyclic copy that extends the length of the symbol waveform. The guard period adds time overhead, decreasing the overall spectral efficiency of the system. Guard duration should be longer than channel delay spread [5]. After the guard band has been added, the symbols are converted into serial form. One frame length duration T = Ts + Tg, where Ts = NT, N = number of carriers. This is the OFDM base band signal, which can be up converted to required transmission frequency.

An AWGN channel model is then applied to transmitted signal. The model allows for the Signal to Noise Ratio (SNR) variation. The receiver performs the reverse operation of the transmitter. The receiver consists of removal of guard band, FFT, removal of zero padding and demapping of data.

III. EXPECTED SIMULATION RESULTS

The execution of an information transmission framework is generally broke down and measured in wording of the likelihood of mistake at given piece rate and SNR. The parameter Eb/No, where Eb is bit energy and No is Noise Energy, is balanced each time by changing commotion in the planned channel.

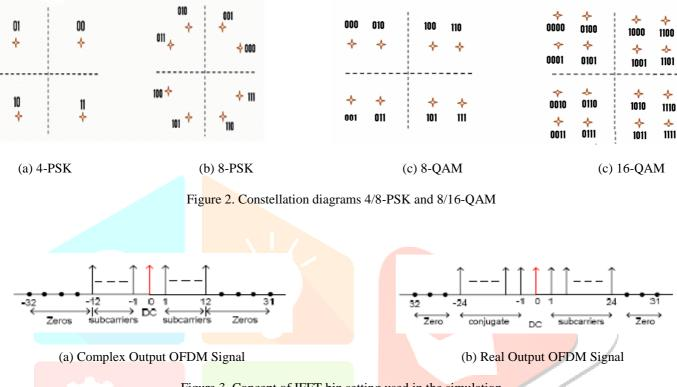


Figure 3. Concept of IFFT bin setting used in the simulation

For particular Eb/No value, system is simulated and corresponding probability of error is noted. The proposed design is simulated with necessary parameter changes for QPSK, 8-PSK and 16-PSK. As shown in Figure 4, if we go on increasing the Eb/No value, BER reduces. In comparison of BER performance for M-PSK, it is observed that use of a higher M-array constellation is better for high capacity transmission but the drawback is that the points on constellation are closer which makes the transmission less robust to errors with same SNR. For OFDM with QPSK simulation, constellation diagram of transmitted signal and received signal is shown in Figure 5. The OFDM with 8-QAM and 16-QAM mapping simulation are analyzed for BER performance and compared with 8-PSK and 16-PSK systems simulation as shown in Figure 6.

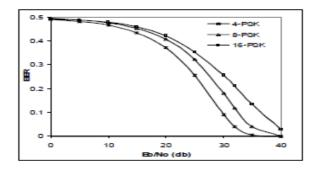
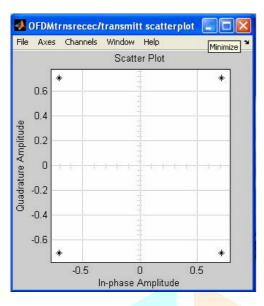
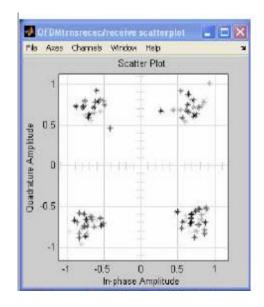


Figure 4. BER performance comparison of 4/8/16-PSK

www.ijcrt.org © 2017 IJCRT | National Conference Proceeding NCESTFOSS Dec 2017 ISSN: 2320-2882 National Conference on Engineering, Science, Technology in Industrial Application and Significance of Free Open Source Softwares Organized by K G REDDY College of Engineering & Technology & IJCRT.ORG 2017



(a) Transmitted signal with 4 phases



(b) Received signal with phase distortions



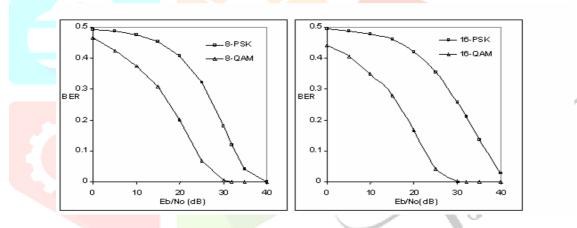


Figure 6. BER performance comparisons of 8/16-PSK and 8/16-QAM

IV.CONCLUSION

OFDM is a capable regulation system utilized for high information rate, and can wipe out ISI. It is computationally productive because of the utilization of FFT systems to execute regulation furthermore, demodulation capacities. The execution of OFDM is tried for two advanced balance systems to be specific M-PSK and M-QAM utilizing MATLAB/SIMULINK tool compartment. It is seen from M-PSK BER plot that BER is less if there should arise an occurrence of 4-PSK for low Eb/No as contrasted with 8-PSK and 16-PSK. Subsequently, high estimation of M-array expands range productivity, be that as it may, effortlessly influenced by clamor. So OFDM framework with QPSK conspire is reasonable for low limit, short separation application. While the OFDM with higher M array balance conspire is utilized for extensive limit, long separation application at the cost of slight increment in Eb/No.

The comparison of M-PSK and M-QAM indicates that, BER is large in M-PSK as compared to M-QAM and it generally depends on applications. For higher value of M that is for M > 16, QAM modulation scheme is used in OFDM. Similarly, results can be tested with addition of channel coding block in the model design.

www.ijcrt.org © 2017 IJCRT | National Conference Proceeding NCESTFOSS Dec 2017 ISSN: 2320-2882 National Conference on Engineering, Science, Technology in Industrial Application and Significance of Free Open Source Softwares Organized by K G REDDY College of Engineering & Technology & IJCRT.ORG 2017

V. REFERENCES

[1] John A.C Bingham, "Multicarrier modulation for data transmission: An idea whose time has come," IEEE Communication Magazine, May 1990, vol.28, issue 5, pp.5-14.

[2] Flemming Bjerge Frederiksen and Ramjee Prasad, "An Overview of OFDM and related techniques towards development of future wireless multimedia communications," Radio and Wireless Conference, 11-14 Aug 2002, IEEE, pp.19-22.

[3] Mehul Jain and M. Mani Roja, "Comparison of OFDM with CDMA System in Wireless Telecommunication for multipath delay spread," The first IEEE and IFIP International Conference in Central Asia, 26-29 Sept. 2005, pages 5.

[4] Burton R. Saltzberg, "Comparison of single carrier and multitone digital modulation for ADSL application," IEEE communication Magazine, Nov. 1998, vol.36, issue 11, pp. 114-121.

[5] William Y. Zou Yiyan Wu, "COFDM: An Overview," IEEE Transaction on Broadcasting, March 1995, vol.41, issue 1, pp. 1-8.

[6] W.A.C. Fernando, R.M.A.P. Rajtheva, K.M.Ahmed, "Performance of coded OFDM with higher modulation schemes," Communication Technology Proceedings, Beijing, China, October 22-24, 1998, vol.2 pp. 2.

[7] Zhengdao Wang, "OFDM or single carrier block transmission," IEEE Transaction on Communication, March 2004, vol.52, issue 3, pp. 480-394.

[8] Wi-LAN, Wireless Data communications, "Wideband Orthogonal Frequency Divison Multiplexing (WOFDM)," White paper, Year 2000, version 1.0.

[9] J.A.Sills, "Maximum–Likelihood Modulation Classification for PSK/QAM," Military Communications Conference Proceedings, IEEE, Oct.-Nov. 1999, vol.1, pp.217-220.

[10] M. Schiibinger, S.R.Meier, "DSP-based signal processing for OFDM transmission," Acoustics, Speech, and Signal Processing Proceedings (ICASSP'01), IEEE, 7-11 May 2001, vol.2, pp.1249-1252.

[11] Bernard Sklar, Digital Communication Fundamentals and Applications, Second Edition, Pearson Education Asia, 2000

