IJCRT.ORG

ISSN: 2320-2882



MEASURING THE EFFECTIVENESS OF SOCIAL MEDIA MARKETING CAMPAIGNS

Dr. Salma Begum¹ & Harsh Ravi Pawale²

¹Assistant Professor & Programme Coordinator, ² Student MBA 2022-24

JAIN (Deemed-to-be-University), CMS Business School Faculty of Management Studies Bengaluru, India

Abstract: In an era dominated by digital interactions, social media marketing has emerged as a pivotal tool for brands to connect with consumers. This thesis embarks on a multifaceted exploration of the efficacy and nuances of social media marketing campaigns. The primary objective is to scrutinize the intricate relationship between the frequency of exposure to these campaigns and consumers' engagement with brand content and messaging. Through empirical analysis and theoretical frameworks, the research endeavors to unveil the underlying mechanisms driving consumer behavior in the digital sphere. Furthermore, the study delves into the realm of product categorization and industry variations, seeking to discern whether the impact of social media marketing campaigns exhibits heterogeneity across different sectors. By dissecting the differential effects across various product categories or industries, the research aims to provide nuanced insights into the dynamic landscape of consumer responses to marketing stimuli.

Index Terms - Consumer behaviour, social media, marketing campaigns

I. INTRODUCTION

The pervasive influence of social media in contemporary society has transformed the dynamics of communication, interaction, and commerce. As billions of individuals worldwide engage with various social platforms daily, businesses have recognized the immense potential of leveraging these channels to connect with their target audiences, foster brand loyalty, and drive sales. Consequently, the proliferation of social media marketing campaigns has surged, with companies allocating significant resources towards creating compelling content, engaging with followers, and amplifying their online presence.

However, amidst this fervent pursuit of digital engagement, a fundamental challenge persists: measuring the effectiveness and impact of social media marketing initiatives. Unlike traditional forms of advertising, where metrics such as reach and frequency provide relatively straightforward indicators of success, the multifaceted nature of social media poses unique measurement challenges. The dynamic nature of online conversations, the diversity of platforms and user behaviors, and the abundance of data present marketers with a complex landscape to navigate.

1.1 Research Objectives

Objective 1: To investigate the relationship between the frequency of exposure to social media marketing campaigns and consumers' engagement with brand content and messaging.

Objective 2: To investigate whether the impact of social media marketing campaigns on consumer behavior varies across different product categories or industries.

1.2 Research Methodology

For this study, a quantitative research strategy is chosen to comprehensively investigate the effectiveness of social media marketing campaigns. This approach allows for statistical confirmation of results and a deeper understanding of consumer behavior and attitudes towards social media advertising.

Data Collection Methods

Quantitative Data Collection: Survey Questionnaire: A structured survey questionnaire was be designed based on insights from prior research and qualitative studies. The questionnaire included closed-ended questions to measure various factors such as exposure to social media ads, engagement levels, brand awareness, purchase intent, and demographic information.

Sampling: Stratified random sampling technique was be employed to ensure representation from diverse demographic groups and geographic regions. Sample size calculation was be based on statistical considerations to achieve the desired level of confidence and reduce sampling bias.

Variables of the Study

Independent Variables: Exposure to Social Media Marketing Campaigns: Self-reported frequency of exposure to social media ads on platforms such as Facebook, Instagram, Twitter, etc.

Ad Format: Perception of the effectiveness and preference for different ad formats (e.g., images, videos, sponsored posts).

Personalization of Ads: Evaluation of the relevance and targeting of ads based on individual interests and demographics.

Dependent Variables: Brand Awareness: Recognition and recall of brands promoted through social media marketing campaigns.

Engagement with Social Media Ads: Self-reported actions taken in response to seeing social media ads (e.g., likes, shares, comments, clicks).

Purchase Intent: Intention or likelihood of making a purchase as a result of exposure to social media ads.

II. REVIEW OF LITERATURE

Kaplan, A. M., & Haenlein, M. (2010). Users of the world, unite! The challenges and opportunities of social media. Business Horizons. Kaplan and Haenlein's seminal work underscores the transformative potential of social media, highlighting its role as a catalyst for user collaboration and brand engagement. The authors discuss the challenges and opportunities inherent in leveraging social media platforms for marketing endeavors, laying the foundation for subsequent research in the field.

Smith, A. N., Fischer, E., & Yongjian, C. (2012). How does brand-related user-generated content differ across YouTube, Facebook, and Twitter? Journal of Interactive Marketing.

This study by Smith et al. explores the unique characteristics of brand-related user-generated content across different social media platforms. By comparing content dynamics on YouTube, Facebook, and Twitter, the authors offer insights into the varying nature of consumer engagement and brand interactions, highlighting the need for tailored marketing strategies on each platform.

Hennig-Thurau, T., Gwinner, K. P., Walsh, G., & Gremler, D. D. (2004). Electronic word-of-mouth via consumer-opinion platforms: What motivates consumers to articulate themselves on the Internet? Journal of Interactive Marketing.

Hennig-Thurau et al.'s research delves into the phenomenon of electronic word-of-mouth (eWOM) and its implications for brand advocacy on consumer-opinion platforms. By investigating the motivations driving consumers to articulate themselves online, the study sheds light on the factors influencing the dissemination of brand-related content in the digital realm.

Kumar, A., Bezawada, R., Rishika, R., Janakiraman, R., & Kannan, P. K. (2016). From social to sale: The effects of firm-generated content in social media on customer behavior. Journal of Marketing.

Kumar et al.'s research examines the impact of firm-generated content on customer behavior in social media environments. Through empirical analysis, the authors demonstrate how content characteristics, such as informativeness and entertainment value, influence consumers' purchase intentions and brand perceptions, offering valuable insights for marketers seeking to optimize their social media strategies.

Muntinga, D. G., Moorman, M., & Smit, E. G. (2011). Introducing COBRAs: Exploring motivations for brand-related social media use. International Journal of Advertising.

Muntinga et al. introduce the concept of COBRAs (Consumer Online Brand-Related Activities), elucidating the motivations driving consumers to engage with brands on social media platforms. By categorizing these motivations into functional, experiential, symbolic, and relational dimensions, the study provides a comprehensive framework for understanding consumer behavior in the context of brand-related social media interactions.

2.1 IDENTIFICATION OF RESEARCH GAPS

While existing literature provides valuable insights into measuring the effectiveness of social media marketing campaigns, several notable research gaps persist, warranting further investigation and scholarly inquiry: Relationship between Frequency of Exposure and Engagement:

While existing literature provides insights into the relationship between social media exposure and consumer engagement, there is a need for further exploration into specific metrics and mechanisms driving this relationship. Research should delve deeper into the moderating factors that influence the strength and direction of this relationship across different social media platforms and content types.

Variation in Impact across Product Categories or Industries:

Existing studies have examined the impact of social media marketing campaigns on consumer behavior, but there is limited research focusing on the differential effects across diverse product categories or industries. Investigating how factors such as product type, brand positioning, and target audience demographics interact with social media marketing efforts can provide valuable insights for marketers seeking to optimize their strategies for specific market segments.

Consumer Perceptions and Responses to Industry-Specific Campaigns:

Literature predominantly focuses on general principles and best practices for social media marketing, overlooking the nuances of industry-specific campaigns. Research should aim to elucidate how consumers perceive and respond to social media marketing efforts within distinct industries, considering factors such as industry norms, consumer preferences, and competitive dynamics.

Integration of Offline and Online Marketing Channels:

While studies have explored the effectiveness of social media marketing campaigns in isolation, there is a gap in understanding how these campaigns integrate with offline marketing channels. Investigating synergies between online and offline marketing efforts can provide a more comprehensive understanding of consumer behavior and facilitate the development of integrated marketing strategies.

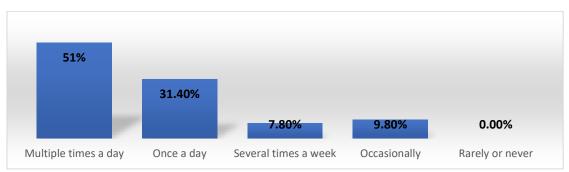
Long-Term Effects and Sustainability of Engagement:

Most research focuses on short-term outcomes of social media marketing campaigns, neglecting the longterm effects and sustainability of consumer engagement. Future studies should adopt longitudinal approaches to assess the enduring impact of social media campaigns on brand perception, loyalty, and advocacy over time, offering valuable insights for long-term strategic planning.

III.DATA ANALYSIS AND FINDINGS

3.1 response graphs

Frequency of Social Media Use



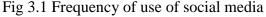
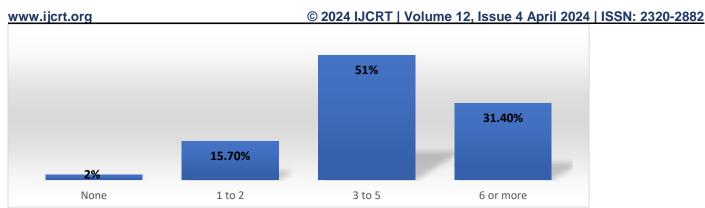


Fig 3.1 indicates how frequently respondents use social media platforms. The majority of participants use social media multiple times a day, followed by those who use it once a day. A smaller percentage use social media several times a week or occasionally, while none reported rarely or never using social media. This distribution reveals the high frequency of social media usage among the surveyed individuals, highlighting the potential reach of social media marketing campaigns targeting them.

Number of Social Media Ads Encountered Daily



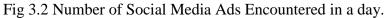


Fig 3.2 indicates A small percentage of respondents (2%) reported encountering no social media ads in a day. 15.70% approximately 15.70% of participants encountered 1 to 2 social media ads in a day, suggesting a moderate level of exposure. The majority of respondents (51%) encountered 3 to 5 social media ads in a day, indicating a relatively high frequency of exposure to ads. About 31.40% of participants reported encountering 6 or more social media ads in a day, reflecting a significant level of exposure to advertising content.

Frequency Of Engagement with Social Media Campaign

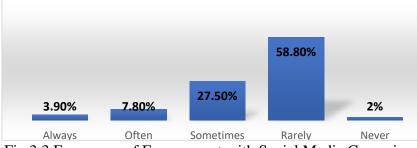


Fig 3.3 Frequency of Engagement with Social Media Campaigns

Fig 3.3 represents a small percentage of respondents (3.90%) reported always engaging with social media campaigns, indicating a high level of consistent interaction with marketing content. 7.80% of participants indicated that they often engage with social media campaigns, suggesting a frequent but not constant level of interaction. A significant portion of respondents (27.50%) reported sometimes engaging with social media campaigns, indicating occasional interaction depending on relevance or interest. 58.80% The majority of respondents (58.80%) reported rarely engaging with social media campaigns, suggesting infrequent interaction or a tendency to ignore marketing content.

Frequency of Interaction with Social Media Campaigns

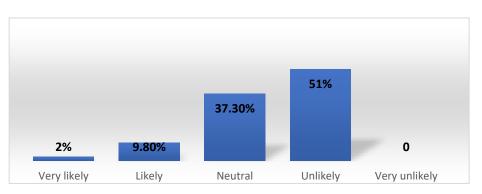


Fig 3.4 Frequency of Interaction with Social Media Ads

Fig 3.4 indicates a small percentage of respondents (2%) reported being very likely to interact with social media content, indicating a high propensity for engagement such as liking, sharing, or commenting. 9.80% of participants indicated that they are likely to interact with social media content, suggesting a moderate inclination towards engagement. A significant portion of respondents (37.30%) reported feeling neutral about interacting with social media content, indicating a lack of strong inclination either towards or against engagement. The majority of respondents (51%) indicated that they are unlikely to interact with social media content, suggesting a low propensity for engagement.

Social Media Campaigns as per Industry

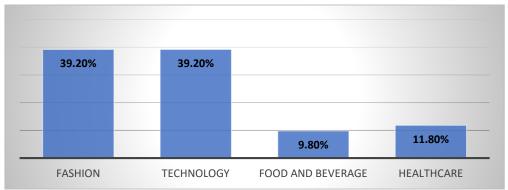




Fig 3.5 indicates a significant percentage of respondents (39.20%) reported encountering social media ads primarily related to fashion. This indicates that fashion-related advertisements are prevalent and likely appeal to a sizable portion of the surveyed individuals, reflecting the influence of social media in the fashion industry. Similar percentage of participants (39.20%) indicated that social media ads primarily revolve around technology products or services. This suggests that technology-related advertisements are also widespread on social media platforms, reflecting the ubiquity of technology in modern society and the interest of users in tech-related content. A smaller percentage of respondents (9.80%) reported encountering social media ads related to food and beverage products. While less common compared to fashion and technology ads, this category still represents a notable presence in social media advertising, catering to individuals interested in culinary experiences and dining options.

11.80% of participants indicated that social media ads primarily focus on healthcare products or services. This category addresses health-related needs and interests of users, such as fitness, wellness, and medical treatments, reflecting the growing importance of health and wellness in society.

Influential Industries on Social Media.

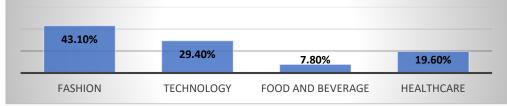


Fig 3.6 Influential Industries on Social Media

Fig 3.6 indicates a significant percentage of respondents (43.10%) indicated that they do not mind being influenced by social media campaigns related to the fashion industry. This suggests that fashion-related content on social media has a relatively high acceptance among users, with many open to being influenced by fashion brands and trends showcased in advertisements. 29.40% of participants expressed willingness to be influenced by social media campaigns related to the technology industry. This indicates that technology-related content on social media also holds sway over a considerable portion of users, reflecting their interest in staying informed about the latest technological innovations and products. A smaller percentage of respondents (7.80%) stated that they do not mind being influenced by social media campaigns related to the food and beverage industry. While this category garnered a lower percentage compared to fashion and technology, it still indicates a level of openness to being influenced by food and beverage brands, particularly for individuals interested in culinary experiences and dining options. 19.60% of participants expressed willingness to be influenced by social media campaigns related to the healthcare industry. This suggests that healthcare-related content on social media also holds some influence over users, reflecting their interest in health and wellness products, services, and information.

Reasons for Decreased Social Media Ad Engagement

Reasons for decreased engagement with social media ads

	42.20%			
30.00%		5.20%	2%	20.60%
LOW-QUALITY CONTENT	LACK OF RELEVANCE	TRUST ISSUES	BANNER BLINDNESS	OVERSATURATIC

Fig: 3.7 Reasons for Decreased Engagement with Social Media Ads

Fig 3.7 indicates reasons for Decreased Engagement with Social Media Ads.

Low-quality content: 30.00% of respondents identified low-quality content as a reason for decreased engagement with social media ads. This suggests that users may be less likely to engage with ads that feature unappealing visuals or poorly crafted messaging.

Lack of relevance: 42.20% of respondents indicated that a lack of relevance was a significant factor in decreased engagement. This implies that ads that are not tailored to users' interests or needs may fail to capture their attention or generate engagement.

Trust issues: 5.20% of respondents mentioned trust issues as a reason for decreased engagement. This suggests that concerns about privacy or the credibility of advertisers may impact users' willingness to engage with ads. Banner blindness: 2.00% of respondents cited banner blindness as a factor. This refers to the tendency of users to ignore or overlook ads, particularly if they are placed in areas where users expect them or if they have become accustomed to ignoring them.

Oversaturation: 20.60% of respondents identified oversaturation as a reason for decreased engagement. This indicates that users may be less likely to engage with ads if they feel overwhelmed by the number of ads they encounter on social media platforms.

3.2 Correlation Hypothesis Test

Column1	Number of Social media ads	Frequency of Engagement
	encountered in a day	with campaigns
Number of Social media ads	1	-0.872
encountered in a day		
Frequency of Engagement	-0.872	1
with campaigns		

Interpretation

• The correlation table shows a correlation coefficient of -0.872 between frequency and engagement to social media ads. This value indicates a strong negative correlation between these two variables.

• A negative correlation coefficient (-0.872) suggests that there is a tendency for respondents' not engaging with social media and the high frequency of social media ads.

The strength of this relationship is relatively strong.

• To test the hypotheses, compare the calculated correlation coefficient (-0.872) with a critical value at a chosen significance level (e.g., 0.05). If the absolute value of the correlation coefficient is greater than the critical value, then we reject the null hypothesis in Favor of the alternative hypothesis.

• Based on the correlation coefficient of -0.872 and the tested hypotheses, it would be interpreted that there is a statistically significant and strong negative association between the number of social media ads encountered in a day and the frequency of engagement.

• Therefore, Null Hypothesis (H0) is rejected and Alternative Hypothesis (H1) is accepted that is frequency of social Media Ads and their engagement is interdependent and the relation is strong. (-0.872 < 0.05)

IV. RECOMMENDATIONS

Audience Segmentation and Targeting

Utilize demographic and behavioral segmentation to tailor social media campaigns according to audience characteristics such as age, education level, and frequency of social media usage. By targeting specific segments with personalized content and messaging, marketers can improve engagement and campaign performance.

Industry-Specific Strategy Development

Develop industry-specific social media marketing strategies that align with the unique preferences and interests of target audiences. Allocate resources and creative efforts based on the dominant platforms and content formats within each industry to maximize reach and resonance among consumers.

Engagement Optimization Tactics

Implement engagement optimization tactics to increase interaction and participation levels with brand content. Encourage active engagement through interactive features, contests, and user-generated content campaigns to foster deeper connections and brand advocacy among consumers.

Emotional Branding and Storytelling

Harness the power of emotional branding and storytelling to evoke positive emotions and forge emotional connections with consumers. Develop narrative-driven content that taps into universal human emotions, leveraging storytelling techniques to create compelling brand narratives that resonate with audience emotions and experiences.

V. CONCLUSIONS

In conclusion, the research journey embarked upon to measure the effectiveness of social media marketing campaigns across various industries has yielded insightful findings and implications for marketers and academics alike.

The analysis for first objective revealed a significant negative correlation between the frequency of exposure to social media ads and consumers' engagement with brand content and messaging. This suggests that as the frequency of exposure increases, consumer engagement tends to decrease. Further exploration uncovered nuanced patterns across different industries, with certain sectors exhibiting higher levels of engagement levels of engagement levels compared to technology or healthcare. These findings underscore the importance of strategic ad placement and content relevance in driving meaningful engagement on social media platforms.

The research for second objective unveiled notable variations in the effectiveness of social media marketing campaigns across different industries. Fashion and technology emerged as the most responsive sectors, with consumers demonstrating higher levels of brand awareness and purchase intent in response to social media ads in these industries. Conversely, healthcare and food and beverage industries exhibited lower levels of consumer engagement, highlighting the need for tailored marketing strategies to resonate with diverse audience segments.

Overall, the study underscores the intricate interplay between industry-specific characteristics, consumer behavior, and social media advertising effectiveness. The findings offer valuable insights for marketers seeking to optimize their digital strategies and allocate resources effectively across various product categories. By understanding the nuanced preferences and behaviors of their target audience, marketers can craft more compelling content, enhance brand engagement, and drive tangible business outcomes in an increasingly competitive digital landscape.

Additionally, the research highlights the importance of ethical considerations in social media marketing, particularly concerning data privacy, transparency, and consumer trust. As digital platforms continue to evolve and regulatory frameworks evolve, marketers must prioritize ethical practices to maintain consumer trust and uphold brand integrity.

- [1] De Vries, L., Gensler, S., & Leeflang, P. S. (2012). Popularity of brand posts on brand fan pages: An investigation of the effects of social media marketing. Journal of Interactive Marketing.
- [2] Hennig-Thurau, T., Gwinner, K. P., Walsh, G., & Gremler, D. D. (2004). Electronic word-of-mouth via consumer-opinion platforms: What motivates consumers to articulate themselves on the Internet? Journal of Interactive Marketing.
- [3] Kaplan, A. M., & Haenlein, M. (2010). Users of the world, unite! The challenges and opportunities of Social Media. Business Horizons.
- [4] Kumar, A., Bezawada, R., Rishika, R., Janakiraman, R., & Kannan, P. K. (2016). From social to sale: The effects of firm-generated content in social media on customer behavior. Journal of Marketing.
- [5] Li, C., & Bernoff, J. (2008). Groundswell: Winning in a world transformed by social technologies. Harvard Business Press.
- [6] Mangold, W. G., & Faulds, D. J. (2009). Social media: The new hybrid element of the promotion mix. Business Horizons.
- [7] Muntinga, D. G., Moorman, M., & Smit, E. G. (2011). Introducing COBRAs: Exploring motivations for brand-related social media use. International Journal of Advertising.
- [8] Ryan, D., & Jones, C. (2009). Understanding digital marketing: Marketing strategies for engaging the digital generation. Kogan Page Publishers.
- [9] Smith, A. N., Fischer, E., & Yongjian, C. (2012). How does brand-related user-generated content differ across YouTube, Facebook, and Twitter? Journal of Interactive Marketing.
- [10] Van Doorn, J., Lemon, K. N., Mittal, V., Nass, S., Pick, D., Pirner, P., & Verhoef, P. C. (2010). Customer engagement behavior: Theoretical foundations and research directions. Journal of Service Research.