ISSN: 2320-2882

IJCRT.ORG



INTERNATIONAL JOURNAL OF CREATIVE RESEARCH THOUGHTS (IJCRT)

An International Open Access, Peer-reviewed, Refereed Journal

Deep Learning Techniques Using Garbage Classification

¹ Sayalee <mark>Suresh Alladwa</mark>r, ² Mr.Hirendra Hajare

¹ M.Tech. Scholar, ² Assistant Professor Computer Science & Engineering, Ballarpur Institute of Technology,India

Abstract - All nations already spend a lot of time recycling. The most crucial task to enable cost-effective recycling is trash sorting, which is one of the tasks desired for recycling. In this essay, we make an effort to identify each individual piece of trash in the images and categories. it according to its suitability for recycling. We get knowledge of various techniques and provide a thorough assessment. Aid vector machines (SVM) with HOG features, basic convolutional neural networks (CNN), and CNN with residual blocks are the models we employed. We draw the conclusion from the comparison results that easy CNN networks, with or without residual blocks, perform well. The target database's issue with garbage categorization can now be successfully resolved thanks to deep learning techniques.

Keywords: convolutional neural networks, trash classification

1.INTRODUCTION

Currently, the world generates 2.01 billion lots of municipal solid waste annually, which is huge damage to the ecological environment. Waste manufacturing will extend by way of 70% if cutting-edge conditions persist [1]. Recycling is becoming an essential section of a sustainable society. However, the whole process of recycling needs a big hidden cost, which is caused through selection, classification, and processing of the recycled materials. Even though shoppers are inclined to do their own garbage sorting nowadays in many countries, they may be burdened about how to decide the correct category of the rubbish when disposing of a massive variety of materials. Finding an computerized way to do the recycling is now of magnificent value to an industrial and information-based society, which has not solely environmental results but also recommended financial effects.

The industry of artificial Genius has welcomed its third wave with enough database. Deep getting to know began to exhibit its excessive effectivity and low complexity in the area of pc vision. Many new thoughts were proposed to attain accuracy in picture classification and object detection. Among quite a number deep models, convolutional neural networks(CNNs) [2, 3] specially have led to a series of breakthroughs for photo classification. CNNs capture aspects of photographs with "strong and primarily right assumptions about the nature of images" [2]. Owing to the fewer connections of CNNs in contrast to absolutely linked neural networks, CNNs are simpler to be educated with fewer parameters. Therefore, in this paper, we would like to check out specific models based on convolutional neural networks to do garbage classification. Overall, this learn about is to discover a single object in an image and to classify it into one of the recycling categories, such as mental, paper, and plastic.




Fig. 1. Sample images of the garbage classification dataset.

The rest of this paper is equipped as follows. Sec. II describes the garbage photograph dataset. Details of studied models are described in Sec. III. Sec. IV presents comprehensive evaluation research and discussion, followed by using conclusion of this work in Sec. V.

2. DATASET

For garbage classification, we utilize the photos of the dataset committed to the rubbish classification venture on Kaggle. This dataset consists of totally 2527 pics in which a single object of garbage is existing on a clean background. Lighting and pose configurations for objects in distinctive photographs is different. All these pics have the dimension of 384×512 pixels and belong to one of the six recycling categories: cardboard, glass, metal, paper, plastic, and trash.

To educate deep neural networks, we want a large quantity of coaching images. With flipping and rotation, we augment the dataset to 10108 images, which was once randomly cut up into instruct sets of 9,095 snap shots and check units of 1,013 images. Some sample pictures in this dataset are shown in Fig. 1

3.METHODOLOGY

3.1 HOG + Support Vector Machine

Since all the objects were positioned on a clean background, we first of all attempt to capture gradient elements of photographs and then construct a classifier based totally on aid vector computing device (SVM) to do classification.

The gradient features we rent are histogram of oriented gradients (HOG) [4]. The distribution of gradients of exceptional instructions can one way or the other describe appearance and shape of objects within an image. The HOG descriptor is invariant to geometric and photometric transformations. The photo is divided into small rectangular areas and the HOG facets are compiled in every region. The oriented gradients of each mobile are counted in 9 histogram channels. After the block normalization using L2-Norm with constrained most values, the characteristic vectors of mobile histograms are concatenated to a feature vector of the image.

The extracted feature vectors are fed to an SVM, which is a canonical classification technique earlier than the era of deep learning. An SVM classifier is constructed by means of discovering a set of hyperplanes between one-of-a-kind classes in a high-dimensional space. The gaining knowledge of algorithm tries to locate the hyperplane that has the greatest whole distance to the nearest coaching records point of any class, which ability the lowest error of the classifier at the identical time.

3.2 Simple CNN Architecture

To check out performance of a basic CNN, we construct a simple CNN structure to get familiar inspection, which may additionally assist to comprehend the overall performance difference between models. This architecture uses 2D convolutional (conv. in short) layers to seize facets of images. Since filters of size 3×3 permit extra applications of nonlinear activation features and decrease the number of parameters than large

filters [5], the built simple CNN model uses $3 \times$ three filters for all the conv. layers. Between 2D conv. layers we add the max pooling layers to limit dimensions of the enter and the number of parameters to be learned. This should keep important aspects after conv. layers whilst stopping overfitting. After the conv. blocks there is a flatten layer, which flattens the function matrix into a column vector. This approves the mannequin to use two utterly linked layers at the give up to do the classification.

In this architecture, we use two activation functions. In all the conv. layers and after the flatten layer we use the Rectified Linear Unit feature (ReLU) described as y = max(0, x) to introduce nonlinearity into the model, which ought to avoid the trouble of gradient vanishing at some stage in backpropagation and has a lower calculation complexity. In the final dense layer, we use the softmax characteristic as activation, which fits the crossentropy loss feature well. Fig. two illustrates shape of the easy CNN.

3.3. ResNet50

In empirical experiments [6], researchers found that very deep convolutional neural networks are challenging to train. The accuracy can also become overly saturated and all at once degrade. Therefore, the residual community was once proposed to curb this problem.

In the ResNet proposed in [6], the residual block tries to analyze the residual section of the proper output. It makes use of the shortcut connection of identity mapping to add formerly parts of the network into the output. Such shortcuts won't add more

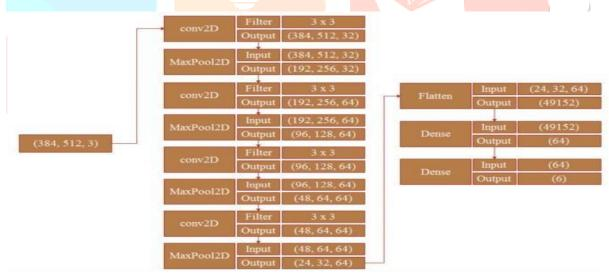


Fig. 2. Structure of simple CNN.

parameters or greater complexity. But the residual section is much less difficult to be trained than authentic functions in empirical experiments. In a variant of the ResNet, called ResNet50, researchers use the bottleneck structure in the residual block. In each residual block, there are two conv. layers with a filter of size 1×1 before and after the ordinary three $\times 3$ conv. layer. These 1×1 conv. layers limit and then amplify dimensions, which "leave the three $\times 3$ layer a bottleneck with smaller input/output dimensions" [6] and keep the same dimensions of the identification section and the residual part.

In the mannequin of ResNet50, we first off use a conv. layer and a pooling layer to get the rough facets of images. After the ordinary conv. block, the model makes use of definitely sixteen residual blocks with an growing dimension of features. The ultimate residual block is linked with an common pooling layer to downsample the characteristic matrix, a flatten layer to convert the characteristic matrix into a vector, a dropout layer and a absolutely linked layer to classify the aspects of an image into one category. The dropout layer, viewed to be a way of regularization, can now not solely add noise to the hidden gadgets of a model, but can also average the overfitting blunders and reduce the coadaptions between neurons.

The residual blocks also use ReLU as activation function to make the most of its advantages. The same as the easy CNN architecture, ResNet50 additionally uses softmax as the activation feature in the closing layer. Fig. 3 illustrates structure of the ResNet50 model.

3.4 Plain Network of ResNet50

To make a evaluation between fashions with and except residual blocks, we additionally build a undeniable community of ResNet50 barring the identity shortcuts. This undeniable community nonetheless carries the bottleneck block, which acts on the changing of dimensions and discount of parameters. Without the identification mapping, this mannequin is constructed primarily based on the original

Irjet Template pattern paragraph .Define abbreviations and acronyms the first time they are used in the text, even after they have been described in the abstract. Abbreviations such as IEEE, SI, MKS, CGS, sc, dc, and rms do now not have to be defined. Do not use abbreviations in the title or heads except they are unavoidable.function rather of the residual function. The measurement of the filter, dimensions of function matrix and choice of activation features of simple network are the identical with ResNet50

3.5 HOG+CNN

We are also thinking the performance if we mix typical home made facets with CNN elements Therefore, we build a new community to collectively reflect onconsideration on two types of features. This network has two parts at the first stage: the convolutional section and HOG part. The convolutional section includes four conv. layers with max pooling layers (similar to shape of the simple CNN model). The HOG part firstly resizes the photo into 200×200 pixels.

It then extracts HOG elements of the photo with L2Normalization. Concatenation of flattened CNN elements and HOG aspects is fed to three We are also thinking the performance if we mix typical home made facets with CNN elements Therefore, we build a new community to collectively reflect onconsideration on two types of features. This network has two parts at the first stage: the convolutional section and HOG part. The convolutional section includes four conv. layers with max pooling layers (similar to shape of the simple CNN model). The HOG part firstly resizes the photo into 200 × 200 pixels. It then extracts HOG elements of the photo with L2Normalization. Concatenation of flattened CNN elements and HOG aspects is fed to three

F. Loss Function and Optimizer

For all the 4 CNN models noted above, we use the move entropy as the loss function. The cross-entropy loss feature measures the subtle variations between classification results. Based on the loss function, we can discover the finest parameter settings by way of the gradient descent algorithm.

For the aforementioned CNNs, we use each the Adam optimizer and the Adadelta optimizer to see the differences. The Adam optimizer is considered as a aggregate of RMSprop and momentum. It computes man or woman adaptive getting to know prices for extraordinary parameters from estimates of first and second moments of the gradients. This has the impact of making the algorithm more efficaciously attain convergence given a lot of data. The Adadelta optimizer is a everyday scenario of RMSprop. It restricts the window of amassed past gradients to some fixed size as an alternative of summing up all past squared gradients (like Adagrad), which avoids early quit of studying induced with the aid of gradient vanishing.

4.EVALUATION

4.1 Experimental Settings

To construct the SVM classifier, the radial basis kernel is used for characteristic projection, and the libSVM library [7] is used for implementation.

The experiment with the ResNet50 model employs the pretrained weights of the model that was trained on ImageNet dataset. For the simple CNN and HOG+CNN models, the weights have been randomly initialized. For ResNet50, undeniable community of ResNet50, and the HOG+CNN fashions the ratio of dropout layer is all set at 0.5.

To get a greater correct description of the models, the dataset is break up randomly for three times. All the models are skilled with the shuffled dataset of 9,095 teach images and 1,013 test/validation pictures for 40 epochs. The effects showed under are the average of all the experiments. Due to our hardware limitation, the easy CNN structure is educated with a batch size of 32, and ResNet50, plain network, and HOG+CNN fashions are with 16

4.2 Experimental Results

Support Vector Machine: The SVM-based approach achieves test accuracy round 47.25% the use of the same training and take a look at sets with different models. The HOG features may additionally now not

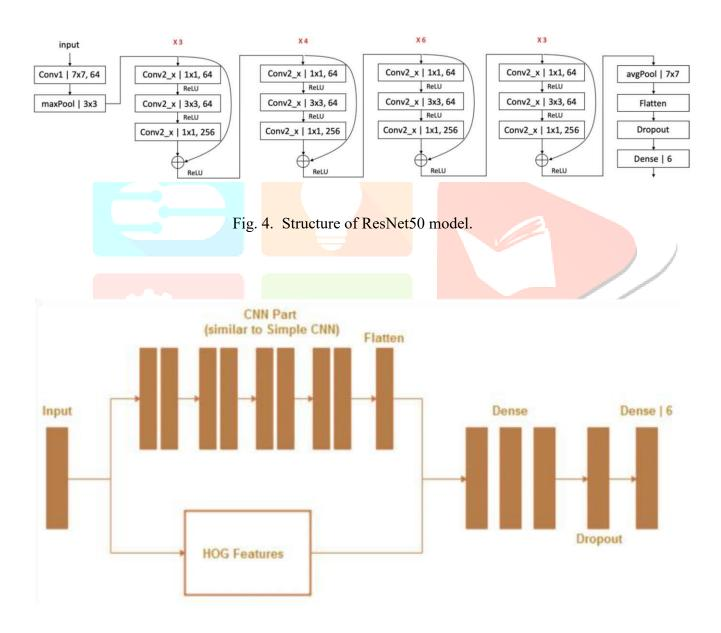
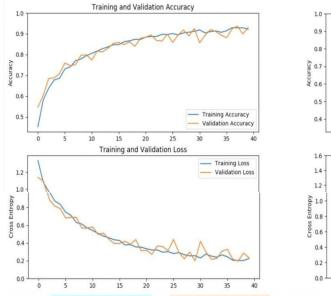


Fig. 5. Structure of hybrid model.

Training and Validation Accuracy



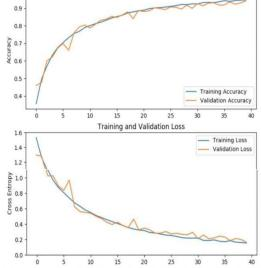


Fig : 6 Left column: training by the Adam optimizer Right column: training by the ad delta optimizer

Fig. 6 indicates the evolutions of training/test accuracies and training/test losses as the number of epochs increases. The easy mannequin achieves a education accuracy over 94% and check accuracy over 93% the use of a 90/10

training/testing information split with the Adadelta optimizer. Using the optimizers of Adam or Adadelta has no apparent effects on the performance, which only reasons a difference round 2.5% in the accuracy. But both the accuracy and loss curves fluctuate greater in the latter part of training with Adam than with Adadelta. In addition, the training accuracy and loss converged faster at the commencing with Adadelta.

The confusion matrix in Fig. 7 indicates that the easy CNN architecture is successful with nearly all classes barring plastic. There is a large likelihood that the mannequin may additionally mistake plastic rubbish with glass and paper, or mistake metallic garbage with glass.

2. ResNet50: Table II indicates classification overall performance of the ResNet50 model. The ResNet50 mannequin achieves adescribe the features very precisely. Only average classification overall performance can be obtained, given that solely six categories are to be classified. Therefore, this technique can be taken as a baseline for similarly comparison.

3. Simple CNN Architecture: Table I suggests classification overall performance of the easy CNN architecture. Results obtained primarily based on two optimizers are compared.

As can be seen, the usage of the Adadelta optimizer yields barely better coaching and test accuracies

V. CONCLUSION

From the effects of this study we can see, the problem of garbage picture classification can be solved with deep learning strategies at a pretty high accuracy. The combination of precise features with CNNs or even different transferring fashions may be an efficient method to do the classification. However, it is unrealistic to

get a image of an object on the clean background each time when people classify the garbage. Due to the giant variety of garbage classes in actual life, the model nevertheless wants a larger and greater precisely categorized statistics supply taken in greater intricate situations.

VI.REFERENCES

- 1. S. Kaza, L. Yao, P. Bhada-Tata, and F. Van Woerden, What a Waste 2.0: A Global Snapshot of Solid Waste Management to 2050. The World Bank, 2018.
- 2. A. Krizhevsky, I. Sutskever, and G. E. Hinton, "ImageNet classification with deep convolutional neural networks," in Proceedings of the 25th International Conference on Neural Information Processing Systems Volume 1, Lake Tahoe, Nevada, pp. 1097–1105, Dec.
- 3. 2012, [Online]. Available:
- 4. https://dl.acm.org/doi/10.5555/2999134.2999257 [Accessed: Sep. 23, 2019].
- Y. LeCun, K. Kavukcuoglu, and C. Farabet, "Convolutional networks and applications in vision," in Proceedings of 2010 IEEE International Symposium on Circuits and Systems, Paris, France, pp. 253– 256, May 2010. doi: 10.1109/ISCAS.2010.5537907.
- N. Dalal and B. Triggs, "Histograms of Oriented Gradients for Human Detection," in 2005 IEEE Computer Society Conference on Computer Vision and Pattern Recognition (CVPR'05), San Diego, CA, USA, vol. 1, pp. 886–893, 2005. doi: 10.1109/ CVPR.2005. 177.
- 7. K. Simonyan and A. Zisserman, "Very Deep Convolutional Networks for Large-Scale Image
- 8. Recognition," in arXiv:1409.1556 [cs], San Diego, CA, USA, pp. 1–14, May 2015, [Online]. Available: http://arxiv.org/abs/1409.1556 [Accessed: Sep. 27, 2019].
- 9. K. He, X. Zhang, S. Ren, and J. Sun, "Deep Residual Learning for Image Recognition," in 2016 IEEE
- 10. Conference on Computer Vision and Pattern
- 11. Recognition (CVPR), Las Vegas, NV, USA, pp. 770–778, Jun. 2016. doi: 10.1109/CVPR.2016.90.
- C.-C. Chang and C.-J. Lin, "LIBSVM: A library for support vector machines," ACM Trans. Intell. Syst. Technol., vol. 2, no. 3, pp. 1–27, Apr. 2011. doi: 10.1145/1961189.1961199.
- 13. M. Yang and G. Thung, "Classification of Trash for Recyclability Status," Stanford University, CS229,
- 14. 2016. [Online]. Available:
- 15. http://cs229.stanford.edu/proj2016/report/ThungYang-Classification Of Trash For RecyclabilityS tatusreport.pdf [Accessed: Sep. 23, 2019].
- C. Bircanoglu, M. Atay, F. Beser, O. Genc, and M. A. Kizrak, "RecycleNet: Intelligent Waste Sorting Using Deep Neural Networks," in 2018 Innovations in Intelligent Systems and Applications (INISTA),
- 17. Thessaloniki, pp. 1–7, Jul. 2018. doi: 10.1109/INISTA.2018.8466276.
- 18. H.Khan, "Transfer learning using mobile net," 2019. https: //www.kaggle.com/hamzakhan/transferlearning-usingmobilenet [Accessed Sep. 23, 2019].
- 19. P. Gupta, "Using CNN [Test Accuracy- 84%]," 2019. https://kaggle.com/pranavmicro7/using-cnn-testaccuracy-84 [accessed Sep. 23, 2019].
- 20. N. S. Keskar and R. Socher, "Improving Generalization Performance by Switching from Adam to SGD," ArXiv171207628 Cs Math, Dec. 2017, [Online]. Available: http://arxiv.org/abs/1712.07628
- 21. [Accessed: Jun. 15, 2020].
- 22. Bogdan Alexe, Thomas Deselaers, and Vittorio Ferrari, "What is an object?",
- 23. Proceedings of the IEEE Conference on Computer Vision and Pattern Recognition, 2010.
- Bogdan Alexe, Thomas Deselaers, and Vittorio Ferrari. "Measuring the objectness of image windows", IEEE Transactions on Pattern Analysis and Machine Intelligence, 34(11), 2189-2202, 2012.
- 25. Sean Bell, Paul Upchurch, Noah Snavely, and Kavita Bala, "Material recognition in the wild with the materials in context database." Proceedings of the IEEE Conference on Computer Vision and Pattern Recognition,3479-3487, 2015".

- 26. Design of a Convolutional Neural Network Based Smart Waste Disposal System.
- 27. Thung, Gary and M. Yang. "Classification of Trash for Recyclability Status." (2016).
- 28. Gary Thung and Mindy Yang, "Classification of Trash for Recyclability Status," CS 229, Stanford University, 2016. Available:
- C. Liu, L. Sharan, E. H. Adelson, and R. Rosenholtz, "Exploring features in a bayesian framework for material recognition," in Computer Vision and Pattern Recognition (CVPR), 2010 IEEE Conference on. IEEE, 2010, pp. 239–246.
- George E Sakr, Maria Mokbel, Ahmad Darwich, Mia Nasr Khneisser and Ali Hadi, "Comparing Deep Learning And Support Vector Machines for Autonomous Multidisciplinary Conference.
- 31. S. Kaza, L. Yao, P. Bhada-Tata, and F. Van Woerden, What a Waste 2.0: A Global Snapshot of Solid Waste Management to 2050. The World Bank, 2018.
- 32. "Convolutional networks and applications in vision," in Proceedings of 2010 IEEE International Symposium on Circuits and Systems, Paris, France, pp. 253–256, May 2010. doi: 10.1109/ISCAS.2010.5537907.

