ISSN: 2320-2882

IJCRT.ORG



INTERNATIONAL JOURNAL OF CREATIVE RESEARCH THOUGHTS (IJCRT)

An International Open Access, Peer-reviewed, Refereed Journal

THYROID EFFECT ON BODY WEIGHT; NUTRITION AND DIETETICS

MADHU BHARTI, Senior . Dietician Teerthanker Mahaveer Hospital & Research Centre Moradabad

Dr. RUCHI KANT, Associate Professor Department of Medical Laboratory Techniques, College of Paramedical Sciences,

Teerthanker Mahaveer University, Moradabad, Uttar Pradesh, India

Abstract: The thyroid is a medical disorder usually encountered by primary care physicians. Untreated thyroid disease can contribute to hypertension, dyslipidaemia, infertility, cognitive impairment, and neuromuscular dysfunction. This study is an attempt to assess the nutritional status of thyroid patients. Through random sampling, the study's major objectives are to examine thyroid patients' nutritional conditions and provide nutritional information to help them overcome thyroid disease and obesity through a good nutrient increase. A good metabolic rate can aid in the burning of calories. The study's major objectives are to examine hypothyroid patients' obesity, which is caused by faulty food habits. So, we can say that diet is also responsible for weight gain in hypothyroidism. nutritional conditions and analysis of the nutritional knowledge to help them overcome hypothyroid disease.

Method and Material: A questionnaire-based interview schedule is created to learn more about each subject's demographic profile. The study will last for three to four months. The respondent is made up of 45 hypothyroid patients who were chosen from various parts of Moradabad city. We obtain general information on people between the ages of 25 and 45. The method is based on a 24-hour recall, anthropometric measurements, BMI calculations, and statistical analysis. **RESULT**: The three-day, 24-hour recall method is used for dietary assessment. According to WHO criteria, 46% were obese, with a mean and standard deviation of a body mass index of 29.614.00. The mean nutrient intake is found to be deficient in energy and protein. Fat, carbohydrates, and were found to be higher than the recommendations. The outcomes were varied. For examination, 45 subject acquisitions were made. However, only 30 subjects responded correctly. **CONCLUSION:** It is clearly concluded that the study's motivation is to check out the restoration aptitudes of thyroid disorder and obesity, which can be some distance more useful for the people with these conditions

inside the community than controlling the hypothyroid. In this study, we analyse the obesity in hypothyroidism. Couse due to faulty food habits and extra calories intake provide the knowledge of food which can be damage-loose for thyroid patients. This causes an obstruction with the secretion of TSH hormones, and it has been concluded that almost all respondents no longer have the right know-how about thyroids and that, in complying with the right nutritional knowledge points, they achieve correct recovery from hypothyroidism.

Keywords: obesity, hypothyroid, nutrition. weight, diet

Section:1- Introduction: The thyroid gland is situated in the neck and produces specific hormones. The gland in the shape of a butterfly is the thyroid gland. The thyroid gland releases thyroid hormones into your blood after getting thyroid-stimulating hormone (TSH) from the pituitary gland. (Michellel 20210) The two main hormones it produces are triiodothyronine (T3) and thyroxine (T4). These hormones enter the bloodstream and have various uses throughout the body. T3 is the active form of thyroid hormone, and the body develops it in its unique state. Body enzymes can also convert T4 into active T3. It will send this signal when the level of thyroid hormone is low in your body. However, when your thyroid gland doesn't release the hormone, even after stimulation, it is a condition identified as primary hypothyroidism. In most cases, hypothyroidism occurs due to Hashimoto's The thyroid gland is located in the neck, and it produces specific hormones. In fact, about 12% of people will experience abnormal thyroid function at some point during their lives. Women are eight times more likely to develop a thyroid disorder than men. Also, thyroid problems increase with age and may affect adults differently than children. A healthy thyroid will produce the right quantity of hormones to keep the body's metabolism running smoothly. Thyroid hormones control the speed of a variety of body functions. (David T. Derrer, MD 2013)

1.1-Symptoms of hypothyroidism. Indicators of hypothyroidism tend to grow slowly, frequently finished some years. At first, they may just feel exhausted and lethargic. Advanced, they may grow other signs of a reduced metabolism, including:

- Heaviness gain, even though you are not eating more food
- Increased compassion to cold
- Irregularity
- Muscle weakness
- Joint or muscle pain
- Dejection
- Weakness (feeling very tired)
- Whitish dry skin
- A puffy face
- A rough voice

• Unnecessary menstrual bleeding

In calculation to these indications, individuals with hypothyroidism may have high blood levels of LDL lipid. This is the so-called "depraved" cholesterol, which can raise the risk of heart disease.

1.2-Complications of Hypothyroidism

Untreated, hypothyroidism may reason:

- * Heart problems
- * Childlessness
- * Joint pain
- * Obesity
- . (David T. Derrer, MD, 2013)

Section-2: Thyroid effect on body weight: (American Thyroid Association Thyroid and Weight 2019) For many thyroid persons weight control is one of their biggest frustrations. So why and how do thyroid disorders affect a person's weight?

2.1: Relationship between thyroid and weight- It has been appreciated for a very long time that there is a complex relationship between thyroid disease, body weight, and metabolism. Thyroid hormone metabolism is determined by measuring the amount of oxygen used by the body over a specific amount of time. If the measurement is made at rest, it is known as the basal metabolic rate (BMR). In fact, measurement of the BMR was one of the earliest tests used to assess a patient's thyroid status. A person whose thyroid glands were not working was found to have low BMRs, and those with overactive thyroid glands had high BMRs. If the thyroid is hypoactive, it is not constructing sufficient hormones, and metabolism will be slower than normal. This disorder is called hypothyroidism. That means the body would not burn calories as rapidly as it must. Gradually, over time, hypoactive thyroid will lead to weight gain anywhere from 10 to 30 pounds or more. The majority of the extra weight is due to water and salt. Because an underactive thyroid can be difficult to detect, you should consult a doctor if they are gaining weight for no apparent reason. Other indications of hypothyroidism are feeling lethargic, enlarged sensitivity to cold, muscle weakness, dry skin, and indiscretion. Therefore, if anyone has been treated for an underactive thyroid, her weight should return to normal, meaning that will not be able to blame the thyroid for any additional pounds. Is it too many donuts or mocha coffee frappes, as long as they are a rapid metabolizer, they will burn more calories; if they are a slow metabolizer, they will gain weight.

Section 3: Object of Study-Analysis Diet is responsible in thyroid disease and obesity

(Soyona Rafatijh MD 2020) People should follow an assorted, well-planned diet that is not high in fat or sodium. In addition, those with autoimmune Hashimoto's disease may benefit from following a gluten-free diet. Study recommends a link There is a consistent ingredient between celiac disease and autoimmune thyroid disease, and both have inflammatory mechanisms. Avoiding gluten may help those without celiac autoimmune diseases, but it is important to speak to a specialist first before cutting out foods that contain gluten. (Kim Chin 2021) Other foods and nutrients may be dangerous, especially if consumed in large amounts. These foods Avoid soy, as it can interrupt thyroxine absorption. Iodine also originates in kelp and other seaweeds and supplements, including some multivitamins and iron supplements, as they can affect thyroxine absorption. Cruciferous vegetables, such as cauliflower, kale, and cabbage, may contribute to goitre, but only in very large amounts. Consuming additional iodine can interfere with the balance involved in treatment. If hyperthyroidism develops, iodine can be hazardous, so we can say that an incorrect diet can create overweight and hormonal disbalance due to hypothyroidism. A weight maintenance diet operation that uses food quantities and relations to produce an organised consumption pattern, is intentional, as are many of the behaviours used in adjustment schemes used for weight control. These behaviours include gorging and exclusion. Therapy focuses on psychological problems. Group healing and self-help make a person feel less alone with a problem. Some bulimics are clinically unhappy, so strategies for stopping consumption syndrome are unknown. confidently educational programmes to teach children and young people harmless and convinced ways to maintain a healthy weight will reduce the frequency of eating disorders. Arkinson, RLHubhand, VS "Report on the NIH Workshop on Pharmacologic Treatment of Obesity, "Am J Clin JCR Nutr, 60:155-561994,

3.1-Dietary Management: The objectives of dietary modification are

- To bring back body weight to normal. ٠
- To bring back body tissues and nutrient stores and restore health, and
- To maintain a desirable body weight and good nutritional status.

Section-4: Material and method: The main aims of the study are to assess the nutritional status of a hypothyroidism-obese person and impart the nutritional knowledge necessary to overcome the obesity associated with hypothyroidism. This chapter presents the research design, target population, sampling procedure, research instrument, and method of data analysis that were used to overcome the research objections.

JCR

4.1: Testing of Procedures-

Evaluation of an overweight respondent by anthropometric measurements (weight, height, and body mass index, or BMI), (Kumud Khanna.1997) An appropriate body weight is most conducive to upright well-being. Aberrations of the body weight outside of the normal range are not only damaging to health per se but also contribute to many other illnesses. While the problematic of extra body weight is challenging more and more individuals in the wealthy societies, malnutrition, mostly associated with undernutrition, is extensive in the less advantaged units of the civilization. Overweightness is the most mutually nourishing illness of the wealthy nations of the west as well as the high socio-economic groups of our nation. It is a state of extra build-up of fat in the body. In clinical terms, obesity is a condition of excess body weight, i.e., when a person is 20% or more above the ideal body weight.

4.2: Nutrition education evaluation using the 24-hour recall method 24-hour recall method. It is done by using the three-day recall method. Information is gathered through survey techniques. This is probably the most widely used method of dietary assessment. It is quick and simple to perform, places a minimal burden on the subject and is applicable to most target groups regardless of their background. This technique aims to quantify dietary intake over the preview period of 24 hours. Information obtained by this method does not unnecessarily represent an unusual intake or of an individual. In this recall method oral questionnaire diet survey, a set of standardised cups suited to the local conditions is used

4.3-Work plan-

- 1- Selection of an adult female hypothyroid respondent.
- 2-Evaluation of overweight by anthropometric measurement.
- **3-Evaluation of eating habits.**
- 4-Evaluation of nutritional knowledge.
- 5- Result and discussion with table and graphs Statistical Analysis.

4.3.1 -Selection of samples-

The total number of samples for the study is 45; female subjects were selected purposefully in the age group ranging from 25 to 45 years, and all were suffering from hypothyroidism and were obese (female). The selected respondent is an obese female person. Only 30 females correctly responded in this study. framed to find out information regarding the demographic profile of all subjects.

- (Name, age, diet, habits, family, history,
- Life style (sedentary, heavy, moderate, worker.)
- **Medical history-** they have increase **T3**, **T4**, and high **BMI** above 25 and all respondent suffering from hypothyroidism but only 30 samples responded properly.

4.3.2-Evaluation of overweight by anthropometric measurement (Testing of Procedures)

Evaluation of an overweight respondent by anthropometric measurements (weight, height, and body mass index, or BMI), (Kumud Khanna.1997) An appropriate body weight is most conducive to upright well-being. Aberrations of the body weight outside of the normal range are not only damaging to health per se but also contribute to many other illnesses. While the problematic of extra body weight is challenging more and more individuals in the wealthy societies, malnutrition, mostly associated with undernutrition, is extensive in the less advantaged units of the civilization. Overweightness is the most mutually nourishing illness of the wealthy nations of the west as well as the high socio-economic groups of our nation. It is a state of extra build-up of fat in the body. In clinical terms, obesity is a condition of excess body weight, i.e., when a person is 20% or more above the ideal body weight.

4.3.3-Evaluation of overweight by anthropometric measurement

- Weight,
- Hight,
- Body Mass Index (BMI),

4.3.4- Body Mass Index (BMI): BMI = Weight (kg) / Height (M) 2 (Dani Spies, July 22, 2013; updated December 19, 2022 by the four types of eating) Overweight refers to people who are heavier than their ideal body weight. The term overweight refers to persons with body weights 10–20% in excess of the ideal weight. Overweight and obesity are consequently comparative terms but not identical. The ideal body weight of a person depends on age, sex, height, and body frame. However, as each person depends on age, sex, height, and body frame. However, as each person depends on age, sex, height in healthy persons are very over a relatively wide range. BMI is a revalidated measure of nutritional status that is commonly referred to as the body mass index (BMI). BMI measurements require weight and height measurements. Based on the result, it can indicate overnutrition or undernutrition. BMI accounts for the label of adiposity according to the relationship of weight to height, thus eliminating dependence on frame size.

4.3.5-Assessment of Obesity: Visual Inspection (Kumud Khanna, 1997)

This is a simple, non-technical way for measuring obesity. Obesity manifests itself as the declaration of fat on positive regions of the body, giving it a careful number, and usually approaching an apple or a pear. When the trunk-to-hip ratio is too high, the body figure resembles an apple. This form of obesity is more common in men, and it is associated with a higher risk of circulatory issues, hypertension, diabetes, and stroke. The physical form of a pear is characterised by a low trunk-to-hip ratio. Women are more prone to this type. Obesity Risks: Obesity causes psychological issues as well as mechanical limitations that predispose to renal, metabolic, and cardiovascular problems. 4.4.1--Evaluation of eating habits (Dani Spies, July 22, 2013; updated December 19, 2022 by the Four Types of Eating) The four types of eating habits can be described like that

1.Fuel

2.Fun

3.Fog.

4.Storm

4.1: Fuel-Eating: This is the only reason we need to eat because food is fuel. we need we need to eat because food is fuel. we need it to survive and thrive. Fuel eating happens when the body cause us that it is hungry and in need of nutrients for energy. when peoples are fuel eating, they can choose to eat foods that are nourishing to the body and stop when they are satisfied. this should, ideally, happen consciously.

4.2: Fun-eating: Is defined as eating meals that you enjoy but do not necessarily provide any benefit. In other words, food that tastes fantastic and you like but has little nutritional value (such as cake, wine, potato chips, candy, and so on). They want you to pay close attention when eating enjoyable meals so that you get the pleasure they bring. This could be one tiny treat per day or two exciting meals per week. The golden rule of joyful eating is to enjoy every bite.

4.3: Fog Eating: is anything you eat without any awareness of food what is healthy for us. you are munching on chips without even tasting them, you are snacking on your kids 'peanut butter and jelly crusts while making lunch, you finish off a bag of candy before you even realize how much you ate and don't even remember what it tasted Slike. fog eating is not enjoyable or purposeful; it's an unconscious much that we are not even aware we are doing. The two never fog eat. stop the minute you catch yourself.

4.4: Storm Eating: This type of eating feels out of control, and always results in negative consequences both physically and emotionally. storm eating can look like binge eating where nothing seems enough .it is absolutely an act out of emotional cause and not physical hunger

4.4.1-Evaluation of nutritional knowledge

Following an analysis of all respondents using the interview approach, in this procedure, attempted to determine how much understanding a had concerning hypothyroidism and nutritional education. This procedure was used to determine the respondent's 24-hour meal intake, which influenced their eating patterns and contributed to their being overweight. And no more hypothyroidism diet. Analysis of food habits., Analysis of faith and believes, they may eat a lot to feel better, which is a major cause of obesity.

4.4.2-Nutritional knowledge assessment: Following an analysis of all respondents using the interview approach, in this procedure, I attempted to determine how much understanding a girl had concerning hypothyroidism and nutritional education. This procedure was used to determine the respondent's 24-hour meal intake, which influenced their eating patterns and contributed to their being overweight. And no more knowledge hypothyroidism diet. Analysis of food habits respondents, Analysis of faith and believes, They may eat a lot to feel better, which is a major cause of obesity.

4.4.3-: Nutrition education evaluation using the 24-hour recall method 24-hour recall method. It is done

by using the three-day recall method. Information is gathered through survey techniques. This is probably the most widely used method of dietary assessment. It is quick and simple to perform, places a minimal burden on the subject and is applicable to most target groups regardless of their background. This technique aims to quantify dietary intake over the preview period of 24 hours. Information obtained by this method does not unnecessarily represent an unusual intake or of an individual. In this recall method oral questionnaire diet survey, a set of standardised cups suited to the local conditions is used Eating habits of all respondents not so good after analysis When they eat with friends, they eat too much, and mostly when they eat with friends and relatives, they also eat large portions and drink too many sugary drinks, including soft drinks and fruit juice. The majority of respondents founding the analysis had low self-esteem or felt deeper.

Section 5: -Result and discussion with table and graphs Statistical Analysis

Results and discussion are the final stages of any research. After the data has been collected, it is systematically arranged. This is where the analyses and concludes the final result. The purpose of report is to spread out the knowledge & broadcast the generalization to ensure the widest use. The correct objectives of the result play a very important role in the interpretation of the result. The present study is conducted to realize the therapeutic potential of thyroid obesity and analysis the Knowledge regarded by thyroid diet obesity. Assessed the results have been presented and discussed under the following headings and sub-headings.

1: General Information of the Respondents

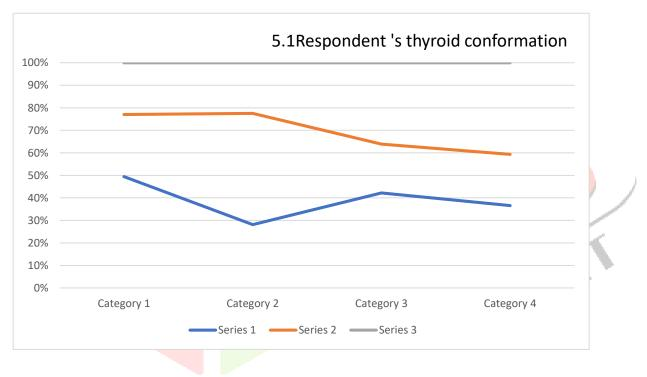
- 1: Respondent's thyroid confirmation.
- 2: Anthropometric measurements of the respondents.
- 3: Respondent's hypothyroidism knowledge and diet.
- 4: Nutrient knowledge & Intake of the Respondents.
- 5: Distribution of respondent on the basis of their liking of food.
- 6: Physical Exercise performed by the subject.

5. Result and discussion with table and graphs Statistical Analysis

5.1 -Hypothyroidism information of the respondents provides: The information to the respondent's hypothyroid diet counseling .and give the other information of hypothyroid diseases.

Table -5.1: Respondent's thyroid conformation.

Respondent	Frequency of	%
	confirmation	
30	Yes -30	100
-	N0-0	
Total-	30	

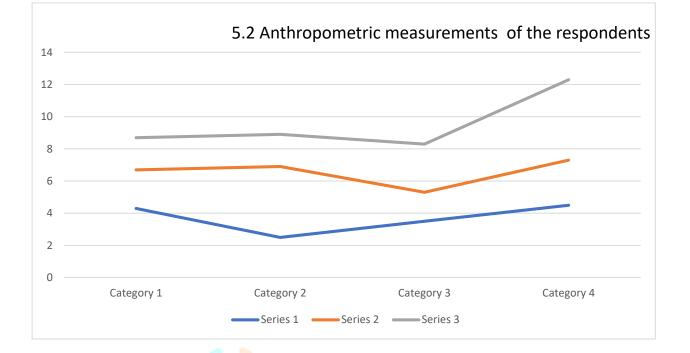


In this table 45 respondent were selected 100 % all respondent was female and all are affected from hypothyroidism.

5.2 Table-: Anthropometric measurements of the respondents

Table- 5.2-: Mean Anthropometric of the respondents

Measurements	MEAN ± SD	
Height(cm.)	152.24± 64 .3	
Weight (kg.)	66.46±3.36	
BMI	29.61± 4.0	



Anthropometric measurement of the respondents It is apparent from the table that the mean height was 152.24 ± 64.3 The mean weight was 66.46 ± 3.36 . The mean BMI was 29.61 ± 4.0 the respondent. Measurements.

Weight-: Weight is a measurement that that is to obtain. In it is a more sensitive measure of nutritional adequacy than height, & it reflect recent nutritional intake. Weight also provides a crude evaluation of overall fat & muscles stores).it is apparent from the table that means weight is 66.46 kg of the subjects which is higher than the weight i.e., 50 kg.

Height: - The height of an individual is made up of sum of four components – legs, Pelvis, spine skull. While for detailed studies of body proportion all these measurements are required in field of nutritional anthropometry usually only the total height (or length) is measured. It is apparent from the table that means height is 152.24 cm of subjects.

Body mass Index's: - Based upon the measurements of weight & height we calculated Garrow, 1978 (W/H²). This is most widely used height weight index & is validated measure of nutritional status. According to WHO Criteria, the prevalence of obesity among woman shows that majority 46% of the subject were found to be obese, 4% was found to be normal. These criteria predict that, as the fairly large i.e., 46% of the subject was obese, which may be due to consumption of unhealthy food, less physical activity and 4% was found normal. These criteria predict that, as the fairly large i.e., 46% over weight &20% of the subjects was found to be obese. which may be due to consumption of unhealthy food, less physical activity food, less physical activity.

Table 5.3 Percentage prevalence of obesity among 25 -45-year woman (BMI)

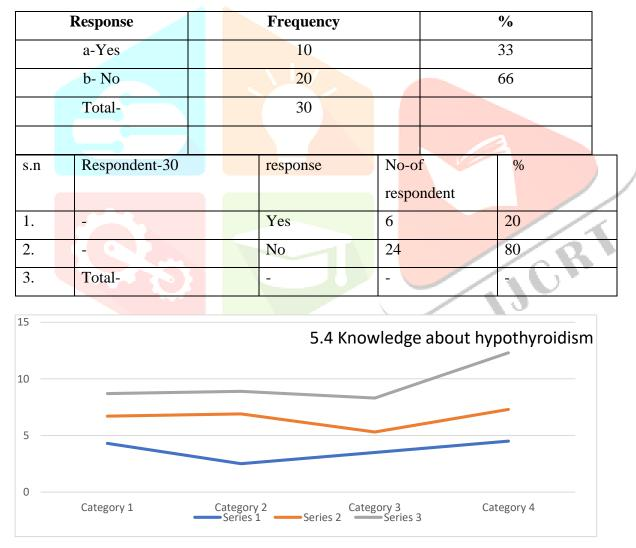


In this table we can see 13% respondent has 18.5-24.9 BMI, and 53% respondent has 25- 29. And 33% respondent has <-30 BMI. 3. Distribution of respondent on the basis of their knowledge about hypothyroidism

5.4: Distribution of respondent on the basis of their knowledge about hypothyroidism

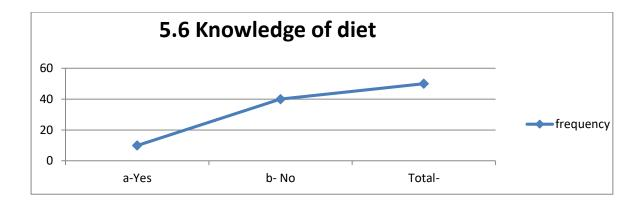
Table-5.4: knowledge about hypothyroidism.

5.6-Respondent on the basis of their knowledge about hypothyroidism and diet.



Tabil -5.6: knowledge of diet

Above table show that, more majority of respondent was 6-respondent know about thyroid that is 20% and 24 – respondent that is 80% has no knowledge of thyroid.

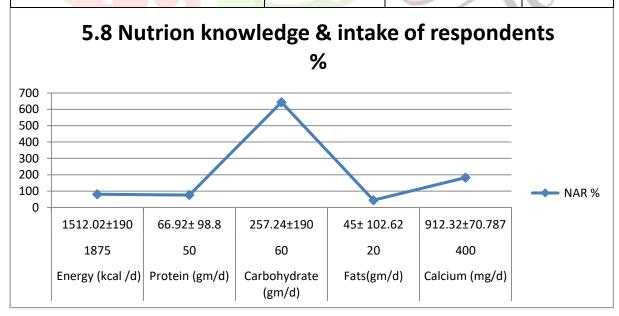


Hypothyroidism information of the respondent's frequency.

Above table show that, more majority of respondent was 66% women has no knowledge of thyroid diet only 33 % women know about thyroid diet.

Table 5.7 -Mean Nutrient intake of the respondent.

Nutrient	RDA	Mean± SD	%
Energy (kcal /d)	1875/	1512.02±190	80.64%
Protein (gm/d)	50	66.92± 98.8	75.92%
Carbohydrate (gm/d)	60	257.24±190	643.1%
Fats(gm/d)	20	45± 102.62	44.44%
Calcium (mg/d)	400	912.32±70.787	182.46%



Energy - Energy requirement is expressed in terms of BMR values which are derived from the body weight of and the values reduced by to 5% allow for the lower BMR of Indians. The average daily energy intake of respondents was 1512.02 ± 190 Kcal respectively which is less than RDA when NAR% (Nutrient Adequacy Ratio was calculated, it was found to be 80.64% which is much low.

Protein - Protein allowances are given in terms of mixed vegetable proteins contained in Indians diets; it is necessary for building up muscles replenishing vital body fluids like blood & tear of body. They are also required for metabolic process in the form of enzyme & hormones. Of the subject mean daily protein intake is found to be 66.92 ± 98.8 gm which is some increase to RDA. When NAR % was calculated it was found to be 75.92% which is some increase.

Fats - Fats requirement was examined in great details and more realistic estimates of minimum intakes have been given. In arriving at fat requirement, the total invisible fat content of cereal-based diets eaten in India and the minimum (EFA) requirement of various groups were Considered. The mean daily fat intake of the subjects is found to be more .so excess dietary fat is harmful to health; The mean daily fat intake of the subject was found to be 45.40 ± 102.6 gm. which is 44.40 % of NAR total energy intake &much higher than RDA.

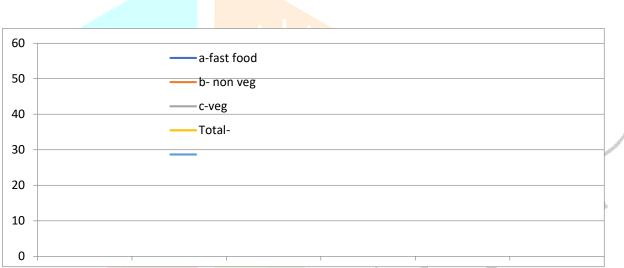
Carbohydrates- The intake of food rich in carbohydrates like refined flour intake too much and Rest of the energy, i.e., about 60 % of total energy come from carbohydrates. These should be mainly in complex from like starches and dietary fiber but it's come from gluten pasta macaroni, noodles bread, biscuits, sugar. It is also increase according to RDA.

Calcium- calcium is a major element in the body & most of it is present in the bone. Non –skeletal Calcium, though in very small amount, is important for neuron- muscular excitation, blood coagulation &membrane permeability. Among adults through urine, faces, bile & sweat of dietary calcium, only about 20-30% is absorbed & this absorption is greatly facilitated by vitamin –D. The mean daily calcium intake of the subjects was found to be 912.32mg. Which is higher than RDA? NAR % was calculated it was found to be 182.2%

Table-5.9: Distribution of respondent on the basis of their liking of food.

5.9-Respondent on the basis of their liking of food.

Response	frequency	%
1-fast food	11	36
2- non veg	12	40
3-veg	7	23
Total-	30	

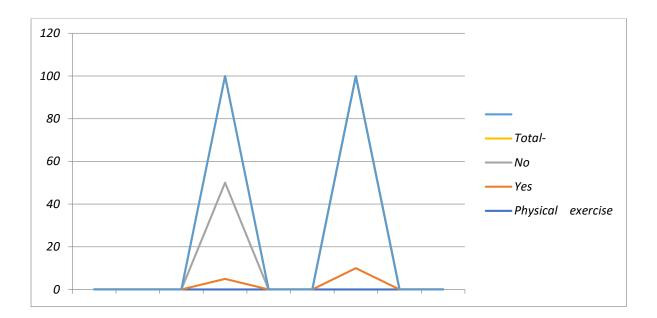


Above table show that, more majority of respondent was 36% women intake food is fast food liking and 40% is non vegetarian and only 23% is vegetarian.

5.10: Physical Exercise performed by the subject

Table -6.1: physical Exercise-

Physical exercise	frequency	%Age
Yes	5	16
No	25	83
Total-	30	



According to the above table, the majority of respondents (83% of women) do not engage in any physical activity, while only 83% have engaged in some physical movements.

The steps involved in a fo<mark>od surv</mark>ey

1. Asked the member of the household who invariably cooked and served food to the family members about the types of food preparations they obtained.

2.An account of the total cooked amount of each preparation was obtained.

3.Information on the total cooked amount of each preparation was noted in terms of standard cups. After having obtained the information on the composition and pattern of dietary intake, its translation into nutrition intake values is done in the following manner: First, estimate the nutrients consumed in a day by using a standard food consumption table. Dietary deficiency or excess of one or more nutrients can be assessed by comparing the values obtained with the corresponding recommended dietary allowance (RDA) values. The present NAR (nutrient adequacy ratio) was calculated using the following formula:

Section -6: Conclusion

The purpose of the study is examination diet were Couse of obesity in hypothyroidism is to offer the healing expertise of thyroid and obesity disease. Its miles concluded that the study's motivation is to check out the restoration aptitudes of thyroid disorder and obesity, which can be some distance greater useful for the people with inside the community than controlling the hypothyroid. In this study, analysis the obesity in hypothyroidism Couse due to faulty food habits and extra calories intake provide the knowledge of food which can be damage-loose for thyroid patients. This reasons an obstruction with inside the secretion of TSH hormones, it has been concluded that almost all respondents do now no longer have right know-how about thyroids and that in concern to comply with right nutritional knowledge pointers they achieve correct recovery from hypothyroid. eating habits of that all respondent not so good after analysis when they eat with friends eat too much and motely when they eat with friend and relatives, they also eating large portion and drinking too many sugary drinks including soft drinks, fruit juice. comfort eating -mostly respondent found in analysis if they have low self-esteem or feel depressed, they may eat much to make yourself feel better that is big cause of obesity. It's far more beneficial for human beings in the network for controlling the thyroid thyroid weight loss plan for suitable control. So, in this study on thyroid hormones a very important aspect of weight management. The present take a look at is done for assessment of thyroid, in individual lady of Moradabad and city. The give up end result carry out after three months of 24- hours in thoughts technique and base of questionnaire cum interview schedule. Food assessment on the basis of dietary assessment, nutrient intake of the respondents is different in nutrients is energy, protein and carbohydrate, fats and calcium are decided to be more than RDA recommendations. Above give up end result show that, greater majority of respondent were 40% women has no understanding about the thyroids. most effective 10% women understand about thyroid. examine the individual study to food habits is may also Couse of hormonal disbalance and obesity in hypothyroidism. suggestion the healing and knowledge of thyroid disease. it's far beneficial for the human beings in network for controlling the thyroid, in this examine be offer the expertise of meals that are damage complete for thyroid patents .so a few meals be excluded from the weight loss plan that are affected thyroid glands. And create obstruction in secretion of (TSH) hormones .and a few meals to be consisting of in weight loss plan that are useful to correct secretion of (TSH). Major adjustments with inside the triumphing nutritional sample aren't always made and that they have been counselled to hold the identical nutritional sample in conjunction with a few adjustments of their diets so we can say that incorrect diet also responsible for weight increasing, so this is mandatory for hypothyroid patients to proper counselling regarding diet by experts for controlling the severe face of disease.

Reference-:

- 1. Dani Spies. July 22,2013updeated December 19,2022 by the four types of Eating
- 2. Michelle, Griffith, md-written by Jayne Leonard on June 8, 2021 Medically reviewed
- Alpa Momaya May 25, 2021.Diet Find healthy Diet Plans for Good Health https://www.healthifyme.com > Home > Category > Diet
- 4. Kim chin, Ms, rd., nutrition-updated on June 17, 2021 best foods for hypothyroidism ideas, Recipes, experience Ms, rd. ttps://foodfinderusa.com.
- 5. Times of india.com last updated on -oct 11, 2021.
- 6. Patil N, Rehman A, Jialal I. Hypothyroidism. In Stat Pearls Stat Pearls Publishing; 2020.Updated August10,
- 7. 2020.Accessed January5,2021. www.ncbi.nlm.nih.gov/books/NBK519536 NIH external link.
- 8. Ramya Ramachandran, May 22,2020 Nutrition tips to promote thyroid health. recommended https://www.outlookindia.com

9. Dr. Soyona rafatjah - feb -2020. Prime health denvehttps://primehealthdenver.com > author > prime.

10. Judith Marcin, M.D. Updated on March 22, 2019. Medically reviewed by

11. Kimberly bethel, md, of Trotwood Physician centre can I blame my weight on my thyroid? Premier health the thyroid's function is to regulate the metabolism of the body- how fast or slow things go," sayshttps://cms.premierhealth.com > Home > Your Health

12. James McIntosh on January 2, 2018Medically reviewed by Natalie butler, Rd., i.e.-written by James McIntosh.

13. https://www.niddk.nih.gov/health-information/-information/health-topics/endocrine/hypothyroidism/Pages/fact-sheet.aspx.2016July

14. Beth w, 2015 Orenstein the hypothyroidism works out. 15. Hypothyroidism signs and symptoms (2014, March3) http://www.thyroiduk.org.uk/tuk/about the thyroid/hypothyroidism signs symptoms.htm David T Derriere MD, 2013 Complication of hypothyroidism.

15. Ambika Gopalkrishna Mani Krishnan Sanjay Kalra, Rakesh Kumar2013 study on hypothyroidism.2013,647-652.

16. Brix, Kristenobm Brix, Kyuik and laszlo hegedus, DR. Thoms Heiberg, Population based study of chronic Autoimmune hypothyroidism ,1998 on line 2013.

17. Ami Sharad Joshi, Paul d. woolf pituitary hyperplasia secondary of primary hypothyroidism, 2011384-3

18. A.R. Mansuri an, a review on post puberty hypothyroidism. 2010, 866- 876.90.

19.Ch'ng, C. L., Jones, & Kingham, J. G. C. (2007). Celissac disease and autoimmune thyroid disease. Clinical medicine and research https://www.ncbi.nlm.nih.gov/pmc/articles/PMC2111403/

20. Pearce EN, Farwell AP, Braverman LE. Thyroiditis. New England Journal of Medicine.
2003;348(26):2646–2655.Doi: 10.1056/NEJMra021194.Erratumin: New England Journal of Medicine.
2003;349(6):620. www.nejm.org/doi/10.1056/NEJMra021194 External link
21. Bijay Vaidya, consultant endocrinologist and Henry senior. management of hypothyroidism in adults.

Doi-org/10,1136.

22. Kumud Khanna, textbook of Nutrition and Dietetics ,1997.

- 23. Azad Reza Mandurian Review of literature on hypothyroidism.1995, 47-55.
- 24. Corinne H .Robinson ,Basic nutrition and Diet Therapy cl 1993,ISBN-13577016-5.
- 25. Delia AJ Thompson, department of pharmacodynamics .1988 ,210-223.

