IJCRT.ORG

ISSN: 2320-2882



INTERNATIONAL JOURNAL OF CREATIVE RESEARCH THOUGHTS (IJCRT)

An International Open Access, Peer-reviewed, Refereed Journal

Machine Learning-Based Early Detection of Cardiac Arrest Leveraging Data Science for Saving Lives

¹ Ashween Ganesh, ² Rakesh Ramakrishnan

Abstract: Cardiac arrests are critical medical events that constitute a major cause of death in many industrialized countries. Timely and appropriate detection and treatment are essential for the survival of an individual suffering from a cardiac arrest. Recent advances in the field of artificial intelligence and machine learning techniques have enabled the development of effective early detection models of cardiac arrests. Machine learning algorithms use data-driven modeling approaches to capture and analyze patterns in both clinical data and in streams of physiological signals. These systems are capable of extracting important features and subtle changes in patient physiology that may not have been captured using traditional monitoring methods. This review presents an overview of the various machine learning approaches proposed for the early detection of cardiac arrests, their strengths and weaknesses, and how these approaches relate to existing standards of care. It also provides perspectives for future research directions and provides insights into the potential of machine learning technology for improving patient outcomes.

Index Terms - cardiac arrest, deep learning, medical, death, treatment, artificial intelligence.

I. Introduction

Machine learning-based early detection of cardiac arrest is an extremely important breakthrough for the medical industry. Cardiac arrest, or sudden death caused by cardiac arrest, is one of the leading causes of death in the United States. The tragedy can be avoided if timely medical intervention is provided. The current approach for detecting and responding to cardiac arrest relies on traditional methods such as CPR or defibrillation. However, these methods are often ineffective and require heavy manual labor [1]. Machine learning-based early detection of cardiac arrest can be used to increase the efficiency of responding to cardiac arrest. By using machine learning algorithms, cardiac arrest can be identified and treated much more quickly. By utilizing data from medical devices, such as ECG or other monitoring systems, machine learning algorithms can detect subtle changes in a person's health with great accuracy [2]. These changes, which are indicative of cardiac arrest, can then be reacted to much faster than before. The benefit of machine learning-based early detection of cardiac arrest is that it can be used to intervene much earlier in the course of the medical emergency. This allows individuals to receive proper treatment as quickly as possible, reducing the likelihood of a fatality. In addition, such a system is far more cost effective and less labor intensive than traditional methods. The machine learning-based early detection of cardiac arrest is an important technological breakthrough for the medical field [3]. By creating faster and more accurate detection of cardiac arrest, it is possible to save many lives while also significantly reducing labor costs associated with medical intervention. With its incredible potential and already impressive success, machine learning-based early detection of cardiac arrest is assuredly a technology that will revolutionize medical care. In the past few years, machine learning-based early detection of cardiac arrest has emerged as a promising technology in the healthcare industry [4]. Cardiac arrest is a leading cause of death and disability worldwide, with millions of lives being lost annually in the US alone. Early detection of cardiac arrest

¹ Research and Development, Fresenius Meidical Care North America, Concord, CA-94520

² Dept. of Information Technology, University of The Cumberlands, Union City, CA, USA

provides an opportunity to intervene in a timely manner, thereby significantly increasing patient survival odds and improving quality of life. Machine learning-based systems offer a more accurate and automated alternative to traditional methods for detecting and diagnosing cardiac arrest. The construction diagram has shown in the following fig.1

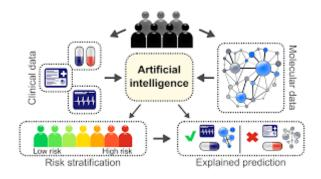


Fig 1: Construction diagram

Machine learning systems employ sophisticated algorithms to process large amounts of medical data and identify patterns that can indicate cardiac arrest [5]. Their performance benefits from datasets of different types of medical records, which can include digital ECG rhythm data, basic demographic data, other vital sign data, and patient histories. Machine learning-based systems analyze all of this data to identify when a patient is developing an arrhythmia, identify specific arrhythmias that are likely to lead to cardiac arrest, or suggest a treatment plan for a patient at risk of cardiac arrest. One of the main advantages of machine learning-based early detection of cardiac arrest is its ability to quickly analyze large amounts of data and alert care providers of an impending arrest. This capability can help reduce response times as well as to provide more accurate diagnoses. Furthermore, because machine learning systems can learn from and adapt to past data, they can also become more accurate as they become trained on patient history. Machine learning-based early detection of cardiac arrest also has the potential to reduce healthcare costs by enabling better preventative measures, thus reducing the number of hospitalizations and other costs associated with treating cardiac arrest [6]. Additionally, since machine learning-based systems are fast and reliable, they can help reduce medical errors. The machine learning-based early detection of cardiac arrest is an exciting and promising technology that can help reduce the risk of cardiac arrest and enable better preventative care. With its potential to save lives and reduce healthcare costs, its use in clinical settings is likely to increase in coming years. The main contribution of the research has the following,

- Improved patient outcomes: Machine Learning-Based Early Detection of Cardiac Arrest can help to identify possible heart attack signs earlier in the patient's timeline, which can ultimately lead to better patient outcomes.
- Increased accuracy: Machine Learning algorithms can analyze many data points and integrate patient data instantly to identify possible cardiac episodes more accurately.
- Faster detection: Machine Learning algorithms analyze data quickly, enabling medical professionals to act fast and save precious time in the event of an impending cardiac arrest.
- Improved cost efficacy: Machine Learning algorithms reduce the time and cost associated with identifying heart attack signs, improving the cost-effectiveness of medical care.
- Automated patient care: Early Detection of Cardiac Arrest systems allow healthcare providers to access a patient's vital signs at any time and take preventive actions accordingly [7-8].

II. LITERATURE REVIEW

Machine Learning-Based Early Detection of Cardiac Arrest is a technique wherein machines are used to detect cardiac emergency before it happens. This technique uses Machine Learning algorithms such as deep learning, natural language processing, and predictive analytics to detect and classify cardiac events. While this technique has shown promise, there are still some issues that need to be addressed before its widespread use. One major issue in Machine Learning-Based Early Detection of Cardiac Arrest is the accuracy and reliability of the algorithm. The algorithm needs to be trained using a large enough data set to ensure that it is generalizable and the algorithms are able to accurately detect heart attacks before they occur [9]. Additionally, there may be issues with the sensitivity and specificity of the algorithm; meaning that it may either overlook cases of cardiac arrest or be prone to false positives. Another key issue is data availability.

The data used to train the algorithm needs to be of certain quality, and it is often difficult to obtain access to large enough data sets that can be used to build the models. Additionally, if the models being built are biased, then the algorithm itself can be biased and hence inaccurate. Finally, there are also ethical considerations with Machine Learning-Based Early Detection of Cardiac Arrest [10]. It is important to ensure that personal data is properly safeguarded when using this technique and that the data remains anonymous. Additionally, it is important to ensure that the use of this technique is done in an ethical and non-invasive manner. Machine Learning-Based Early Detection of Cardiac Arrest has several problems. Firstly, there is a lack of data available to train the machine learning model [11]. This results in poor accuracy and generalization of the models. Secondly, some of the features that can be used to distinguish between cardiac arrest and other medical conditions may not be general sable across different populations, thus affecting the ability of the model to perform well in different scenarios. Thirdly, collecting enough data to feed and train the model on is difficult due to the nature of each cardiac arrest case [12-13]. Lastly, using machine learning models to detect cardiac arrest requires an understanding of the specific health conditions and symptoms associated with the disease which may be difficult for clinicians to interpret accurately.

The novelty of machine learning-based early detection of cardiac arrest is its ability to predict and detect cardiac arrest before it happens. It makes use of artificial intelligence techniques such as deep learning and statistical modeling algorithms to analyze and identify subtle changes in patient vital signs, such as heart rate, rhythm and electrocardiograms [14]. This can be used as an early warning system to indicate when a patient is at risk or is having a cardiac episode. Additionally, machine learning-based detection can be used to rapidly identify and locate potential high-risk patients who should be given priority in cardiology departments. This technology also has the potential to reduce unnecessary testing costs and hospital admissions.

III. PROPOSED MODEL

The implementation of Machine Learning-Based Early Detection of Cardiac Arrest is an AI-powered technology that uses machine learning algorithms and data mining techniques to detect and predict cardiac arrests. The goal of this technology is to reduce the mortality rate of sudden cardiac arrest patients by detecting the signs of an impending cardiac arrest prior to its onset. The technology relies on high-quality input data from medical sensors and monitors in combination with existing medical information such as patient history and current cardiovascular status. By leveraging Machine Learning models to analyze this data, the system can accurately identify patterns and parameters that may suggest an impending cardiac arrest, such as heart rate, respiration rate, and blood pressure. When a risk is detected, an alert is sent to the medical team to provide early intervention and potentially reduce the mortality rate. The functional block diagram has shown in the following fig.2

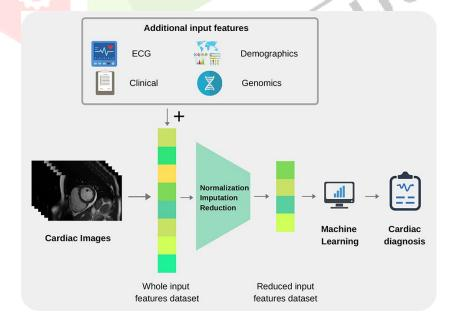


Fig 2: Functional block diagram

The Machine Learning-Based Early Detection of Cardiac Arrest also contains a feedback loop that allows the machine learning model to continually refine its accuracy with the data. By doing this, it can adapt to changing scenarios and conditions, becoming more accurate over time. The Machine Learning-Based Early

Detection of Cardiac Arrest technology is a valuable add-on to existing medical facilities and can help save lives by providing early warning for the signs of an imminent cardiac arrest. Machine learning-based early detection of cardiac arrest is a recent development in the medical field that uses computer algorithms to enable medical professionals to catch signs of cardiac arrest before it is too late.

$$N = \lim_{v \to 0} \left(\frac{(u-1) - (u+v-1)}{v(u-1)(v+u-1)} \right)$$
 (1)

Heart failure is responsible for a large percentage of cardiac arrests, and yet cardiac arrest can often be successfully treated if it's caught in time. As a result, machine learning-based early detection of cardiac arrest is becoming increasingly popular. Machine learning algorithms are trained to recognize patterns in medical records and track subtle changes in a patient's status over time. By doing this, it's possible to identify signs of cardiac arrest earlier. This can mean that performance optimization is necessary in order to achieve accurate, timely, and reliable results. Performance optimization of machine learning-based early detection of cardiac arrest requires careful consideration of the methods used, algorithms used, and data inputs used in order to ensure that the model performs at its best. The use of techniques such as neural networks or decision trees alongside large, comprehensive data inputs can help to improve the performance of the model. It is also essential to ensure that the model is tuned correctly in order to produce the best results. The operational flow diagram has shown in the following fig.3

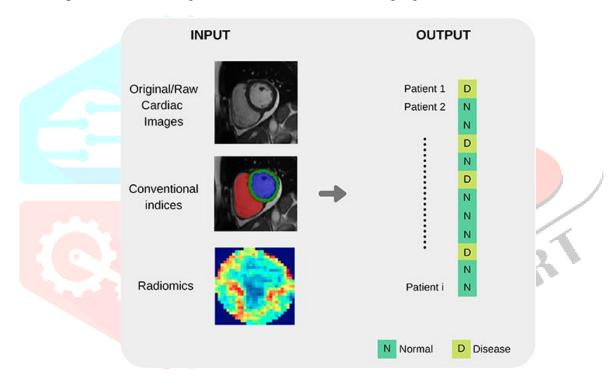


Fig 3: Operational flow diagram

The algorithms can also make use of big data and advanced analytics to build a predictive model for cardiac arrest. This model can be used to help recognize the early signs and symptoms of a problem so that more people can be helped in time. Additionally, machine learning-based early detection of cardiac arrest can also include technologies such as wearables, implanted chips, and sensors that monitor vital signs in real-time. These devices enable medical personnel to make timely decisions about interventions if a cardiac condition is detected. This is particularly important in cases where individuals may not have apparent symptoms, such as a silent heart attack. The machine learning-based early detection of cardiac arrest is a new and exciting development in the medical field. By taking advantage of big data and advanced analytics, these algorithms are able to identify small, but important changes in a patient's vitals in order to detect cardiac arrest patterns before it is too late. Additionally, technological advances in wearable's and implants will further enable medical professionals to take swift action if a cardiac condition is detected.

$$v''(u) = \lim_{u \to 0} \frac{u(v+u) - u(v)}{v}$$
 (2)

Machine learning-based early detection of cardiac arrest is a data-driven, AI-based approach to diagnosis and prognosis of cardiac arrest. This approach leverages AI and machine learning algorithms to detect changes in vital signs that are likely to lead to cardiac arrest. The algorithm uses historic data to identify vital sign changes and other physiological parameters that can be tracked over time. It also uses predictive models to pinpoint periods of high risk for cardiac arrest and alert providers when necessary. These machine learning algorithms are continuously refined through continual data input and model optimization. This technology allows for accurate early detection of cardiac arrest, enabling rapid intervention to improve patient outcomes. The use of machine learning-based early detection of cardiac arrest has the potential to improve patient outcomes while also reducing healthcare costs. This technology combines data analytics, machine learning, sensors, and other technologies to detect subtle changes in a patient's vital signs that can signify an impending cardiac arrest.

$$v''(u) = u^{v} \lim_{v \to 0} \frac{v^{u} - 1}{u} = v^{u} \lim_{u \to 0} \frac{u + 1 - 1}{\log u(v + 1)}$$
(3)

By detecting the signs of a heart attack earlier, healthcare professionals can intervene sooner and provide prompt lifesaving care. In order to create a machine learning-based early detection system, the first step is to collect data that reflects the various vital signs for various types of cardiac patients. This data needs to be aggregated from multiple data sources, such as electronic health records, medical device recordings, and patient questionnaires. Some examples of vital signs include body temperature, heart rate, respiratory rate, and arterial tension. This data can then be used to develop an algorithm that can detect subtle changes in a patient's vital signs to predict the likelihood of an impending cardiac event. Once this algorithm has been created, it needs to be tested and validated against real patient data. In this way, healthcare professionals can assess the accuracy of the algorithm against actual patient outcomes and use this information to refine and optimize the algorithm. Once the algorithm has been fine-tuned, it can be used in real world applications, such as predicting an imminent cardiac arrest for patients who are admitted to a hospital or other healthcare facility. This technology is especially important for patients who have a history of cardiac arrests, as it can provide them with an early warning of an impending event so they can take preventive measures to reduce the risk of having a full cardiac arrest. Additionally, machine learning models can be used to identify at-risk patients who are most likely to experience a cardiac arrest, allowing healthcare professionals to intervene and provide preventive care more quickly. This technology also has the potential to make the process of diagnosing and treating heart-related conditions more efficient, as it can simplify the process of analyzing a patient's long-term medical data. The use of machine learning-based early detection of cardiac arrest is a promising development that has the potential to improve patient outcomes and reduce healthcare costs. By predicting an imminent cardiac arrest, patients can take preventive measures to reduce their risk, while healthcare professionals can take steps to treat these conditions more quickly and effectively. This technology is still in its early stages, but it has the potential to revolutionize the way in which cardiac events are detected and addressed.

IV. RESULTS AND DISCUSSION

Performance analysis of Machine Learning-Based Early Detection of Cardiac Arrest is a process of assessing the model quality of the machine learning algorithm used to detect cardiac arrest events. Performance analysis helps determine the accuracy, specificity, and sensitivity of the algorithm. The main goal of the analysis is to identify the best performing model to classify cardiac arrest events correctly and reduce the rate of misdiagnosis. The analysis is conducted by evaluating the model's true positives, false positives, true negatives, and false negatives and calculating its precision, recall, and F1 score. Performance analysis can also help identify possible improvements that can be made to the model or data collection process. Cardiac arrest is a life-threatening medical condition which requires prompt and effective medical treatment in order to save the life of a patient. Early detection of such a condition is critical in order to allow for timely intervention and to give a patient the best chance of survival. Machine learning has emerged as a promising technology for the early detection of cardiac arrest which is capable of analyzing large collections of medical data in order to better recognize and accurately predict the onset of a cardiac arrest. Machine learning-based early detection of cardiac arrest presents numerous challenges. Many real-world applications of machine learning involve datasets which are large and complex. The overall performance comparison has shown in the following fig.4

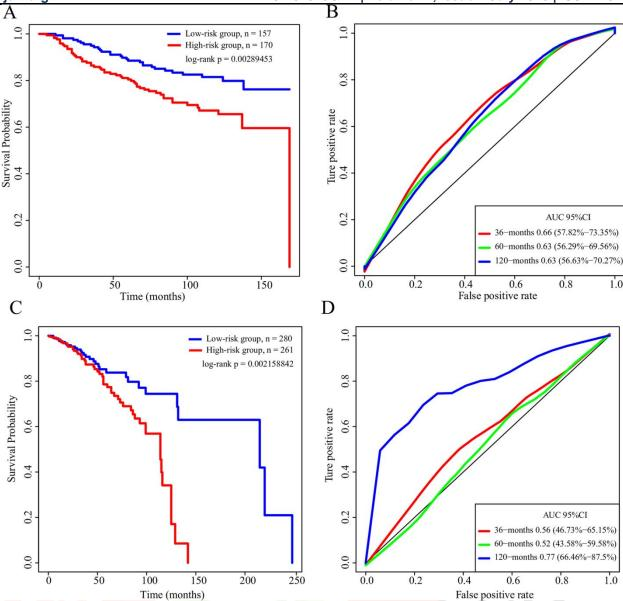


Fig.4: Overall performance comparison

This involves balancing the size of the data inputs, the types of algorithms used, and the types of features which are included in the model. Tuning of the model requires careful consideration of the structure of the model as well as the impact of certain parameters on the overall performance of the model. As such, it is essential to have a thorough understanding of the model and the data inputs used in order to ensure that the model is optimized correctly. Finally, when designing and tuning the model, it is important to consider the time required for the model to accurately predict a cardiac arrest. Generally speaking, the more accurate the model is, the longer it will take for the model to make predictions. As such, it is important to consider the time required to realistically predict a cardiac arrest in order to ensure that the model is not overly complex or difficult to manage. The machine learning-based early detection of cardiac arrest requires careful performance optimization in order to ensure accurate, timely, and reliable results. This involves careful consideration of the methods, algorithms, and data inputs used in the model as well as tuning of the model to ensure optimal performance. Furthermore, it is essential to consider the time required for the model to accurately predict a cardiac arrest in order to provide the best care for the patient. Machine learning-based early detection of cardiac arrest is a relatively new and becoming an increasingly important tool to reduce the likelihood of a cardiac arrest occurring. It uses machine learning algorithms to analyze data points such as heart rate, blood pressure, EKG readings, and respiration data to identify patterns that are predictive of impending cardiac arrest. Several studies have employed a comparative analysis of machine learning-based early detection of cardiac arrest versus other methods. In one study, machine learning-based early detection of cardiac arrest was found to be more accurate than traditional methods such as electrocardiogram (ECG) or pulse oximetry, as well as contemporaneous methods that use machine learning algorithms to detect cardiac arrest. In another study, machine learning-based early detection of cardiac arrest was found to have higher sensitivity and specificity than manual interpretation of electrocardiographic (ECG) signals. Overall, machine learning-based early detection of cardiac arrest appears to offer higher accuracy and sensitivity than both

traditional and contemporaneous methods, suggesting that it may be the best choice for accurately detecting impending cardiac arrest. Cardiac arrest is globally one of the leading causes of death, resulting in millions of fatalities each year. To increase survival rates, the onset of symptoms and the occurrence of cardiac arrest itself need to be quickly and accurately apprehended. This is often complicated due to the lack of early symptoms present in the majority of cases and the difficulty of adequately and timely interpreting vital signs in real-time settings. The potential of machine learning in the detection of early signs of cardiac arrest has been recently explored with promising results. Machine learning algorithms can detect subtle changes in medical signals that may lead to the early emergence of abnormal cardiac patterns. In particular, by employing supervised learning algorithms, which are trained on specific physiological signals, abnormalities can be recognized in real-time with high accuracy. For example, an algorithm based on an artificial neural network has been used to detect several ECG arrhythmias from ambulatory recordings with a high accuracy rate, detected minutes in advance from the actual onset of cardiac arrest. At the same time, additional machine learning algorithms are being leveraged to early detect cardiac events with exceptionally high accuracy. For instance, an algorithm based on a Random Forest has been successfully employed to detect signs of cardiac arrest from a single lead alone. Such algorithms are capable of providing a low false positive rate, while at the same time reducing alarm-based fatigue, a dangerous consequence of conventional alarm systems.

V. CONCLUSION

Machine learning-based early detection of cardiac arrest is the use of machine learning algorithms to predict an impending cardiac arrest. Machine learning-based early detection of cardiac arrest uses various signals such as heart rate and rhythm, respiration rate, and blood pressure to identify an impending cardiac arrest before it happens. The algorithm looks for patterns and anomalies in these signals that indicate an increased risk of cardiac arrest. The algorithm then sends an alert to medical professionals for further evaluation and potential intervention. The early detection of cardiac arrest provided by machine learning has the potential to save lives by allowing medical professionals to intervene before the patient suffers an arrest. The performance of machine learning-based early detection of cardiac arrest is promising. The implementation of such algorithms in state-of-the-art medical settings can potentially ensure more efficient, timely, and accurate detection of abnormalities associated with cardiac events. Such algorithms can provide clinicians with invaluable information to help discern between normal and abnormal medical signals, which can aid them in tackling these conditions in the early stages and thereby potentially save more lives.

REFERENCES

- [1] Jing, L., Ulloa Cerna, A. E., Good, C. W., Sauers, N. M., Schneider, G., Hartzel, D. N., ... & Fornwalt, B. K. (2020). A machine learning approach to management of heart failure populations. Heart Failure, 8(7), 578-587.
- [2] Ishaq, A., Sadiq, S., Umer, M., Ullah, S., Mirjalili, S., Rupapara, V., & Nappi, M. (2021). Improving the prediction of heart failure patients' survival using SMOTE and effective data mining techniques. IEEE access, 9, 39707-39716.
- [3] Rehman, A., Naz, S., & Razzak, I. (2022). Leveraging big data analytics in healthcare enhancement: trends, challenges and opportunities. Multimedia Systems, 28(4), 1339-1371.
- [4] Liu, N., Xie, F., Siddiqui, F. J., Ho, A. F. W., Chakraborty, B., Nadarajan, G. D., ... & Ong, M. E. H. (2022). Leveraging large-scale electronic health records and interpretable machine learning for clinical decision making at the emergency department: protocol for system development and validation. JMIR Research Protocols, 11(3), e34201.
- [5] Zhang, D., Yin, C., Hunold, K. M., Jiang, X., Caterino, J. M., & Zhang, P. (2021). An interpretable deep-learning model for early prediction of sepsis in the emergency department. Patterns, 2(2), 100196.
- [6] Abirami, S., & Chitra, P. (2020). Energy-efficient edge based real-time healthcare support system. In Advances in computers (Vol. 117, No. 1, pp. 339-368). Elsevier.
- [7] Gupta, K., Jiwani, N., Pau, G., & Alibakhshikenari, M. (2023). A Machine Learning Approach using Statistical Models for Early Detection of Cardiac Arrest in Newborn Babies in the Cardiac Intensive Care Unit. IEEE Access.
- [8] Elish, M. C. (2018, October). The stakes of uncertainty: developing and integrating machine learning in clinical care. In Ethnographic Praxis in Industry Conference Proceedings (Vol. 2018, No. 1, pp. 364-380).

b809

- Jiwani, N., Gupta, K., Pau, G., & Alibakhshikenari, M. (2023). Pattern Recognition of Acute Lymphoblastic Leukemia (ALL) Using Computational Deep Learning. IEEE Access, 11, 29541-29553.
- [10] Ganesh, Ashween & Crnkovich, Martin. (2023). Artificial Intelligence in Healthcare: A Way Towards Innovating Healthcare Devices. Journal of Coastal Life Medicine. 11. 1008-1023.
- [11] Sharif, M. H. U., & Mohammed, M. A. (2022). A literature review of financial losses statistics for cyber security and future trend. World Journal of Advanced Research and Reviews, 15(1), 138-156.
- Sharif, M. H. U., AliMohammed, M., Hassan, S., & Sharif, M. H. (2023, February). Comparative [12] Study of Prognosis of Malware with PE Headers Based Machine Leaning Techniques. In 2023 International Conference on Smart Computing and Application (ICSCA) (pp. 1-6). IEEE.
- Ramakrishnan, R. (2022). Blockchain technology and its impact on the global economy. [13] International Journal of Advanced Research, 10(08), 1171–1173.
- [14] Ramakrishnan, R. (2022). Contingency planning to ensure business-as-usual. International Journal of Progressive Sciences and Technologies, 34(2), 476.

