IJCRT.ORG

ISSN: 2320-2882



INTERNATIONAL JOURNAL OF CREATIVE RESEARCH THOUGHTS (IJCRT)

An International Open Access, Peer-reviewed, Refereed Journal

A STUDY ON AVIAN FAUNA AT ACHARYA NAGARJUNA UNIVERSITY CAMPUS, GUNTUR

K. Sasidhar

Department of Environmental Sciences Acharaya Nagarjuna University Nagarjua Nagar – 522 510

ABSTRACT

Birds are the most prominent species of the earth's biodiversity and are very sensitive to environmental changes. Birds serve as excellent bio indicators for assessing the impacts of urbanization on biodiversity and play an important ecological role that benefits human populations. The present study was conducted at the Acharya Nagarjuna University campus, situated on nearly 300 acres of land. A total of 42 species of birds belonging to 8 orders and 25 families were recorded during the study period of one year (June 2019 to May 2020) at the Acharya Nagarjuna University campus, Guntur, Andhra Pradesh, India. Of all, the order Passeriformes was dominant (48%). Of all, the family Cuculiform was dominant (10%). The present study suggests that the Acharya Nagarjuna campus is sufficiently rich in avian fauna and species diversity.

Key words : Acharya Nagarjuna University Campus, Avian fauna, Passeriformes, Cuculiform.

INTRODUCTION

The Indian subcontinent has diverse avian fauna with 1300 bird species (Grimmet *et al.*, 1999). Little research has been done at community level to understand the species diversity. Reserch at community level of birds in the Indian subcontinent is essential as large scale changes are taking place in natural habitats of birds (Khan *et al.*, 1993). There is a need to study the community structure and species diversity of birds of different areas of this country to investigate the impact of changing natural habitats.

IJCRT2207684 International Journal of Creative Research Thoughts (IJCRT) www.ijcrt.org | f2

13CR

Such studies will provide information on the species diversity of birds of an area. There is a dearth of information in literature on the avian diversity of the Acharya Nagarjuna University campus, Guntur. In view of this, the present work was undertaken to study the species diversity of birds on the campus.

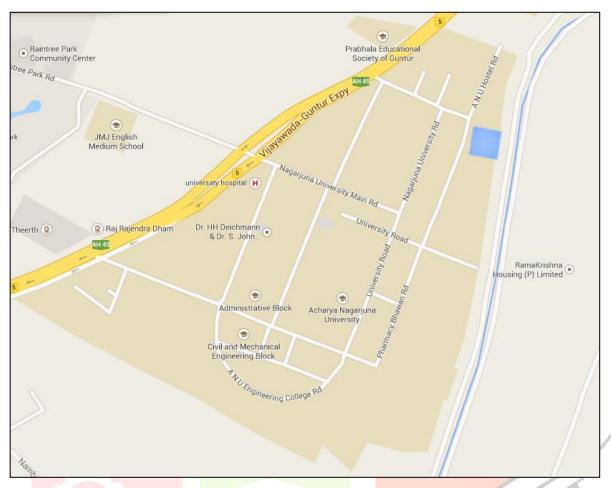
MATERIALS AND METHODS

Acharya Nagarjuna University (15 °26 N and 74049'E) is located in the Guntur district of Andhra Pradesh. It is spread over an area of nearly 370 acres. It covers the herb garden, post-graduate departments, hostels, staff quarters, two stadiums, and three play fields. It is endowed with about 160 families of plants (Anonymous, 1972). It was divided into four observation zones of different habitats (Fig. 1). A regular survey was carried out once a week, during the early morning hours between 6:30 and 10:00 a.m. on clear days for a period of one year (June 2018 to May 2019). Observation was always done from zone number one, followed by observation zones numbers four, three, and two. Birds have been observed using a binocular (10 x 30X) and photographs were taken using a DSC-S750 Sony Digital camera (7.2 mega pixel, 2.5" LCD monitor, ISO 1250, optical zoom 3X). Collected photographs were identified up to the lowest possible taxonomic level (often species) with the help of field guides (Ali and Ripley, 1983, 1987; Woodcock, 1980; Sonobe and Usui, 1993; Ali, 1996). The following formula was used for calculating the percentage occurrence:

Percentage occurrence = No. of species of each order/family x 100

Total no. of different species seen

Fig. 1: Layout the map of Acharya Nagarujuna University campus



RESULTS

42 Species belonging to 8 orders and 25 families were recorded in the study area. (Table 1). Out of 8 orders, order Passeriformes was dominant. It represented 48% of the total number of birds. Out of 25 families, the family Corvidae was dominant. It represented 14% of the total number of birds (Fig. 2 and 3).

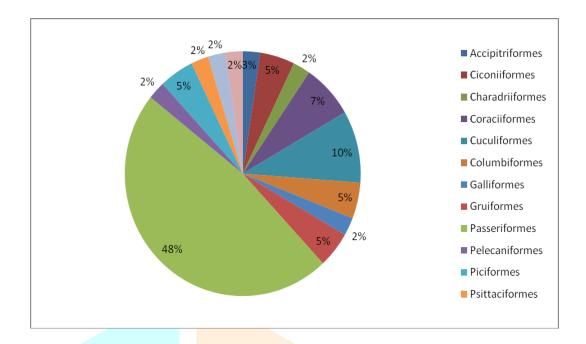
Table 1. Bird species observed and recorded in the study area.

S.No	Order	Family	Common Name	Scientific Name
•				
1.	<u>Accipitriformes</u>	<u>Accipitridae</u>	Shikra	Accipiter badius
2.	Ciconiiformes	Ardeidae	Cattle Egret	Bubulcus ibis
4.	Ciconiiformes	<u>Ardeidae</u>	Night heron	Nycticorax nycticorax
3.	<u>Charadriiformes</u>	Charadriidae	Red wattled lapwing	Vanellus indicus
5.	Coraciiformes	<u>Cerylidae</u>	Pied kingfisher	Ceryle rudis
6.	Coraciiformes	<u>Coraciidae</u>	Indian roller	Coracius benghalensis
7.	Coraciiformes	<u>Halcyonidae</u>	White breasted kingfisher	Halcyon smyrnensis
8.	<u>Cuculiformes</u>	<u>Cuculidae</u>	Greater coucal	Centropus sinensis

© 2022 IJCRT | Volume 10, Issue 7 July 2022 | ISSN: 2320-2882

www_	ijert.org	1

	ww.ijcrt.org			e / July 2022 13314. 2320-
9.	Cuculiformes	<u>Cuculidae</u>	Indian cuckoo	Cuculus micropterus gould
10.	Cuculiformes	Cuculidae	Koel	Eudanamys scolopacea
11.	Cuculiformes	<u>Cuculidae</u>	Pied crested cuckoo	Clamator jacobinus
12.	Columbiformes	<u>Columbidae</u>	Spotted dove	Streptopelia chinesis
13.	Columbiformes	<u>Columbidae</u>	Rock pigeon	Columba livia gmelin
14.	Galliformes	Phasianidae	Common quail	Coturnix coturnix
15.	Gruiformes	Rallidae	Common coot	Fulica atra
16.	<u>Gruiformes</u>	<u>Rallidae</u>	White breasted water hen	Amaurornis Phoenicurus
17.	Passeriformes	<u>Motacillidae</u>	Grey wagtail	Motallica cineria tunstall
18.	Passeriformes	Corvidae	House crow	Corvus splendens vieillot
19.	Passeriformes	<u>Muscicapidae</u>	Indian chat	Cercomela fusca
20.	Passeriformes	Corvidae	Indian treepie	Dendrocitta vagabunda
21.	Passeriformes	<u>Muscicapidae</u>	Indian robin	Saxicolodes fulicata
22.	Passeriformes	Leiothrichidae	Jungle babbler	Turdoides striatus
23.	Passeriformes	<u>Campephagidae</u>	Large cuckoo shrike	Coracina macei
24.	Passeriformes	Muscicapidae	Pied bushchat	Saxiola caprata
25.	Passeriformes	<u>Nectariniidae</u>	Purple rumped Sunbird	Nectarinia zeylonica
26.	Passeriformes	<u>Nectariniidae</u>	Purple sunbird	Nectarinia asiatica
27.	Passeriformes	Corvidae	Raven	Corvus corax Linnaeus
28.	Passeriformes	<u>Pycnonotidae</u>	Red ve <mark>nted</mark> Bulbul	Pycnonotus cafer
29.	Passeriformes	<u>Pycnonotidae</u>	Red whiskered Bulbul	Pycnnotus jocosus
30.	Passeriformes	<u>Motacillidae</u>	White wagtail	Motallica alba Linnaeus
31.	Passeriformes	<u>Timaliidae</u>	Yellow breasted babbler	Macronous gularis
32.	Passeriformes	Dicruridae	Black Drongo	Dicrurus macrocercus
33.	Passeriformes	Sturnidae	Common myna	Acridotheres tristis
34	Passeriformes	Tephrodornithidae	Common wood shrike	Tephrodornis pondiceranius
35.	Passeriformes	Oriolidae	Eurasian golden oriole	Oriolus Oriolus
36.	<u>Passeriformes</u>	<u>Sturnidae</u>	European Starling	Sturnus Vulgaris
37.	<u>Pelecaniformes</u>	<u>Ardeidae</u>	Pond heron	Ardeola grayii
38.	<u>Piciformes</u>	<u>Picidae</u>	Golden backed wood pecker	Dinopium javanense
39.	<u>Piciformes</u>	<u>Picidae</u>	Lesser golden backed woodpecker	Dinopium benghalense
40.	<u>Psittaciformes</u>	<u>Psittaculidae</u>	Rose ringed parakeet	Psittacula krameri
41.	<u>Suliformes</u>	<u>Phalacrocoracidae</u>	Little cormorant	Phalacrocorax Niger
42.	<u>Strigiformes</u>	<u>Strigidae</u>	Spotted owlet	Athene brama



Relative Abundance

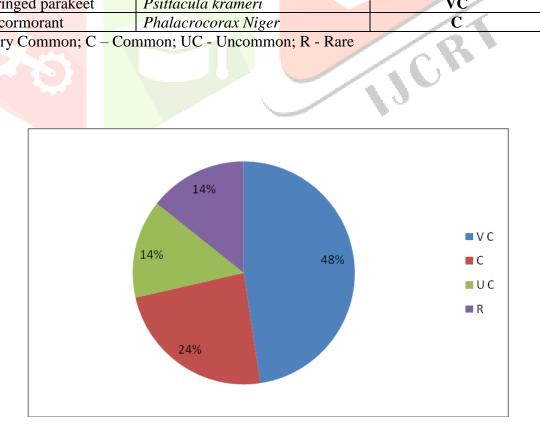
During the present study, the relative abundance has been calculated based on the number of times each species occurred during the study period, Out of 42 species observed, 20 species (48%) found Very Common, 10 species (24%) found to be common, 6 species(14%) were uncommonly sighted and 6 1JCR species (14%) were rarely found (Table 2 & 3 and Fig 2).

Table 2: Relative Abundance status of birds found in ANU Campus.

S.No	Common Name	Scientific Name	Ecological Status
1.	Shikra	Accipiter badius	C
2	Cattle Egret	Bubulcus ibis	VC
3	Night Heron	Nycticorax nycticorax	UC
4	Red wattled lapwing	Vanellus indicus	C
5	Spotted owlet		C
6	Pied Kingfisher	Ceryle rudis	VC
7	Indian roller	Coracius benghalensis	VC
8	White breasted kingfisher	Halcyon smyrnensis	VC
9	Greater coucal	Centropus sinensis	VC
10	Indian cuckoo	Cuculus micropterus gould	C
11	Koel	Eudanamys scolopacea	VC
12	Pied crested cuckoo	Clamator jacobinus	C
13	Spotted dove	Streptopelia chinesis	VC
14	Rock pigeon	Columba livia gmelin	VC
15	Common quail	Coturnix coturnix	C
16	Common coot	Fulica atra	UC

17	White breasted water hen Amaurornis Phoenicurus		C
18	Grey wagtail	Motallica cineria tunstall	C
19	House crow	Corvus splendens vieillot	VC
20	Indian chat	Cercomela fusca	C
21	Indian treepie	Dendrocitta vagabunda	R
22	Indian robin	Saxicolodes fulicata	VC
23	Jungle babbler	Turdoides striatus	VC
24	Large cuckoo shrike	Coracina macei	UC
25	Pied bushchat	Saxiola caprata	VC
26	Purple rumped sunbird	Nectarinia zeylonica	VC
27	Purple sunbird	Nectarinia asiatica	VC
28	Raven	Corvus corax Linnaeus	UC
29	Red vented bulbul	Pycnonotus cafer	VC
30	Red whiskered bulbul	Pycnnotus jocosus	R
31	White wagtail	Motallica alba Linnaeus	C
32	Yellow breasted babbler	Macronous gularis	UC
33	Black Drongo	Dicrurus macrocercus	VC
34	Common myna	Acridotheres tristis	VC
35	Common wood shrike	Tephrodornis pondiceranius	R
36	Eurasian golden oriole	Oriolus oriolus	R
37	European Starling	Sturnus Vulgaris	UC
38	Pond heron	Ardeola g <mark>rayii</mark>	VC
39	Golden backed wood	Dinopiu <mark>m javane</mark> nse	R
	pecker		2
40	Lesser golden backed	Dinopium benghalense	R
	woodpecker		
41	Rose ringed parakeet	Psittacula krameri	VC
42	Little cormorant	Phalacrocorax Niger	C

Note: VC – Very Common; C – Common; UC - Uncommon; R - Rare



DISCUSSION

The results obtained from the present study showed 42 species of birds belonging to eight orders and 25 families. Tryjanowski (1995) speculated that feeding conditions and the structure of the land surface are two main factors which determine the distribution and number of birds. The flora of Acharya Nagarjuna University campus consists of about 160 families of plants. Hence, it is presumed that the diversified flora in four observation zones provides comfortable shelter, suitable foraging grounds, and protection from predation and hostile atmospheric conditions for these birds. The presence of insects, insect eggs, larvae, and pupae, spiders, frogs, lizards, snakes, rats, and flowers, flower nectar, tender buds, leaves, and fruit buds, among other things, on campus meets the food requirements. Thus, it is assumed that the diversified flora and fauna of the campus make it rich in avian faunal diversity. However, in accordance with the present survey, in recent years, so many trees, dense bushy vegetation, and wetland patches have been cleared for unknown reasons. As a result, many birds associated with the campus have migrated to other areas. This requires thorough scientific monitoring and documentation of habitats to restore the population of birds as they are a proven indicator of environmental quality change and are ecologically and economically important (Chakravarthy and Tejaswi, 1992). The present study limits its scope to species diversity of birds. An attempt should be made to find out the dynamics of the recorded bird community in correlation with that of environmental conditions.

CONCLUSION

A study on the avian diversity of Acharya Nagarjuna University was conducted from June, 2019 to May, 2020. A total of 42 species of birds belonging 8 orders and 25families were observed. The present study reveals that the avian fauna at ANU campus is sufficiently rich in species diversity. Being the first survey in the area 42 bird species was identified. , the present study data provides baseline information for future studies. Further long term studies are suggested to explore more birds and ensure their conservation.

REFERENCES

- 1. Ali, S. (1933a). The Hyderabad State Ornithological Survey. Part 1. Journal of the Bombay Natural History Society 36(2): 356-390.
- 2. Ali, S. (1933b). The Hyderabad State Ornithological Survey. Part 2. Journal of the Bombay Natural History Society 36(3): 707-725.

- 3. Ali, S. (I 933c). The Hyderabad State Ornithological Survey. Part 3. Journal of the Bombay Natural History Society 36(4): 898-419.
- 4. Ali, S. (1934a). The Hyderabad State Ornithological Survey. Part 4. Journal of the Bombay Natural History Society 37(l): 124-142.
- 5. Ali, S. (1934b). The Hyderabad State Ornithological Survey. Part 5. Journal of the Bombay Natural History Society37(2): 425-4:54.
- 6. Ali, S. (1996). The Book of Indian Birds. Revised and Enlarged Edition. The Bombay Natural History Society and Oxford University Press, Mumbai.
- 7. Ali, S. and S.D. Ripley (1983). .4 Pictorial Guide to the Birds of the Indian Subcontinent. Bombay Natural History Society and Oxford University, Press. Mumbai.
- 8. Anon. (1965). The Gazetteer of India -Indian Union. Vol I. Country and People. Publications
 Division. Govt. of India. New Delhi.
- 9. Bates, P.J.J. and D.L. Harrison (1997). Buts of the Indian Subcontinent. Harrison Zoological Museum. Kent. xk-358pp.
- 10. Champion, H.G. and S.K. Seth (1968). A revised survey of Forest types of India, Govt. of India, New Delhi.
- 11. Gaston, A.J. (1973). Methods for estimating bird populations. Journal Bombay Natural History Society 72(2): 272-281.
- 12. Inskipp, T., N. Lindsey and W. Duckworth (1996). An Annotated Checklist of the Birds of the Oriental Region. Oriental Bird Club. United Kingdom.
- 13. Manakadan, R., J.C. Daniel, A.R. Rahmani, M. Inamdar and G. Ugra(1998). Standardized English common names of the birds of the Indian sub continent a proposal. Buceros 3(2): 55.
- 14. Rao, V.V.V. Nagulu, M. Anjaneyulu, B. Srinivasulu, C. Srinivasulu and J. V. R. Rao (1997). Status of avifauna of Rajiv Gandhi National Park. Andhra Pradesh. India, Pavo 35(1&2): 85100.
- Ripley, S.D. (1982). A Synopsis of Birds of India and Pakistan. Bombay Natural History Society.
 Bombay.