ISSN: 2320-2882

IJCRT.ORG



INTERNATIONAL JOURNAL OF CREATIVE RESEARCH THOUGHTS (IJCRT)

An International Open Access, Peer-reviewed, Refereed Journal

COVID-19 CASES OUTBREAK PREDICTION USING SUPERVISED MACHINE LEARNING MODELS

Dr.S.Dhanasekaran, Associate Professor, Department of Computer Science and Engineering, Kalasalingam Academy of Research and Education, Krishnankoil, Tamil Nadu.

A.Tejeswar Reddy, Student, Department of Computer Science and Engineering, Kalasalingam Academy of Research and Education, Krishnankoil, Tamil Nadu.

S.Shahid Basha, Student,Department of Computer Science and Engineering, Kalasalingam Academy of Research and Education,Krishnankoil,Tamil Nadu.

U.Kesava, Student,Department of Computer Science and Engineering, Kalasalingam Academy of Research and Education,Krishnankoil,Tamil Nadu.

ABSTRACT

The entire humankind has been put into the danger by the COVID-19. The assets of probably the most important economies are worried due to the big infectivity and contagiousness of this illness. The ability of ML models to conjecture the number of forthcoming patients influenced by COVID-19 which is by and by considered as a possible danger to humanity. Specifically, four standard learning models, Linear Regression (LR), Support Machine vector (SVM), Exponential Smoothing(ES), Least Absolute Shrinkage and Selection Operator(LASSO) have been utilized in this examination to figure upcoming cases of COVID-19.

Three sorts of expectations are made by every one of the models, for example, the quantity of recently infected cases, the quantity of deaths, and the quantity of recovered But in the can't foresee the precise outcome for the patients. To defeat the issue, Proposed strategy utilizing the Long Short Term Integrated Average (LSTIA) anticipate the quantity of COVID-19 cases in next 30 days ahead and impact of preventive estimates like social seclusion and lockdown on the spread of COVID-19.

1.INTRODUCTION

Coronavirus, the pandemic that is spreading around the world, has uncovered the weakness of human culture to serious irresistible illnesses and the trouble of taking care of this issue in a universally interconnected complex framework. Coronavirus influenced in more than 100 nations during a range of weeks. As an outcome, the whole humanity ought team to overcome the pestilence also as sensibly organize to re-visitation of work and creation as per the genuine circumstance of every district and do topographical danger evaluation. Numerous endeavors are directed to locate an appropriate and quick approach to differentiate tainted patients during a beginning phase. Subsequent to making chest CT sweeps of 21 patients tainted with COVID19 in China, Guan et al found that CT filter examination included respective pneumonic parenchymal ground-glass and consolidative aspiratory opacities, in some cases with an adjusted morphology and a fringe lung dispersion. Thusly, COVID-19 analysis can be spoken to as a picture division issue to remove the principle highlights of the disease.The sickness brought about by the novel Covid, or Coronavirus Disease 2019 (COVID-19) is rapidly spreading internationally. It has contaminated in more than 1,436,000 individuals in more than 200 nations.

EXPONENTIAL SMOOTHING

Exponential smoothing may be a rule of thumb technique for smoothing statistic data using the exponential window function. Whereas within the simple moving average the past observations are weighted equally, exponential functions are wont to assign exponentially decreasing weights over time. It is an easily learned and simply applied procedure for creating some determination supported prior assumptions by the user, like seasonality. Exponential smoothing is usually used for analysis of time-series data. Exponential smoothing is one among many window functions commonly applied to smooth data in signal processing, acting as low-pass filters to get rid of high-frequency noise. time-arrangement information.

This method is preceded by Poisson's use of recursive exponential window functions in convolutions from the 19th century, also as Kolmogorov and Zurbenko's use of recursive moving averages from their studies of turbulence. There is no formally correct procedure for choosing alpha. Sometimes the statistician's judgment is employed to settle on an appropriate factor. Alternatively, a statistical technique may be used to optimize the value of alpha.

FUTURE FORECASTING

Forecasting is that the way of creating predictions of the longer term supported past and present data and most ordinarily by analysis of trends. An ordinary model may be assessment of some factor of interest at some predefined future date. Forecast is a comparative, however more broad term. Both may allude to formal factual strategies utilizing time arrangement, crosssectional or longitudinal information, or on the other hand to less formal critical techniques. Utilization can contrast between regions of use: for instance, in hydrology the expressions "gauge" and "anticipating" are here and there held for appraisals of qualities at certain particular future occasions, while the expression "forecast" is utilized for more broad assessments, for example, the occasions floods will happen over a significant stretch.

S<mark>UPE</mark>RVISED <mark>MACHINE</mark> LEARNING

Supervised learning is the AI assignment of learning a capacity that maps a contribution to a yield dependent on model information yield sets. It construes a capacity from named preparing information comprising of a bunch of preparing models. In regulated learning, every model is a couple comprising of an info object (commonly a vector) and an ideal vield esteem (additionally called the administrative sign). A regulated learning calculation breaks down the preparation information and produces a construed work, which may be utilized for planning new models. An ideal situation will take into consideration the calculation to accurately decide the category marks for concealed occurrences. The equal assignment in human and creature neuroscience is usually alluded to as idea learning.

2.LITERATURE REVIEW

Alaa A. R. Alsaeedy and Edwin K. P. Chong et al., has proposed in this paper motivation behind this article is to acquaint another methodology with recognize zones with high human thickness and portability, which are in danger of spreading COVID-19. Swarmed districts with effectively moving individuals (called in peril areas) are helpless to spreading the sickness, particularly within the event that they contain asymptomatic contaminated individuals along side sound individuals. Strategies:. Since basically everybody conveys cell phones (called client gear (UE)), these fill in as alwayson human trackers. All the more explicitly, the higher the number and versatility of UEs, the higher the number and portability of individuals. As per an ongoing report, SARS-CoV-2 can live noticeable all around for as long as three hours (staying suitable in vaporizers), breathed out by tainted individuals while talking, hacking, or in any event, breathing, if suggestive . We are especially worried about things where infectious individuals are available in regions with numerous other ceaselessly versatile people.[1] Richard f. Singe, nicolás velásquez et al., has proposed during this paper ahuge measure of conceivably perilous COVID-19 falsehood is seeming on the online . Here we use AI to guage COVID-19 substance among online rivals of foundation wellbeing direction, specifically immunizations ("against vax"). we discover that the counter vax network is build up a less engaged discussion around COVID-19 than its partner, the supportive of inoculation ("favorable to vax") network. Notwithstanding, the counter vax network displays a more extensive scope of "flavors" of COVID-19 points, and thus can interest a more extensive cross-part of individuals trying to find COVID-19 direction on the online, for instance people careful about an obligatory optimized COVID-19 immunization or those trying to find elective cures. We give an unthinking model that deciphers these outcomes and will help in surveying the conceivable adequacy of intercession techniques. Our methodology is flexible and henceforth handles the dire issue confronting webbased media foundation of examining colossal volumes of online wellbeing deception and disinformation. [2].

Shaoping hu, yuan gao et al., has proposed during this paper A flare-up of a completely unique Covid illness (i.e., COVID-19) has been recorded in Wuhan, China since late December 2019, which therefore got pandemic round the globe. In spite of the very fact that COVID-19 is an intensely treated infection, it can likewise be deadly with a danger of casualty of 4.03% in China and therefore the most elevated of 13.04% in Algeria and 12.67% Italy (as of eighth April 2020). during this investigation, we propose a pitifully administered profound learning methodology for recognizing and arranging COVID-19 contamination from CT pictures. The proposed strategy can limit the prerequisites of manual marking of CT pictures yet have the choice to accumulate exact disease identification and recognize COVID-19 from non-COVID-19 cases. [3].

Yan Zhang, Yingbing L et al., has proposed during this paper Corona Virus Disease 2019(COVID-19) cases in Wuhan were cleared, and therefore the plague circumstance was essentially controlled. Such open security irresistible sickness incorporates impacts incredible tension on the general public economy. As of now, a couple of nations and areas on the earth are so far in scourge circumstance, and there's an earnest got to pass judgment on the contamination circumstance and travel danger within the district. The examination found that the danger level in additional established areas was tons above in additional current areas; the populace thickness was the most determinant of disease; the number of metropolitan individuals drooped to 37% of that in common occasions as per Tencent information after the "city conclusion"; The model this paper utilized depicts the central point in characterizing generally safe territories and high-hazard regions, and offers proposals and appraisal from a topographical viewpoint to battle COVID-19, hence introducing extraordinary commonsense value[4].

Mohamed Abdel-Basset, Reda Mohamed et al., has proposed during this paper numerous nations are tested by the clinical assets needed for COVID-19 location which needs the development of an ease, quick instrument to differentiate and analyze the infection adequately for an enormous quantities of tests. Albeit a chest X-Ray examine may be a helpful competitor instrument the photographs produced by the sweeps should be broke down precisely and rapidly if huge quantities of tests are to be handled. Coronavirus causes two-sided aspiratory parenchymal ground-glass and consolidative pneumonic opacities, sometimes with an adjusted morphology and a fringe lung conveyance. during this work, we shall extricate quickly from chest X-Ray pictures the comparable little districts which will contain the distinguishing highlights of COVID-19.[5].

3. METHODOLOGY

Machine learning techniques find yourself being powerful for expectation thanks to naturally separating pertinent highlights from the preparation tests, taking care of the initiation from the hobby venture as contribution for the present time step and organizations self-associations. As indicated by the aftereffects of the model investigation, we accept that the crisis intercession estimates embraced within the beginning phase of the scourge, for instance, obstructing, limiting the progression of people, and expanding the assistance , had an important controlling impact on the primary spread of the plague. it's a particularly viable avoidance and therapy strategy to stay on expanding interest in several clinical assets to ensure that speculated patients are often analyzed and treated during a convenient way. The pestilence drifts long transient Integrated Average (LSTIA) of were first fitted and examined to demonstrate the legitimacy of the present numerical models. The outcomes were then wont to fit and examine the circumstance of COVID-19. The forecast consequences of three distinctive numerical models are diverse for various boundaries and in various locales. The forecast got by the proposed strategy for various parts (number of positive cases recuperated number of cases, then on) are going to be precise inside a selected reach and can be a valuable apparatus for overseers and wellbeing authorities.

DATA

The information data incorporates the combined affirmed cases, the entire number of passings, recently affirmed cases, and therefore the total number of relieved cases areas. We likewise utilized the knowledge on the continued conclusions in South Korea , Iran, and Italy, it incorporates the knowledge , and here, the knowledge comes from authentic warnings from different countries. All information are from the daily case report and therefore the update recurrence of data is at some point .

ESTIMATION PROCESS

In various control organizes, the essential proliferation number changes enormously and it influences the facility of control straightforwardly. Moreover, the brooding time of the infection influences the speed of transmission straightforwardly. These two boundaries should be assessed. Current writing shows that the uncontrolled Basic generation. Along these lines, we picked the valuation home in the relating range. For the controlled Basic propagation number, the scope of valuation was chosen within the scope of [0, 1.5].

DATA-DRIVEN METHODS TO PREDICT COVID-19

The subsequent plot demonstrating the entire number of affirmed cases, the noticed information is that the information utilized for preparing purposes, official information (green line) shows the official information accessible and estimated information demonstrates the gauge of an absolute number of affirmed cases. From this diagram, it's seen that the estimated number of complete affirmed positive cases intently coordinates with the accessible authority information.

DATA PRE PROCESSING

Data Pre-processing is a technique that is used to convert the given raw data into a clean data set. The dataset is often incomplete, inconsistent, and/or lacking in certain behaviours or trends, and is likely to contain many errors.

The dataset is frequently changed, conflicting, and additionally ailing in specific practices or drifts, and is probably going to contain numerous mistakes. Data Preprocessing is a proven technique for handling such issues.

PREDICTION OF ACCURACY

This strategy is appropriate to utilize prescient neural organizations or trademark information as such disease occasion or nonoccasion binomial impacts. The expectation exactness of different estimations can be utilized for various purposes. They incorporate the rate at which ordinary (non-anticipated expectation accurately predicts affectability (non-irresistible (anticipated sickness), exactness level of anticipated pattern), positive prescient worth, negative prescient worth (effectively anticipated contamination rate is)), the proportion is Expected forecasts are a proportion of the probability that the expansion in the whole cycle surpasses the precision of the person.

CLASSIFICATION

The arrangement method predicts the objective class for every informational index point. With the assistance of the characterization approach, a danger factor can be related with patients by examining their examples of infections.

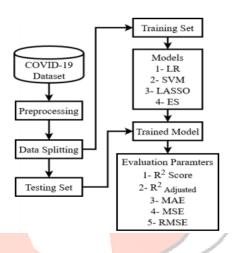
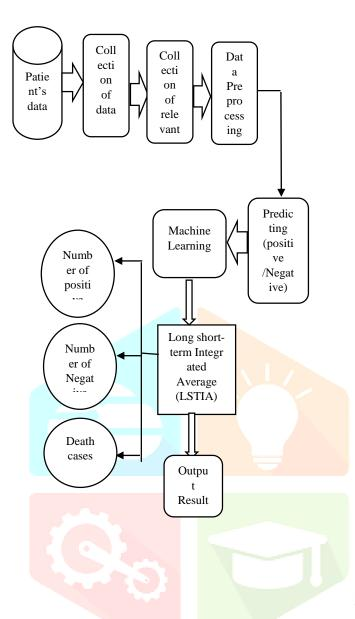


Figure 1 : Proposed Workflow

4.RESULTS

To build up a framework for the future determining of the quantity of cases influenced by COVID-19 utilizing AI techniques. The dataset utilized for the examination contains data about the day by day reports of the quantity of recently contaminated cases, the quantity of recuperations, and the quantity of passings because of COVID-19 around the world. As the demise rate and affirmed cases are expanding step by step which is a disturbing circumstance for the world. The quantity of individuals who can be influenced by the COVID-19 pandemic in various nations of the world isn't notable.

Fig 2: Overall System Flow Diagram



This examination is an endeavor to figure the quantity of individuals that can be influenced as far as new contaminat This examination is an endeavor to figure the quantity of individuals that can be influenced as far as new contaminated cases and passing's including the quantity of anticipated recuperations for the forthcoming 10 days. Four AI models LR, LASSO, SVM, and ES have been utilized to foresee the quantity of recently contaminated cases, the quantity of passing's, and the quantity of recoveries. The plots of affirmed cases, passing's, and recuperations on the initial four sheets followed by the plot of genuine real circumstance accumulated from the

information reports of the examining time of the examination in the fifth sheet. The outcomes in the diagrams show that the ML models utilized in this examination befit the estimating task making the route towards the convenience of the investigation and future exploration of the comparative nature.

ed cases and passing's including the quantity of anticipated recuperations for the forthcoming 10 days. Four AI models LR, LASSO, SVM, and ES have been utilized to foresee the quantity of recently contaminated cases, the quantity of passing's, and the quantity of recoveries. The plots of affirmed cases, passing's, and recuperations on the initial four sheets followed by the plot of genuine circumstance accumulated from the real information reports of the examining time of the examination in the fifth sheet. The outcomes in the diagrams show that the ML models utilized in this examination befit the estimating task making the route towards the convenience of the investigation and future exploration of the comparative nature.

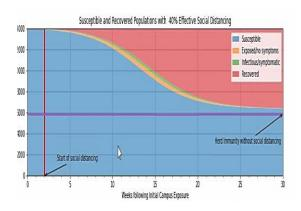
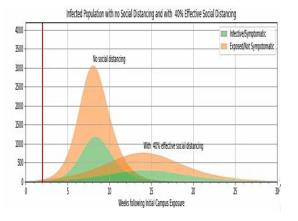


Fig 3 : Susceptable And Recovered Population

Fig 4::Infected Population With No Social Distancing



5.CONCLUSION AND FUTURE WORK

Information driven anticipating/assessment strategy has been utilized to gauge the conceivable number of positive instances of COVID-19 in India for the following 30 days. The quantity of recuperated cases, Long Short Term Integrated Average (LSTIA) day by day certain cases, and expired cases has likewise been assessed by utilizing and bend fitting. The impact of forestalling measures as social detachment and lockdown has likewise been seen which shows that by these preventive measures, the spread of the infection can be decreased essentially. Despite the fact that this strategy regularly requires adequate information to help it, in the beginning phases of pestilence transmission, this technique can in any case be utilized to all the more precisely anticipate the pointers of plague transmission for the time being, to give mediation control at all degrees of the offices and strategy usage gives momentary crisis counteraction programs. The forecast consequences of three diverse numerical models

- 19 Infection Detection and Classification from CT Images. IEEE Access, 1–1.
- Zhang, Y., Li, Y., Yang, B., Zheng, X., and Chen, M. (2020). Danger Assessment of COVID-19 Based On Multisource Data from a Geographical View. IEEE Access, 1–1.

are distinctive for various boundaries and in various districts. By and large, the fitting impact of Logistic model might be the best among the three models.

As a rule we induce that model desires according to the current circumstance are correct which may be valuable to understand the impending situation. The assessment figures thusly can moreover be of exceptional help for the experts to take fortunate exercises what's more, make decisions to contain the COVID-19 crisis. This examination will be redesigned diligently later on course, next we mean to explore the figure theory using the revived dataset and use the most careful and appropriate ML systems for assessing. Consistent live assessing will be one of the basic focuses in our future work.

REFERENCE

- Alsaeedy, A. A. R., and Chong, E. (2020). Identifying Regions at Risk for Spreading COVID-19 Using Existing Cellular Wireless Network Functionalities. IEEE Open Journal of Engineering in Medicine and Biology, 1–1.
- Sear, R. F., Velasquez, N., Leahy, R., Restrepo, N. J., El Oud, S., Gabriel, N., ... Johnson, N. F. (2020). Measuring COVID-19 substance in the online wellbeing assessment war utilizing AI. IEEE Access, 1–1.
- Hu, S., Gao, Y., Niu, Z., Jiang, Y., Li, L., Xiao,
 X. ... Yang, G. (2020). Feebly Supervised
 Deep Learning for COVID-
- Abdel-Basset, M., Mohamed, R., Elhoseny, M., Chakrabortty, R. K., and Ryan, M. (2020). A half and half COVID-19 recognition model utilizing an improved marine hunter's calculation and a positioning based variety decrease methodology. IEEE Access, 1–1.

- F. Petropoulos and S. Makridakis, "Determining the novel Covid Coronavirus," Plos one, vol. 15, no. 3, p. e0231236, 2020.
- G. Grasselli, A. Pesenti, and M. Cecconi, "Basic consideration use for the Coronavirus flare-up in lombardy,
- 9. italy: early experience and estimate during a crisis reaction," Jama, 2020.
- C. P. E. R. E. Novel et al., "The epidemiological attributes of a flare-up of 2019 novel Covid sicknesses (Coronavirus) in china," Zhonghua liu xing bing xue za zhi= Zhonghua liuxingbingxue zazhi, vol. 41, no. 2, p. 145, 2020.
- Y. Grushka-Cockayne and V. R. R. Jose, "Consolidating expectation spans in the m4 rivalry," International Journal of Forecasting, vol. 36, no. 1, pp. 178–185, 2020.
- 12. N. C. Mediaite. Harvard educator sounds caution on 'likely' Covid pandemic: 40% to 70% of world could be contaminated for the current year. Gotten to on 2020.02.18. [Online]. Accessible:https://www.mediaite.com/news/harva rdprofessor-sounds-alert on-likely-Covid pandemic-40-to-70-ofworld-could-be-tainted for the current year.

AUTHORS PROFILE

Dr.S.Dhanasekaran, Associate Professor, Department of Computer Science and Engineering,Kalasalingam Academy of Research and Education, Krishnankoil,Tamil Nadu.

A.Tejeswar Reddy, Student,Department of Computer Science and Engineering, Kalasalingam Academy of Research and Education,Krishnankoil,Tamil Nadu.

S.Shahid Basha, Student,Department of Computer Science and Engineering, Kalasalingam Academy of Research and Education,Krishnankoil,Tamil Nadu. U. Kesava, Student, Department of Computer Science and Engineering, Kalasalingam Academy of Research and Education, Krishnankoil, Tamil Nadu.

