ISSN: 2320-2882

IJCRT.ORG



INTERNATIONAL JOURNAL OF CREATIVE RESEARCH THOUGHTS (IJCRT)

An International Open Access, Peer-reviewed, Refereed Journal

Performance Analysis Of Ci Engines Using Biodiesel Derived From Waste Cooking Oil And Its Blends With Diesel

Tejaswita Kajale¹, Prof. Dr. Abhay Pawar²,

¹Research student ²Research Guide, JSPM'S Rajarshi Shahu College of Engineering, Tathawade, Pune-33.

Abstract :- Fast development of human population and the comfort zones by utilizing more automobile vehicles, Industrial equipment driven by fossil fuel and also agriculture equipment leads more depend and energy sources. Waste cooking oil (WCO) has significant potential as the raw material for biodiesel production. Biodiesel is environmental friendly clean and non-toxic in nature is because a more advantages to use as substitute in CI engine and also it is one of kind of major renewable energy sources. Biodiesel reduce emission of Carbon Monoxide, Hydrocarbon and Particulate Matter in the exhaust gas. Biodiesel can extract by transesterification of Waste Cooking Oil and methanol with KOH catalysts at 650 ^oC. The expense of waste cooking oil is approximately Rs.55 per liters and after transesterification the price is just about nearly double of oil. The yield from waste cooking oil WCO is approximately 85 %. This implies that from 25 litres of Waste Cooking oil (WCO) the biodiesel produced was approximately 22 litres.

In this work we are focused to use cooking oil as a feed stock of biodiesel. This minimize the cost of production and help in environmental issue and also help in reduce the effect of human health as cancer, skin allergies etc. The main interest is to produced biofuel from waste cooking oil and find the properties of extracted biodiesel. Properties of waste cooking oil such as viscosity, density, carbon residue free fatty acid, kinematic viscosity as well as for diesel can be studied. The biodiesel and their combinations were analyzed for their kinematic viscosity, density, specific gravity, flash point, fire point and various other parameters as per standard methods. The experimental results unveiled that the production of biodiesel from waste cooking oil is achievable. The work shows that Waste Cooking Oil (WCO) can be successfully utilized in CI Engine as Biodiesel.

Keywords :- Biodiesel, Waste cooking oil, Transesterification, CI Engine, Diesel.

INTRODUCTION

Now-a days we are facing many problems like energy sustainability, environmental problems and increasing the price of fuels like coal, petrol, diesel. Conventional fuels pollulates air and also they emits sulfur dioxides, carbon dioxides, hazardous gases and also particulate matter. These hazardous gases and particulate matters affects on human health. To face the above problem the challenges in the energy sector it is necessary to utilize the alternative fuels and renewable sources of energy. [1-7]. In the last decade transport sector has considerably increased the consumption of fuels about 61.5 % of the total fuel [8]. Recent research expects that the amount of petrol in the world can be used merely for next 46 years. Hence, interest in research for an effective substitute for petroleum diesel is increasing [9]. Currently, India produces only 30% of the total petroleum fuels required for its consumption and the remaining 70% is imported, which costs about Rs. 80,0000 million per year. Therefore the use of alternative fuels and renewable sources of energy such as biodiesel. Biodiesel is a renewable, clean and environmentally friendly fuel derived from vegetable oils and animal fats [10]. The main advantage of biodiesel synthesis over nonedible oil source is due to their high free fatty acid content [11]. Instead of using virgin vegetable oil, waste cooking oil can be used as raw material for biodiesel production [12]. In most of hotels, restaurants, and in other food industries, the waste cooking oil is either simply discharged into the river or dumped into the land. Inspite of this, the waste cooking oil can be used effectively for the biodiesel synthesis. Biodiesel production from waste cooking oil is found to be economically feasible method [13].

Waste Cooking Oil (WCO) has significant potential as the raw material or starting substance for biodiesel production. Waste cooking oils (WCOs) is the cheapest source. The use of WCOs, as a secondary raw material, provides the additional advantage to reduce the disposal concerns [14]. The amount of cooking oil produced every year is immense, over 15 million of tons, which, if converted, can satisfy to a large extent the world demand of biodiesel [15]. The production of biodiesel from WCOs allows for a 21% in crude oil saving and 96% in fossil energy saving [16]. Each kilogram of WCOs can be converted into biodiesel with very high yields. Waste cooking oil can be converted to biodiesel because the chemical composition contains free fatty acids (FFA) and it is reacted with alcohol in presence of alkali using simple technology will becomess biodiesel [17].

On the other hand, the use of WCOs is challenging, as they basically contain free fatty acid (FFA) and water which make them unsuitable for homogeneous alkaline transesterification catalysis. The typical alkaline catalysts, such as sodium hydroxide (NaOH) and potassium methoxide (KOCH₃) [18], incur in saponification reaction in the presence of water [19-21]. Biodiesel production by transesterification reaction can be catalyzed with alkali, acidic or enzymatic catalyst. Alkali and acid transesterification processes require less reaction time with reduced processing costs as compared to the enzyme catalyst process [22,23]. The study has synthesized biodiesel from used cooking oil with the trans-esterification process [24]. In this study biodiesel was made from used cooking oil and methanol using the transesterification method using KOH catalyst. As for the selection of used cooking oil as a raw material for making biodiesel, in addition to being easy to obtain and the price is low

also to utilize used cooking oil which is usually disposed of to be a useful product [25]. It is evident that mixing of 5% of biodiesel fuel to the present diesel fuel can save Rs.40, 000 million per year [26]. Biodiesel can also be blended with mineral oil [27]. Even the wastes (byproducts) generated from biodiesel production can be used for power production [28]. Performance analysis of biodiesel derived from waste cooking oil on four stroke CI engine was studied [29-30].

MATERIALS :-

WCO is collected by stakeholders and processed for reusing it for the production of biodiesel as well as electricity. The blends used in the research work are of 20 % diesel and 80 % WCO(B80), 40% diesel and 60 % WCO (B60), 60 % diesel and 40 % WCO (B40) and, 80% diesel and 20 % WCO (B20) by volume. Also diesel and pure WCO (B100) is considered as a fuel for the experiment. The photo image of WCO and its blends are taken. The color of the fuel becomes dark as the percentage of biodiesel is increased in the blend. Below table shows the fuel properties of bio-diesel determined as per standards. The viscosity of the diesel and biodiesel blended fuel increases as the percentage of biodiesel is increased in the blend.

Properties		Testing method	Diesel	B10	B20	B30	B40	B50	Bio- Diesel
Cloud Point (deg	g C)	ASTM D 2500 2017 a	6	5	3	2	1	÷	-5
Density at 150 C	C (kg/m3)	ASTM D 4052 2016	835.6	842.7	849.9	857	864.1	871.3	906.9
Kinematic Viscosity at 40 °C (cSt)		ASTM D 7042 2016	2.375	2.968	3.561	4.154	4.747	5.341	8.307
Gross Calorific (KJ/Kg)	c Value	IS 1448 (P 6) 2013	40711	39308	37929	36572	35238	33924	27678
Ash content (% b	by Wt.)	IS 1448 (P 4) 2013	Nil	Nil	Nil	Nil	Nil	Nil	Nil
Flash Point (Abe	el) (deg c)	IS 1448 (P 20) 2013	43.5	46.4	49	52.3	55	58.2	73

PROPERTIES OF FUEL

EXPERIMENTAL SETUP DETAILS

Engine	Type - single cylinder, four stroke Diesel, water cooled,
	rated power 3.5 kW at 1500 rpm, stroke 110 mm, bore
	87.5 mm. 661 cc, CR 17.5, Modified to VCR engine
	CR range 12 to 18
-	
Dynamometer	Type eddy current, water cooled, with loading unit
Piezo sensor	Range 5000 psi, with low noise cable
Crank angle sensor	Resolution 1 Deg, Speed 5500 RPM with TDC pulse.
Data acquisition device	NI USB-6210, 16-bit, 250kS/s.
Piezo powering unit	Make-Cuadra, Model AX-409.
Temperature sensor	Type RTD, PT100 and Thermocouple, Type K
Temperature transmitter	Type two wire, Input RTD PT100, Range 0–100 Deg
	C, Output 4–20 mA and Type two wire, Input
	Thermocouple, Range 0–1200 Deg C, Output 4–20 mA
Load indicator	Digital, Range 0-50 Kg, Supply 230VAC
Load sensor	Load cell, type strain gauge, range 0-50 Kg
Fuel flow transmitter	DP transmitter, Range 0-500 mm WC
Air flow transmitter	Pressure transmitter, Range (-) 250 mm WC
Software	—EnginesoftLVI Engine performance analysis software
Rotameter	Engine cooling 40-400 LPH; Calorimeter 25-250 LPH

Exhaust gas analyser	Make – Indus Scientific, Five gas analyser
Smoke meter	Make – Indus Scientific, Range – 0 to 100% HSU

Set up under test is VCR having 3.5 HP @ 1500 Rpm, One Cylinder, Four Stroke, Constant Speed, Water Cooled, Diesel Engine

For Compression ratio 18 Load : 0, 4, 8 kg

Observation Data:

Speed rpm	Load kg	Comp	T1 deg C	T2 deg C	T3 deg C	T4 deg C
		Ratio				
1577.00	0.30	18.00	29.79	35.02	29.79	31.18
1548.00	4.37	18.00	31.78	38.63	31.78	33.94
1524.00	8.32	18.00	33.06	41.07	33.06	36.33

T5 deg C	T6 deg C	Air mmWC	Fuel cc/min	WFlow Eng	WFlow Cal lph
				lph	
144.53	103.22	63.95	9.94	300.00	75.00
207.53	150.02	60.44	13.63	300.00	75.00
254.08	184.32	69.01	16.47	300.00	75.00

For Compression ratio 17 Load : 0, 4, 8 kg

Observation Data:

Speed rpm	Load kg	Comp Ratio	T1 deg C	T2 deg C	T3 deg C	T4 deg C
1570.00	0.30	17.00	36.44	41.86	36.44	38.77
1545.00	4.37	17.00	37.18	43.69	37.18	39.86
1520.00	8.27	17.00	38.19	45.53	38.19	41.66

© 2023 IJCRT | Volume 11, Issue 2 February 2023 | ISSN: 2320-2882

T5 deg C	T6 deg C	Air mmWC	Fuel	WFlow Eng	W Flow
			cc/min	lph	Cal lph
174.01	133.85	73.25	8.21	300.00	75.00
220.53	161.61	71.02	12.85	300.00	75.00
268.28	196.32	57.15	16.14	300.00	75.00

Result Data:

Torque	BP Kw	FP Kw	IP Kw	BMEP	IMEP	BTHE	ITHE %	MechEf
Nm				bar	bar	%		f %
0.54	0.09	4.46	4.55	0.10	5.38	1.86	95.32	1.95
7.94	1.28	2.97	4.25	1.51	5.19	17.20	56.97	30.19
15.00	2.39	1.27	3.66	2.85	3.99	25.47	39.00	65.30

Air		Fuel	SFC	<mark>VOLE</mark>	A/F	HBP %	HGas %	HJW %	RAD %
Flow		Flow	Kg/Kw-	%				-	
kg/hr		kg/hr	Hr					2	
27.87	7	0.41	4.61	76.21	68.18	1.86	26.64	3 <mark>9.61</mark>	31.89
27.45	5	0.64	0.50	76.26	42.89	17.2 <mark>0</mark>	22.25	30.43	30.13
24.62	2	0.80	0.34	69.53	30.63	25.4 <mark>7</mark>	19.99	27.33	27.21
								- L 1	*

For Compression ratio 16

Load : 0 , 4, 8 kg

Observation Data:

Speed rpm	Load kg	Comp	T1 deg C	T2 deg C	T3 deg C	T4 deg C
		Ratio				
1569.00	0.30	16.00	40.16	45.29	40.16	42.31
1547.00	4.28	16.00	40.84	47.03	40.84	43.37
1518.00	8.27	16.00	41.71	48.97	41.71	45.01

© 2023 IJCRT | Volume 11, Issue 2 February 2023 | ISSN: 2320-2882

T5 deg C	T6 deg C	Air mmWC	Fuel	W Flow	W Flow Cal
			cc/min	Eng lph	lph
174.45	135.30	62.25	7.69	300.00	75.00
223.29	164.58	70.95	12.32	300.00	75.00
267.63	195.42	68.41	16.08	300.00	75.00

Result Data:

Torque	BP Kw	FP Kw	IP Kw	BMEP	IMEP	BTHE	ITHE %	MechEf
Nm				bar	bar	%		f %
0.54	0.09	2.18	2.27	0.10	2.63	1.99	50.85	3.91
7.77	1.26	1.63	2.89	1.48	3.52	17.59	40.31	43.63
15.01	2.39	0.31	2.70	2.85	3.47	25.56	28.86	88.56

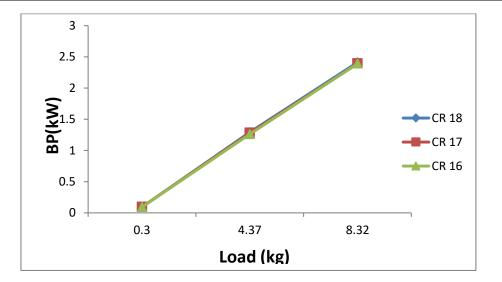
	P 1	and	LIGIT	4 (22)	UTD D of	HIG N		
Air	Fuel	SFC	VOLE	A/F	HBP %	HGas %	HJW %	RAD %
Flow	Flow	Kg/Kw-	%					
kg/hr	kg/hr	Hr					2	
25.69	0.38	4.31	70.30	67.13	1.99	26.31	4 <mark>0.08</mark>	31.62
27.43	0.61	0.49	76.12	44.71	17.5 <mark>9</mark>	23.50	30.17	28.75
26.93	0.80	0.34	76.17	33.65	25.5 <mark>6</mark>	21.83	27.10	25.51
							10	

RESULTS AND DISCUSSION

Graphs of various engine performance parameters and emission parameters for different Compression Ratios and Load for Biodiesel are drawn below.

Brake Power:

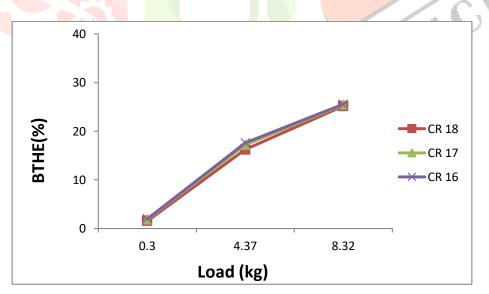
For various load and compression ratio, from the graph it is seen that the brake power increases. As we know that the engine efficiency depends upon the brake power and it is directly proportional to the brake power, so for compression ratio 16,17,18 there is no much difference in brake power



Graph 1: Load verses Brake Power(BP)

Brake Thermal Efficiency (BTHE):

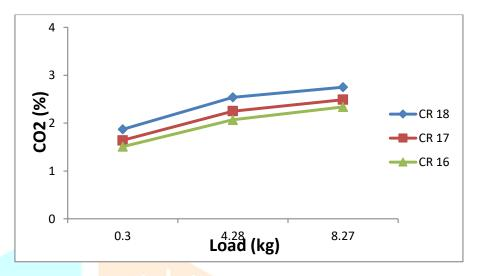
The graph s1hows the relation between the load(kg) and break thermal efficiency. We know that the brake thermal efficiency is increases when the load on the engine increases. Also by changing the compression ratio the value of thermal efficiency increases.



Graph 2: Load verses Brake Thermal Efficiency(BTHE)

CO₂ Emission:

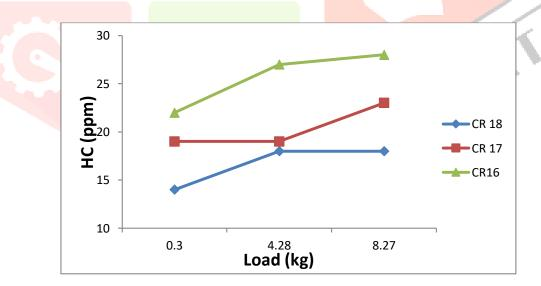
The graph shows that relationship between the CO_2 emission and the load on the engine. When the load on the engine increases then CO_2 emission produced by engine is also get increased.



Graph 3 : Load verses CO₂ Emissions

HC Emission

HC emission is significance of incomplete combustion of operation as seen from graph. HC emission with biodiesel is more due to high viscosity and density of fuel.



Graph 4: Load verses HC Emission

REFERENCES

[1] M. Thirumarimurugan, V. M. Sivakumar, A. Merly Xavier, D. Prabhakaran, and T. Kannadasan;;International Journal of Bioscience, Biochemistry and Bioinformatics, Vol. 2, No. 6, November 2012.

[2] Nabanita Banerjee, RiticaRamakrishnana, TusharJash; Energy Procedia 54 (2014) 161 – 165.

[3] WanodyaAsriKawentara and AriefBudimanb; Energy Procedia 32 (2013) 190 – 199.

[4] Wail M. Adaileh and Khaled S. AlQdah ; Energy Procedia 18 (2012) 1317 – 1334.

[5] Muhammad Farooq, AnitaRamli b, Abdul Naeemc; Renewable Energy 76 (2015) 362e368.

[6] Colin J. Stacy, Cory A. Melick, Richard A. Cairneross; Fuel Processing Technology 124 (2014) 70–77.

[7] Md. Hasan Ali, Mohammad Mashud, Md. RowsonozzamanRubel, Rakibul Hossain Ahmad ; Procedia Engineering 56 (2013) 625 – 630.

[8] Maurizio Carlinia, Sonia Castelluccib, Silvia Cocchia; Energy Procedia 45 (2014) 198 – 206.

[9] A Sunthitikawinsakul and N. Sangatith; Procedia Engineering 32 (2012) 219 – 224.

[10] Meka P.K., Tripathi V., Singh R.P., Synthesis of biodiesel fuel from safflower oil using various reaction parameters. J. Oleo Sci, 2007, 56, 9-12.

[11] G. E. Diwani, N. K. Attia, and S. I. Hawash, "Development and evaluation of biodiesel fuel and by-products from jatropha oil," *International Journal of Environmental Science and Technology*, vol. 6, no. 2, pp. 219–224, 2009.

View at:

[12] M. Canakci, "The potential of restaurant waste lipids as biodiesel feedstocks," *Bioresource Technology*, vol. 98, no. 1, pp. 183–190, 2007.

[13] B. Supple, R. Howard-Hildige, E. Gonzalez-Gomez, and J. J. Leahy, "The effect of steam treating waste cooking oil on the yield of methyl ester," *Journal of the American Oil Chemists' Society*, vol. 79, no. 2, pp. 175–178, 2002.

[14] Yan J., Zheng X., Li S., A novel and robust recombinant *Pichia pastoris* yeast whole cell biocatalyst with intracellular over expression of a *Thermomyces lanuginosus* lipase: Preparation, characterization and application in biodiesel production. Bioresour. Technol., 2014, 151, 43-48.

[15] Lopresto C., Naccarato S., Albo L., De Paola M., Chakraborty S., Curcio S., et al., Enzymatic transesterification of waste vegetable oil to produce biodiesel. Ecotoxicol. Environ. Saf., 2015, 121, 229-235.

[16] Bobadilla M.C., Lorza R.L., García R.E., Gómez F.S., González E.P.V., An Improvement in Biodiesel Production from Waste Cooking Oil by Applying Thought Multi-Response Surface Methodology Using Desirability Functions. Energies, 2017, 10, 130.

[17] S. Suroso., "Efektifitas Pemanfaatan Minyak Goreng Bekas (Minyak Jelantah) Menjadi Biosolar Sebagai Bahan Bakar Alternatif Dikota Surakarta", J. Autindo, Vol.1.Nomor 3, 2016

[18] Shahid E.M., Jamal Y., Production of biodiesel: A technical review. Renew. Sustain. Energy Rev., 2011, 15, 4732-4745.

[19] Kulkarni M.G., Dalai A.K., Waste cooking oil an economical source for biodiesel: A review. Ind. Eng. Chem. Res., 2006, 45, 2901-2913.

[20] Ghadge S.V., Raheman H., Process optimization for biodiesel production from mahua *Madhuca indica* oil using response surface methodology. Bioresour. Technol., 2006, 97, 379-384.

[21] Enweremadu C.C., Barawa M.M., Technical aspects of production and analysis of biodiesel from used cooking oil – A review. Renew. Sustain. Energy Rev., 2009, 13, 2205-2224.

[22] Ranganathan S.V., Narasimhan S.L., Muthukumar K., An overview of enzymatic production of biodiesel.Bioresour. Technol., 2008, 99, 3975-3981.

[23] M.P.Dorado, E.Ballesteros, F.J.Lopez and Mittelbach, "Optimization of Alkali-Catalyzed Transesterification of Brassica Carinate Oil for Biodiesel Production", Energy Fuels, Vo.18, No.1, pp.77-83,2004

[24] P.D. Patil., V.G. Gude., H.K.Reddy., T. Muppaneni., S.Deng, "Biodiesel Production from waste Cooking Oil Using Sulfuric Acid and Microwave Irradiation Processes", J. of Environmental Protection, Vol.3. pp.107113,2012

[25] M.D. Solikhah., Paryanto, I., Barus, B.R., "Efek Kualitas Minyak Jelantah terhadap Harga Proses Produksi dan Kualitas Biodiesel", Prosiding Seminar Nasional Teknik Kimia IndonesiaSNTKI, Bandung. 2009.

[26]] Encinar, Jose. M., "Preparation and Properties of Biodiesel from Cynara Carduncus L.Oil", Industrial and Engineering Chemistry Research, Vol. 38., No.8, pp 2927–2931, 1999.

[27] B. Rice, A. Fröhlich, and R. Leonard, "Bio-diesel production from camelina oil, waste cooking oil and tallow," *The Science of Farming and Food*, 1998. View at: Google Scholar

[28] Y. Feng, Q. Yang, X. Wang, Y. Liu, H. Lee, and N. Ren, "Treatment of biodiesel production wastes with simultaneous electricity generation using a single-chamber microbial fuel cell," *Bioresource Technology*, vol. 102, no. 1, pp. 411–415, 2011.

View at: Publisher Site | Google Scholar

[29]K. NanthaGopal ,Arindam Pal , Sumit Sharma , CharanSamanchi , K. Sathyanarayanan , T. Elango ; Alexandria Engineering Journal (2014) 53, 281–287.

[30] M.N. Pavan Kumar, A.R.Annigeri, S.S. Gowreesh, J.S. Srikanta Murthy, Performance analysis of biodiesel derived from waste cooking oil on four stroke CI engine, Internationa Journal of engineering and Technology, Vol 6)* August 2017.

