ISSN: 2320-2882

IJCRT.ORG



INTERNATIONAL JOURNAL OF CREATIVE RESEARCH THOUGHTS (IJCRT)

An International Open Access, Peer-reviewed, Refereed Journal

The review on synthetic study of hydrazine derivatives and their pharmacological activities

Ms. Ashwini D. Tembhare Dr. Dinesh chaple, Mr. Datta Avhad,

Department of Pharmaceutical Chemistry, Priyadarshini J. L. College Of Pharmacy, Electronic zone, Hingna road, Nagpur-440016 Department of Pharmaceutical Chemistry, Priyadarshini J. L. College of Pharmacy, Electronic zone, Hingna Road, Nagpur-440016

Abstract-

Hydrazine's and their derivatives have found many technical and commercial applications and this is reflected in the immense number of such compounds synthesised to date. In this review an attempt has been made to supplement the existing comprehensive literature by presenting some section of synthesis its analytical studies and the pharmacological activities with some recent approaches. Hydrazine is an inorganic compound with the chemical formula N_2H_4 . It is used as the precursor to several pesticides and pharmaceuticals. This requires the conversion of hydrazine to heterocyclic rings such as pyrazole and pyridazines. Examples of commercialized bioactive hydrazine derivatives includes cefazoline, rizatriptan, anastrozole, fluconazole, etc. pharmacological studies includes the antimicrobial, antioxidant, anticancer, anti-Parkinson's, hypertension, etc. also some of the hydrazine's are shown the neuroprotective activity such as anti-Alzheimer's and antidepressant activity.

Keywords: hydrazine, synthesis, antimicrobial, hypertension, antidepressant, antioxidants.

Introduction:

Hydrazine derivatives are widely used compounds in the pharmaceutical, agrochemical, polymer and dye industries and also as precursors in organic synthesis. It is also called as Diamine or diazine or nitrogen hydride and is a strong base. It is an azane and dangerously unstable. Each subunit of H₂N-N is pyramidal, and the N-N bond distance is about 1.45Å. Diamine in its anhydrous form, is colourless. Fuming oily liquid smells like ammonia. It is toxic and corrosive to the tissues [3]. hydrazones are most extensively used chelating coordination ligands in chemistry [4]. They are also important in catalysis and in medicine as antimicrobial, antioxidant and anticancer agents [5]. Many hydrazine derivatives shows significant biological activity and several compounds with hydrazine moiety were shown to be effective for the treatment of tuberculosis, Parkinson's disease and hypertension. In addition, some hydrazines display neuroprotective properties and are used as antidepressant drugs. Hydrazine based peptidomimetics (aza-peptides)were found to be potent agents against hepatitis, AIDS and SARS. Hydrazine derivatives are also being used for the derivatization of nanostructures [2]. The hydrazine and hydrazide derivatives of benzo-y-pyrones with fluorines susubstituents, remain an unexplored group of chemical compounds. Such compounds were shown the antimicrobial strength.[6]

1.1structure with properties:

 $H_2N - NH_2$

hydrazine is the inorganic molecule with the chemical formula N₂H₂. (Molecular weight 32.04)

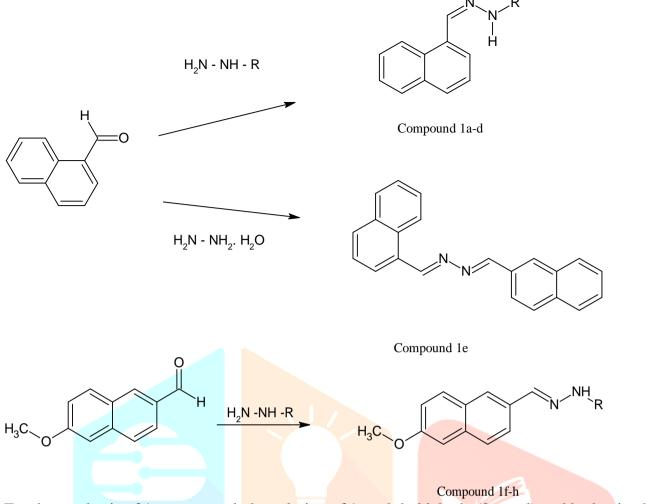
| H_2N-NH_2 | Molecular Formula: | H_4N_2 |
|-------------|----------------------|---------------------------------------|
| | Formula Weight: | 32.04516 |
| | Composition: | H(12.58%) N(87.42%) |
| | Molar Refractivity: | $9.11 \pm 0.3 \text{ cm}^3$ |
| | Molar Volume: | $35.8 \pm 3.0 \text{ cm}^3$ |
| | Parachor: | $90.2\pm4.0\ cm^3$ |
| | Index of Refraction: | 1.421 ± 0.02 |
| | Surface Tension: | 39.9 ± 3.0 dyne/cm |
| | Density: | $0.892 \pm 0.06 \text{ g/cm}^3$ |
| | Dielectric Constant: | Not available |
| | Polarizability: | $3.61 \pm 0.5 \ 10^{-24} \text{cm}^3$ |
| | Average Mass: | 32.0452 Da |

Table No. 1: Physiochemical properties of Hydrazines

| Sr. No | Parameters | Properties |
|--------|------------------------|------------------------------------|
| 1. | Structure | H ₂ N—NH ₂ |
| | | |
| 2. | Chemical name | Hydrazine |
| | | |
| 3. | Synonym <mark>s</mark> | Diamine, Diazane, Nitrogen hydride |
| | | |
| 4. | Molecular weight | 32.04 g/mol |
| | | |
| 5. | Appearance | Colourless, Oily liquid |
| 6. | Odour | Ammonia-like |
| | | |
| 7. | Boilling point | 114°C |
| | | |
| 8. | Log p | 0.67 |
| | | |

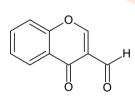
I. Synthesis of hydrazine derivatives:

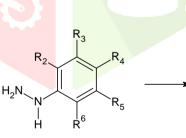
Scheme 1: 1mmol of 1-naphthaldehyde or 6-Methoxy-2naphthaldehyde and 1,2 mmol of phenyl hydrazine hydrochloride or its derivatives were dissolved in absolute ethanol (20mL) and heated for 60 min on a hot water bath in the presence of CH₃COONa (0.4g). After completion of the reaction, the reaction mixture was cooled to room temperature. The precipitates was collected, washes with cold EtOH to achieve 1a-h (except 1e) with 70.79% - 94% yield.



For the synthesis of 1e compound, the solution of 1 naphthaldehyde (2mmol) and hydrazine hydrate (1mmol) in EtOH (25ml)was heated for 4 hr on a hot water bath . after cooling the precipitates was collected then washed with cold EtOH to give 1,2-bis(naphthalen-1-tmethylene) hydrazine (1e) in 40.90% yield.[7]

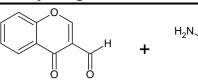
Scheme 2:

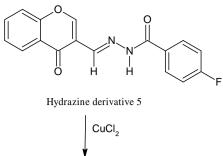


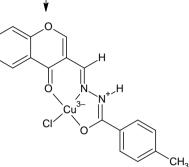


3-Formyl chromone

Hydrazine derivative 1,3,,4,6,7,8,9,10







Complex with Cu (II) 11

Synthesis of hydrazine and hydrazide derivatives of 3-formylchromone.

Reaction conditions: solvent: CH3COOC2H5, time: 48h, temperature: reflux temperature, crystallization from 50:50 acetone/ethanol.

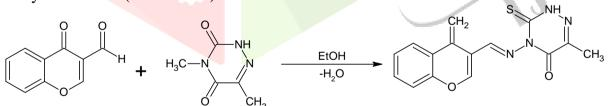
Hydrazine derivatives of 3-formylchromone:

1: R2=R5=F, R3=R4=R6=H; **3:** R4=CF3, R2=R3=R5=R6=H; **4**: R3=R5=CF3, R2=R4=R6=H; **6:** R2=R3=R5=R6=F, R4=H; **7**: R2=CH3, R5=F, R3=R4=R6=H; **8**: R2=R4=R6=F, R3=R5=H; **9**: R2=R3=R4=R5=R6=F, **10**: R2=CF3, R3=R4=R5=R6=H [6]

Scheme 3:

3.1 Synthesis of hydrazone ligands

The synthesis of HL is by mixing hot ethanolic solution of 4-amino-6methyl-3-thioxo-3,4-dihydro-1,2,4-triazin-5(2H)-one (1.58g, 10.0 mmol) and chromone-3-carboxaldehyde (1.74 g, 10.0 mmol). The reaction mixture was refluxed for 30 min. The yellow crystals were collected after the reaction mixture was fully cooled to room temperature. The product has been filtered off; fine crystals have been obtained from ethanol recrystallization. (Yield: 81%).

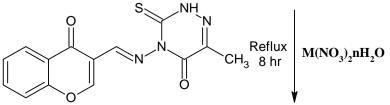


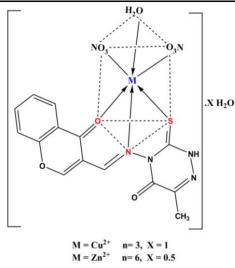
Chromone-3-carboxaldehyde

4-amino-6methyl-3thioxo-3,4 dihydro-1,2,4-triazin-5(2H)-one

3.2 Synthesis of Cu²⁺ and Zn²⁺ nanocomplex

A methanolic solution of HL (0.92g, 3mmol) was added to metal salts (3mmol) namely, $Cu(NO_3)_2..3H_2O$ and $Zn(NO_3)_2.6H_2O$. The reaction mixture was refluxed for 8 hr. The precipitate was filtered and washed several times with 50% (v/v) methanol-water to remove any traces of unreacted starting materials. Finally, the precipitate was dried in vacuum dessicators over anhydrous CaCl₂ overnight. The dried complexes are $[Cu(HL)(NO_3)_2(H_2O)].H_2O$;Yield: 63%.[8]

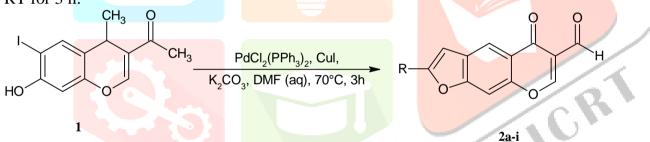




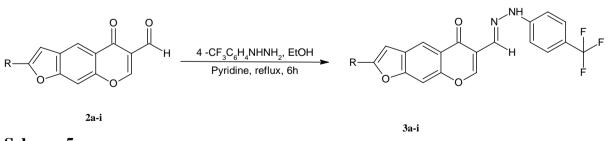
Scheme 4:

cross-coupling and cycloisomerization of 7-hydroxy-6-iodo-4-oxo-4H-chromene-3-carbaldehyde (1) with terminal acetylenes followed by transformation of the intermediate furochromone-6-carbaldehydes (2) into hydrazono derivatives (3) as shown in Scheme 1. Compound 1 was prepared in 68% yield by treatment of 2,4-dihydroxy-5-iodoacetophenone with phosphoryl oxychloride–dimethyl formamide (POCl3/DMF) mixture at room temperature (RT) for 12 h.

various terminal acetylenes in the presence of dichlorobis(triphenyl)phosphine(II) as a source of active Pd(0) species and CuI as co-catalyst using potassium carbonate as a base in aqueous dimethyl formamide (DMF) at RT for 3 h.



Compounds 2a–i were treated with 4-(trifluoromethylphenyl)hydrazine in the presence of pyridine as a base in ethanol under reflux followed by aqueous work-up and purification by column chromatography on silica gel to afford the corresponding hydrazono derivatives 3a–i in high yield and purity. [9]

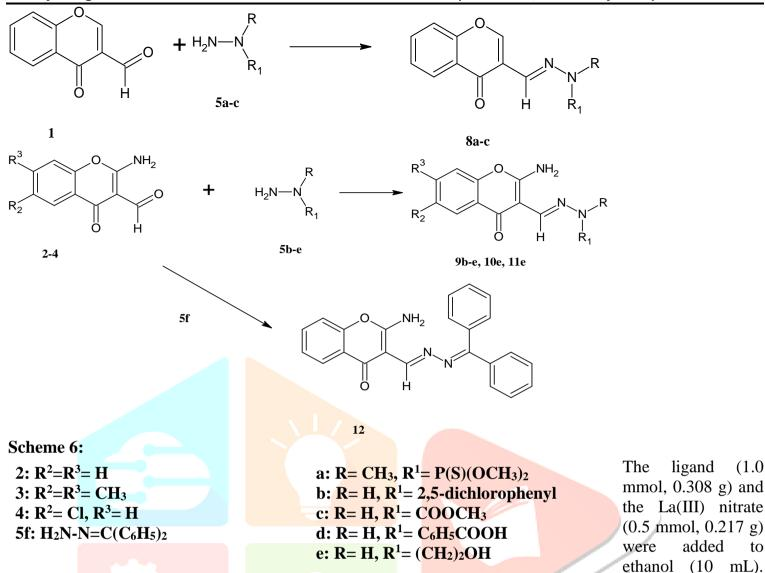


Scheme 5:

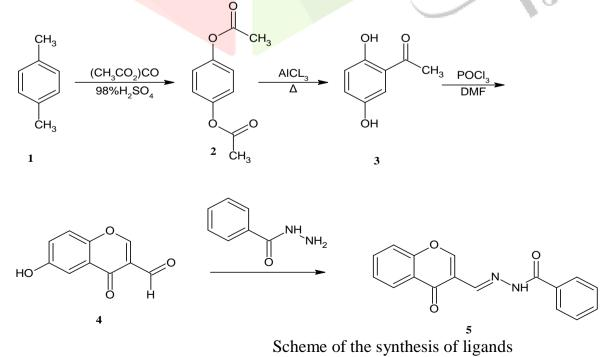
3-Formylchromone is a very reactive compound and its reactions with nitrogen nucleophiles give a variety of products. The primary amino group can react at three electrophilic sites (C-2, C-4, CHO) of 3-formylchromones. The reaction of equimolar quantities of 3-formylchromone and an aromatic primary amine leads to a mixture of anil and a 1,4-adduct.

3-Formylchromones with aromatic amino carboxylic acids yield enamines of 2-hydroxy(alkoxy)-chroman-4ones or 3-(aryliminomethyl)-chromones, depending on the reaction conditions.

The preparation of hydrazones 8b–c, 9b–e, 10e, 11e, 12 was carried out by stirring and heating the mixture of 3-formylchromone (1) or 2-amino-3-formylchromones (2–4) with substituted aromatic and aliphatic hydrazines in dry ethanol or toluene[10]



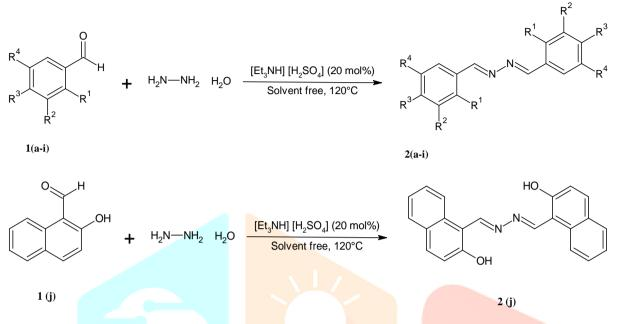
The mixtures were stirred at 60 °C. After 5 min, the mixtures were filtered to remove any insoluble residues and then stirring was continued for 24 h at room temperature. A white precipitate, the La(III) complex (1), was separated from the solution by suction filtration, purified by washing several times with ethanol, and dried for 24 h under vacuum. The Sm(III) complex (2) was prepared by the same method.[11]



www.ijcrt.org

Scheme 7:

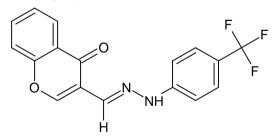
The synthetic pathways of a series of hydrazone derivatives 2(a-j) and 4(a-e) are shown in Schemes 1 and 2, respectively. Herein, each series was typically accessed via a nucleophilic addition between hydrazine hydrate and appropriately substituted aromatic aldehydes 1(a-j) and 3-formylchromones 3(a-e) to yield target hydrazone derivatives. All the compounds were obtained in excellent yields (90–98%) with high purity.[12] **7.1 Synthetic pathway for the synthesis of hydrazone derivatives of substituted aromatic aldehydes 2(a-j).**



7.2 Synthetic pathway for the synthesis of hydrazone derivatives of substituted 3-formylchromone derivatives 4(a-e).

II. PHARMACOLOGICAL ACTIVITY 1. Anti-Alzheimer's activity

Malose J. Mphahlele 1, Samantha Gildenhuys 2, and Emmanuel N. Agbo 1, et al (2019) ^[28] reported the Replacement of the 6-carbaldehyde group of 2b with 6-hydrazono functionality in 3b, on the other hand, reduced the anticholinesterase, anti-lipoxygenase, and antioxidant activities, but enhanced activity against β -secretase.



 $3-[(E)-\{2-[4-(Trifluoromethyl)Phenyl]Hydrazinylidene\}Methyl]-4H-1-Benzopyran-4-One$

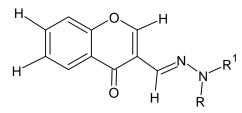
(3)

2. Anticancer Activity

Łazarenkow j. Nawrot-modranka brzezin´ska, et al,(2011) reported Synthesis, preliminary cytotoxicity evaluation of new chromone hydrazone derivative and phosphor-hydrazone derivatives of coumarin and chromone. Better biological activity is displayed by the compounds with aliphatic substituents in the

JCR

hydrazone moiety. Additionally, the presence of Cl in chromone system at position 6, considerably improve the cytotoxic activity of the studied aliphatic compound.

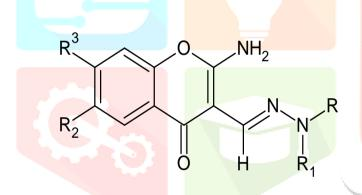


3-[(e)-(disubstituted-hydrazinylidene) methyl]-4H-1-benzopyran-4-one (4)

3. Analgesic, antipyretic, and anti-inflammatory activity

Mehtab Parveen, Shaista Azaz (2014) Solvent-free, [et3nh] [hso4] catalyzed facile synthesis of hydrazone derivatives.

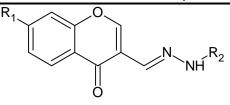
Documented in the literature that hydrazone derivatives exhibit a wide spectrum of biological properties such as anti-inflammatory, analgesic antipyretic as well as chelating properties towards various metal ions. To develop an eco-friendly approach for the synthesis of biologically active hydrazone derivatives, they explored the efficacy of [Et3NH] [HSO4] by carrying out the reaction of substituted aromatic aldehydes and 3formylchromones with hydrazine hydrate in (2: 1) molar ratio.



3,30 - [(1e,10 E)-Hydrazine-1,2-Diylidenebis(Methanyl-Ylidene)] Bis(4H-Chromen-4-One)
(5)

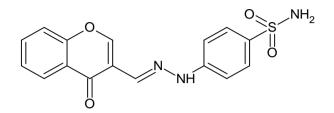
4. Molecular docking

Guangcheng Wang, Ming Chen and his co-workers (2017) reported the studies of chromone hydrazone derivatives as a-glucosidase inhibitors. 4-sulfonamide substitution at phenyl part of hydrazide was found to be the most active compound. The binding interactions of the most active analogues were confirmed through molecular docking studies.



3-[(E)-(2-Emethyl]-7-Methyl-4H-1-Benzopyran-4-One

(5)

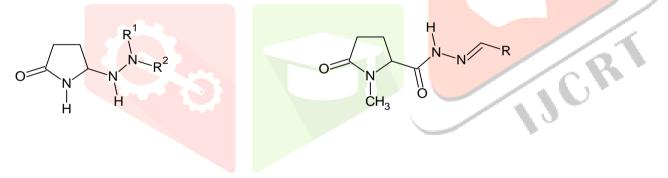


4-{(2e)-2-[(4-Oxo-4h-1-Benzopyran-3-Yl) Methylidene] Hydrazinyl} Benzene-1-Sulfonamide

(6)

5. Antifungal activity:

Anca-Elena Dascalua, Alina Ghineta, Emmanuelle Lipka, (2020) reported the study of hydrazone derivatives as antifungal agents. The natural compound containing the hydrazone moieties were tested the *in vitro* antifungal activities. The activities were evaluated using the micro-dillution method by using hymexazol. Canazole and ketoconazole as positive controls, The inhibition activity of 28 new compounds mixing the structure of hydrazine with a pyrrolidinone ring were evaluated against a large panel of fungal strains and they shows the 'fungicide-like' properties.[18]



REFERENCES

- 1. https://byjus.com/chemistry/hydrazine/#N2H4/atoms/which/behaves/like/water.
- 2. Aleksei Bredihhin, Uno Maeorg, Effective strategy for the systemic synthesis of hydrazine derivatives, (2008)
- 3. Ulf ragnarsson, synthetic methodology for alkyl substituted hydrazines,(2001)
- 4. Y. Shibuya, K. Nabari, M. Kondo, s.Ysue. K. Maeeda, F. Uchida, H. Kawaguchi, chem. Lett.37 (2008) 78-79.
- 5. B.J. Gangani, P. H. Parsania, spectrosc. Lett.40 (2007) 97-112.
- 6. Krzysztof slomiak, Andrzej lazarenkow, Lilianna checinka, joachin kusz, synthesis, spectroscopic analysis and assessment of the biological activity of new hydrazine and hydrazide derivatives of 3-formyl chromone (2018)
- 7. Hanif shirinzadeh, esra dilek Synthesis, characterization and biological activity evaluation of novel naphthalenylmethylen hydrazine derivatives as carbonic anhydrase inhibitors, J. Mol Structures (2020)
- 8. R. Fouad, Omina M.I. Adly, Novel Cu2+ and Zn2+ nanocomplexes drug based on hydrazone ligand bearings chromone and triazine moieties: Structural, spectral, DFT, molecular docking and cytotoxic studies, J. Mol. struc(2020).

- 9. Malose. J. Mphahlele, Samantha gildenhuys, and Emmanuel N. Agbo, In vitro evaluation and docking studies of 5-oxo-5H-furo[3,2-g]chromene-6 carbaldehyde derivatives as potential Anti-alzheimers agents.(2019)
- A. Lazarenkow. J. Nawrot- modraka 3. Brzezinska, Synthesis, preliminary cytotoxicity evaluation of new 3-formylchromone hydrazones and phosphorohydrazone derivatives of coumarin and chromone, Med Chem Res(2011)
- 11. Bao-dui Wang a , Zheng-Yin Yang a,*, Patrick Crewdson b , Da-qi Wang, Synthesis, crystal structure and DNA-binding studies of the Ln(III) complex with 6-hydroxychromone-3-carbaldehyde benzoyl hydrazone,J. Inorganic Biochem(2007).
- 12. Mehtab parveen, Shaista azaz, Ali Mohammad Malla, Faheem ahmad, Solvent-free, [Et₃NH][HSO₄] catalyzed facile synthesis of hydrazone derivatives, royal society of chemistry, NJC (2014)
- 13. Wen-Jia Dana, Thi-Mai-Luong Tuonga, Da-Cheng Wang, Ding li, Bioorganic &

Medicinal Chemistry Letters 28 (2018) 2861–2864

- 14. M. Ghate et al., European Journal of Medicinal Chemistry-2005 882-887.
- 15. Shi, W., Dan, W-J., Tang, J-J., Zhang, Y., Nandinsuren, T., Bioorganic & Medicinal Chemistry Letters-2016,
- Khan, K.M.; Ambreen, N.; Mughal, U.R.; Jalil, S.; Perveen, S.; Choudhary, M.I. 3-Formylchromones: Potential antiinflammatory agents. Eur. J. Med. Chem. 2010, 45, 4058–406
- 17. Elsayed, S.A.; Butler, I.S.; Claude, B.J.; Mostafa, S.I. Synthesis, characterization and anticancer activity of 3formylchromone benzoylhydrazone metal complexes. Transit. Met. Chem. 2015, 40, 179–187.
- Guangcheng Wang, Ming Chen, Jing Wang, Synthesis, biological evaluation and molecular docking studies of chromone hydrazone derivatives as a-glucosidase inhibitors, Bioorg and Med. Chem letters, 2017, 27, 2957-2961.
- Anca-Elena Dascalua, Alina Ghineta, Emmanuelle Lipka, Design, synthesis and evaluation of hydrazine and acyl hydrazone derivatives of 5-pyrrolidin-2-one as antifungal agents, Bioorg and Med. Chem letters 2020, 30, 127220.
- 20. V. Ya. Sosnovskikh, R. A. Irgashev, V. S. Moshkin, and M.I. kodess, reaction of 3-(polyfluroacyl)chromones with hydrazines: new regioselective synthesis of R^F-containing pyrazoles, 2008, Russ.Chem.Bull., Int.Ed., Vol. 57, No. 10, 2147.
- 21. R.F Kimball, the mutagenicity of hydrazine and some of its derivatives, mutation research, 39, 111-126.
- 22. Geraldine Le Goff and Jamal Ouazzan Natural hydrazine-containing compounds: biosynthesis, isolation, biological activities & synthesis, Bioorganic & Medicinal Chemistry (2014) BMC 11857.
- 23. A. S. Amosov, N.V. UI'yanovskii, D.S.kosyakov and O A. shpigun, Simultaneous Determination of Hydrazine, Methylhydrazine, and 1,1-Dimethylhydrazine by High-Performance Liquid Chromatography with Pre- and Post-Column Derivatization by 5-Nitro-2-Furaldehyde, Journal of analytical chemistry, 2018, vol73, no.5 pp 497-503.