IJCRT.ORG

ISSN: 2320-2882



INTERNATIONAL JOURNAL OF CREATIVE RESEARCH THOUGHTS (IJCRT)

An International Open Access, Peer-reviewed, Refereed Journal

AN IOT BASED PERCEPTION BY USING SEVERAL AUTOMATIC PARAPHERNALIA FOR AN OVERLOOK OF COMA PATIENTS

M.VASUDEVAN¹, P.T. KEERTHANA², C. MOHANAPRIYA³, SV. PAVITHRA⁴ 1 ASSISTANCE PROFESSOR 2,3,4 UG STUDENT COMPUTER SCIENCE AND ENGINEERING V. S. B. ENGIN<mark>EERING CO</mark>LLEGE, KARUR, TAMILNADU, INDIA

ABSTRACT

Coma is a nation of unconsciousness where the patient fails to respond. These sufferers need utmost care and 24*7 observations. We introduce a gadget which have non-stop monitoring and recording of patient facts without human intervention. If there are any unexpected changes arise within the everyday range of body parameters such as body temp falls or upward push, coronary heart beat boom or lower, monitors blink motion of eye continuously the use of eye blink sensor. Then it has facility to mechanically alert the clinical character, if there exist any variations inside the above parameter. As comatose losses their sensation for urination, clinical character wishes to constantly screen urine output, as a consequence we are using urine level sensor to test the urine stage. Medical character can preserve the tune of patient the usage of login to the IOT cayenne app inside the machine.

Keywords: Medical person, Coma Patients and cayenne app

1. INTRODUCTION

This assignment is developed for comma patients to offer Dynamic service and Non Dependency Verification has been carried out using IOT. In final a long time health issues are elevating daily life at very excessive speed each day. One of the foremost health trouble is a coma. Coma is a deep kingdom of

continual sleep wherein someone cannot be awakened; he fails to reply generally to painful stimuli, light, or sound; lacks an everyday wakesleep cycle; and does not provoke voluntary moves. Comas may be resulting from various matters together with- an intense injury to the head that hurts the brain, infections in the mind, brain harm because of lack of oxygen for too lengthy, taking too much medication (overdose) or different capsules, can be because of chemical imbalances in the frame from other ailments. Technology will always make matters more simple and the human lifestyles tons less difficult to continue to exist.

Someone who's in a coma is unconscious and has minimum brain hobby. They're alive but can't be woken up and show no symptoms of focus. The individual's eyes can be closed and they will appear like unresponsive to their surroundings. They might not generally reply to sound or ache, or be able to talk or pass voluntarily, and basic reflexes, such as coughing and swallowing, might be significantly reduced.

Our task supplies a health status supporting gadget that identifies human body parameters together with heart beat, frame temperature, frame movement and extra information on the IoT server through cayenne. In emergency conditions, this system automatically creates the buzzer sound and intimated in IOT, so that docs can screen if any

bizarre records detected. Various sensors which include heart beat, eye blink sensor, temperature, acceleration and Urine stage sensor are used to collect body fitness parameter information for the proper treatment. Periodically sufferers frame is provided with heat and cool motion through peltier crystal for correct blood move.

2. LITERATURE SURVEY

Riasat Khan et al proposed "Using Phase Synchrony Index for Improved Assessment of Consciousness in Ischemic Stroke Patients" IEEE Access – 2019

This Existing machine, the PSI-LRs were averaged over 60 epochs a good way to accumulate a solid estimation of the relative phase. The Existing system absolute phases and the relative levels are each random [21], the PSI-LR is a statistical degree of the relationship between information channels from the left hemisphere and right hemisphere. In truth, the PSI-LR best depends on the section members of the family between the EEG alerts without being stricken by amplitude changes

GeethaRamani et al proposed "IOT base health tracking system"-IEEE, CONFERENCE - 2020

The Existing system frame paintings and these sensors output values are used to checked health circumstance of the coma sufferers. These sensors are related to the microcontroller to tracking the health parameters of the coma patients. These sensors had been used for IoT to be transmitting the scientific statistics by using the use of the ESP8266 Wi-Fi module and the patient's records may be stored, analyzed, displayed in forms of graphs and it may be considered by the use of cellular software.

Manzar E Hassin et al proposed "NeuroSpy: A low-fee portable IoT enabled EEG and ECG facts processor" IEEE, CONFERENCE - 2021

The Existing device makes use of normally available simple through-hollow components in place of especially complex chips to lessen complexity and production prices. This prototype is based totally on open-source multiplatform (Linux, Windows) hardware. Though it is a battery-powered standalone device, it can interface to any Windows/Linux operating machine jogging PC via a USB port and communicates via IEEE 802. Three (Ethernet) protocol among gadgets through web browsers.

Nandakumar Sel et al proposed "Towards Remote Continuous Monitoring of Cytokine Release Syndrome" IEEE, CONFERENCE -2022

The Existing device CRS fashions that included all time collection capabilities up to the prediction time showcased a micro-average region below curve (AUC) statistic for the receiver operating function curve (ROC) of 0.94 for the 3 lessons of CRS grades. Models evolved on a 2d cohort requiring facts in the 24 hours preceding prediction time showcased a distinctly decrease zero.88 micro-average AUROC as those fashions did not benefit from implicit information inside the information availability.

3. EXISTING SYSTEM

The Internet of Medical Things (IoMT) is a unification of clever healthcare gadgets, equipment, and software, which join diverse sufferers and other customers to the healthcare statistics machine thru the networking technology. It further reduces needless hospital visits and the load on healthcare systems through connecting the sufferers to their healthcare experts (i.E., doctors) and lets in secure transmission of healthcare facts over an insecure channel (e.g., the Internet). Artificial Intelligence (AI) has a high-quality effect at the overall performance and usability of a facts gadget, it is essential to consist of its modules in a healthcare information device, so one can be very helpful for the of some phenomena, prediction including probabilities of having a heart assault and possibility of a tumor, from the collected and analysed healthcare information. To mitigate these troubles, in this paper, a new AI-enabled light-weight, comfortable conversation scheme for an IoMT surroundings has been designed and named as ASCP-IoMT, in short. The protection evaluation of ASCP-IoMT is carried out in unique methods, together with a casual manner and a formal manner (thru the random oracle model).

ASCP-IoMT performs higher than other comparable schemes and provides advanced safety with greater capability capabilities in comparison those for the present state of artwork answers. A sensible implementation of ASCP-IoMT is likewise accomplished on the way to degree its effect on numerous community performance parameters. The cease to end delay values of ASCP-IoMT are zero.01587, zero.07440 and 0.17097 seconds and the throughput values of ASCP-IoMT are 5.05, 10.88

and sixteen.41 bits consistent with second (bps) below the different considered instances, respectively.

4. PROPOSED SYSTEM

We are the use of diverse sensors like Heart beat sensor, temperature sensor, urine degree sensor, Eye blink sensor. Heart beat sensor is used to display the coronary heart beat and temperature sensor is used to degree temperature of coma patient. Urine Level sensor is used to measure the level of urine in urine bag. If the extent is high, then we need to replace it. Eye blink sensor is used to measure the attention blink of coma affected person. Patient health records' will be monitored through the IoT module. If incase of emergency, it will be alerted via buzzer and LCD show is used to display the records' if required. Periodically patients frame is supplied with warmth and cool movement through peltier crystal for correct blood circulation.

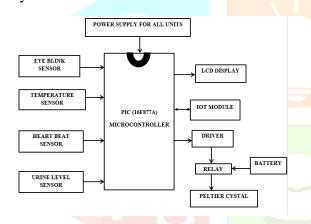


Fig 1: BLOCK DIAGRAM

5. HARDWARE REQUIREMENTS

Power Supply & Transformer

PIC microcontroller(16F877A)

Heat beat sensor

Temperature sensor

Accelerometer sensor

Urine level sensor

Eye blink sensor

LCD display

IoT Module – ESP8266-12E (NODE MCU)

Relay

6. SOFTWARE REQUIREMNTS

MP LAB IDE Software

ARDUINO IDE – ATMEGA 328P Module programming software

Cayenne app.

7. RESULTS AND DISCUSSION

In this undertaking, fitness tracking gadget based on concept of net of things with implementation of several sensor nodes in an identification-based totally Enhanced information transfer to send a message to an Internet host in a public key infrastructure approach. The proposed technique paintings analyses the variable health parameters values which can be taken from sensors. This system gives better and powerful healthcare offerings to patients and the facts is amassed thru net and communique gadgets in turn connected to cloud offerings. By using this approach wherein, the physician can check his patient everywhere, every time. Emergency alert message could be to predefined Smartphone wide variety if as soon as the acquired cutting-edge cost is exceeding or deceed the brink price. This system is helpful for sufferers who want healthcare offerings at 24/7. It allows for higher prognosis of Coma patients with many chronic sicknesses who needs regular tracking. Hence Primary health checkups also are made clean. Patients' records are saved at the server consequently it advantages the follow-ups. As it uses facts generation for the evaluation human errors are eliminated as a result gives better overall performance.




FIG: 2. COMA COMPLETE DESIGN

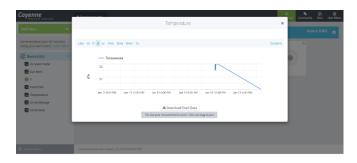


FIG 3. TEMPERATURE GRAPH



FIG3. HEARTRATE GRAPH

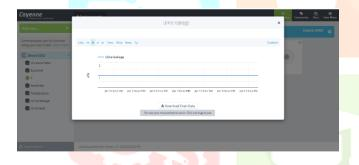


FIG 4. URINE LEAKAGE GRAPH



FIG 6. EYE BLINK GRAPH

8. CONCLUSION

In this venture, fitness tracking device based on idea of internet of factors with implementation of numerous sensor nodes in an identity-based totally Enhanced records transfer to send a message to an Internet host in a public key infrastructure technique. It enables for higher prognosis of Coma sufferers with many persistent diseases who wishes regular tracking. Hence Primary health checkups are also made easy. Patients' history is stored on the server subsequently it blessings the follow-ups. As it makes use of statistics technology for the evaluation human errors are removed consequently offers better overall performance.

9. REFERENCES

- [1] X. Yang, L. Guan, Y. Li, W. Wang, Q. Zhang, M. U. Rehman, and Q. H. Abbasi, "Contactless finger tapping detection at C-band," IEEE Sensors J., vol. 21, no. 4, pp. 5249–5258, Feb. 2021.
- [2] J. Kim, "Energy-efficient dynamic packet downloading for medical IoT platforms," IEEE Trans. Ind. Informat., vol. 11, no. 6, pp. 1653–1659, Dec. 2015.
- [3] F. Al-Turjman, M. H. Nawaz, and U. D. Ulusar, "Intelligence in the Internet of Medical Things era: A systematic review of current and future trends," Comput. Commun., vol. 150, pp. 644–660, Jan. 2020.
- [4] M. Wazid, B. Bera, A. Mitra, A. K. Das, and R. Ali, "Private block chain envisioned security framework for AI-enabled IoT-based drone-aided healthcare services," in Proc. 2nd ACM MobiCom Workshop Drone Assist. Wireless Commun. 5G Beyond (DroneCom), London, U.K., Sep. 2020, pp. 37–42.
- [5] X. Yang, D. Fan, A. Ren, N. Zhao, and M. Alam, "5G-based usercentric sensing at C-band," IEEE Trans. Ind. Informat., vol. 15, no. 5, pp. 3040–3047, May 2019.
- [6] Y. Kumar, A. Koul, R. Singla, and M. F. Ijaz, "Artificial intelligence in disease diagnosis: A systematic literature review, synthesizing framework and future research agenda," J. Ambient Intell. Humanized Comput., pp. 1–28, Jan. 2022, doi: 10.1007/s12652-021-03612-z.
- [7] P. N. Srinivasu, J. G. Sivasai, M. F. Ijaz, A. K. Bhoi, W. Kim, and J. J. Kang, "Classification of skin

- disease using deep learning neural networks with MobileNet v2 and LSTM," Sensors, vol. 21, no. 8, p. 2852, Apr. 2021.
- [8] S. Dash, S. Verma, Kavita, S. Bevinakoppa, M. Wozniak, J. Shafi, and M. F. Ijaz, "Guidance imagebased enhanced matched filter with modified thresholding for blood vessel extraction," Symmetry, vol. 14, no. 2, p. 194, Jan. 2022.
- [9] C. Camara, P. Peris-Lopez, and J. E. Tapiador, "Security and privacy issues in implantable medical devices: A comprehensive survey," J. Biomed. Inform., vol. 55, pp. 272–289, Jun. 2015.
- [10] M.-D. Cano and A. Cañavate-Sanchez, "Preserving data privacy in the Internet of Medical Things using dual signature ECDSA," Secur. Commun. Netw., vol. 2020, pp. 1–9, Jun. 2020.
- [11] X. Wang, L. Wang, Y. Li, and K. Gai, "Privacy-aware efficient fine-grained data access control in Internet of Medical Things based fog computing," IEEE Access, vol. 6, pp. 47657–47665, 2018.
- [12] F. Alsubaei, A. Abuhussein, V. Shandilya, and S. Shiva, "IoMT-SAF: Internet of Medical Things security assessment framework," Internet Things, vol. 8, Dec. 2019, Art. no. 100123.
- [13] C. S. Jang, D. G. Lee, J.-W. Han, and J. H. Park, "Hybrid security protocol for wireless body area networks," Wireless Commun. Mobile Comput., vol. 11, no. 2, pp. 277–288, Feb. 2011.
- [14] D. He and S. Zeadally, "Authentication protocol for an ambient assisted living system," IEEE Commun. Mag., vol. 53, no. 1, pp. 71–77, Jan. 2015.
- [15] F. Merabet, A. Cherif, M. Belkadi, O. Blazy, E. Conchon, and D. Sauveron, "New efficient M2C and M2M mutual authentication protocols for IoT-based healthcare applications," Peer-Peer Netw. Appl., vol. 13, no. 2, pp. 439–474, Mar. 2020.

