IJCRT.ORG

ISSN: 2320-2882



# INTERNATIONAL JOURNAL OF CREATIVE RESEARCH THOUGHTS (IJCRT)

An International Open Access, Peer-reviewed, Refereed Journal

## IDENTIFY THE HUMANS BASED ON IRIS RECOGNITION METHOD

MANCHAYALA SRI RAMA GANESH #1, A.DURGA DEVI #2

<sup>#1</sup> MCA Student, Master of Computer Applications,

D.N.R. College, P.G.Courses & Research Center, Bhimavaram, AP, India.

#2 Assistant Professor, Master of Computer Applications,

D.N.R. College, P.G.Courses & Research Center, Bhimavaram, AP, India.

#### Abstracts

Iris acknowledgment is the way toward perceiving an individual by breaking down the clear example of their iris. There is a solid logical interest for the control of frameworks, ideas and calculations for iris acknowledgment and distinguishing proof. This is for the most part a result of the relatively brief timeframe that iris acknowledgment frameworks have been near. In contrast with face, unique mark and other biometric attributes there is as yet an incredible requirement for significant numerical and PC vision exploration and knowledge into iris acknowledgment. One proof for this is the all out absence of openly accessible sufficient datasets of iris pictures. The venture changes over a photograph of an eye to an 'unrolled' portrayal of the subject's iris and matches the eye to the operator's memory. On the off chance that a match is discovered, it yields a best match. The current usefulness coordinates that proposed in the first necessities

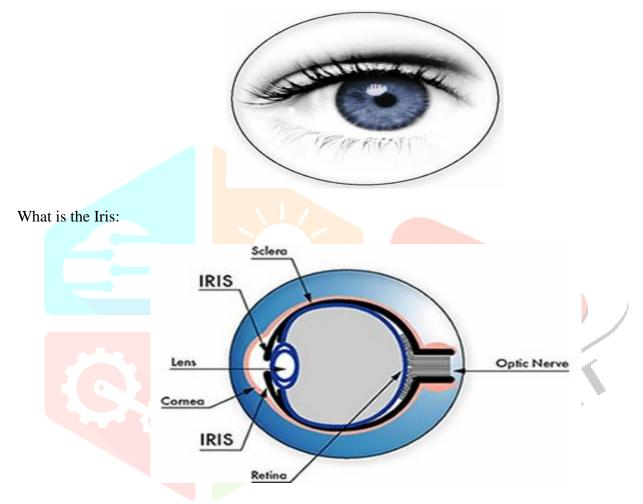
#### **Keywords:**

Insight, Recognition, Adequate Datasets, Iris Images

## I. INTRODUCTION

Iris recognition is the most powerful biometric technology there is. Nothing else comes close. Nothing.

- Most accurate
- Scalable
- Opt-in
- Non-contact
- Interoperable cameras



The iris is the obviously noticeable, shaded ring that encompasses the understudy. It is a solid structure that controls the measure of light entering the eye, with multifaceted subtleties that can be estimated, for example, striations, pits, and wrinkles. The iris isn't to be mistaken for the retina, which lines within the rear of the eye.

No two irises are indistinguishable. There is no nitty gritty connection between's the iris examples of even indistinguishable twins, or the privilege and left eye of a person. The measure of data that can be estimated in a solitary iris is a lot more noteworthy than fingerprints, and the precision is more noteworthy than DNA.

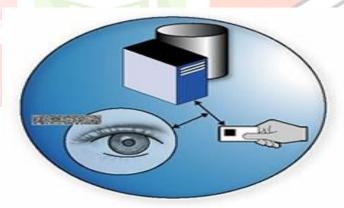
#### **SNAPPING A PHOTO:**



The iris is the obviously noticeable, shaded ring that encompasses the understudy. It is a solid structure that controls the measure of light entering the eye, with multifaceted subtleties that can be estimated, for example, striations, pits, and wrinkles. The iris isn't to be mistaken for the retina, which lines within the rear of the eye.

No two irises are indistinguishable. There is no nitty gritty connection between's the iris examples of even indistinguishable twins, or the privilege and left eye of a person. The measure of data that can be estimated in a solitary iris is a lot more noteworthy than fingerprints, and the precision is more noteworthy than DNA.

#### **SNAPPING A PHOTO:**



In under a couple of moments, even on a database of a huge number of records, the IrisCode layout created from a live picture is contrasted with recently enlisted ones to check whether it coordinates any of them. The choice limit is consequently balanced for the size of the hunt database to guarantee that no bogus matches happen in any event, when enormous quantities of IrisCode layouts are being contrasted and the live one.

A portion of the pieces in an IrisCode layout mean if a few information is tainted (for instance by reflections, or contact focal point limits), with the goal that it doesn't impact the procedure, and just substantial information is looked at. Choice edges assess the measure of noticeable iris information, and the coordinating activity makes up for any tilt of the iris.

A key preferred position of iris acknowledgment is its capacity to perform recognizable proof utilizing a one-to-all pursuit of a database, with no impediment on the quantity of IrisCode records and no necessity for a client first to guarantee a personality, for instance with a card.

Effectively distinguish the iris in the given photo, Correctly coordinate the subject to a known character, Determine the subject's presence in the database inside 10 seconds, Must have the option to appropriately recognize a confounded subject on a resulting endeavor.

### II. LITERATURE SURVEY

Writing overview is the most significant advance in programming improvement process. Prior to building up the device, it is important to decide the time factor, economy and friends quality. When these things are fulfilled, at that point following stages are to figure out which working framework and language utilized for building up the apparatus. When the software engineers begin fabricating the instrument, the developers need parcel of outside help. This help acquired from senior software engineers, from book or from sites. Before building the framework the above thought r considered for building up the proposed framework.

#### FEATURE CODE GENERATION

Most of analysts have proposed wavelets approaches so as to catch neighborhood iris highlights at various scales. For our situation, we have received the strategy presented in [19]. After the iris picture division process is finished, the iris code is performed utilizing Haarwavelet parcels just as the vitality of the bundles sub-pictures to separate surface stage structure data of the iris and to register the iris 64-bits codes. Figure 2. Wavelet bundles deterioration for iris picture The Iris code age procedure can be summed up in the accompanying advances:

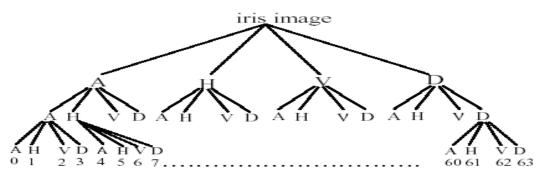


Figure 2. Wavelet packets decomposition for iris image

**WAVELET PACKETS DECOMPOSITION**: We have used the Haar wavelet in a 3-level wavelet packet decomposition to extract the texture features of the unwrapped images [18]. This generates 64 wavelet packets (output iris sub images), numbered 0 to 63. The images contain approximation (A), horizontal detail (H), vertical detail (V) and diagonal detail (D) coefficients respectively as shown in Figure 2.

**WAVELET PACKETS ENERGY COMPUTATION**: In order to obtain the most texture information in packet sub images, we have used an energy measure. The

mean energy distribution allows evaluating which packets are used to compute the normalized adapted threshold for our iris code generation. The energy measure i E for a wavelet packet sub image i W can be computed as follows

$$E_i = \sum_{j,k} W_i (j,k)^2 \tag{1}$$

Figure 3(a) plots the mean vitality conveyance for the 64 wavelet bundles subimages appeared in Figure 1. This figure shows that energies of the wavelet bundles 1 and 49 are the fitting energies and the most reasonable to register the adjusted limit for iris code age. Be that as it may, in Figure 3(b), the energies of the wavelet parcels 1 and 3 are the proper energies. Then again in [18], the creators have referenced that the parcel 2 and 10 are constantly used to figure their iriscode at the same time, the most surface data are situated in bundles (subimages) 1 and 49. This shows the creator's supposition for the iris picture

Mark calculation utilizing wavelet parcels 2 and 10 isn't in every case genuine on the grounds that they have been utilizing the mean vitality appropriation for the 149 opened up pictures of their iris database. This outcome has been affirmed by the creators of [21] who have referenced that the HD conveyance for the CASIA database has not been performed at this point utilizing the methodology [19]. In addition, Table 1 shows the initial four maximal vitality esteems for the 64 sub pictures for every iris example of the Image 088 of CASIA database. Unmistakably, we have not a similar prevailing vitality for every example picture iris. Figure 4 shows those bundles 2, 49 and 7 holds a lot of vitality too for the 756 CASIA iris pictures. It is in this manner fascinating to assess additionally the conceivable outcomes of utilizing those bundles as suitable energies to create iris codes as depicted in [19].

#### III. EXISTING SYSTEM

In the current framework all the verifications used to be done on different ways like secret word confirmation, key based authentication, otp based validation ,bio metric , rfid put together thus with respect to. All these crude confirmation frameworks are having a few points of interest and equivalent number of impediments in their working functionalities. There is no idea like verification utilizing IRIS acknowledgment and approval in the current framework.

#### LIMITATION OF EXISTING SYSTEM

The entire current framework is having a few impediments in their working functionalities like:

- 1. In the crude secret phrase based verification system, there are parcel of favorable circumstances in recognizing the client precisely during login phase, but still face an issue with keyloggers who unlawfully get to the mystery keys which are submitted at the hour of client login.
- 2. In the crude OTP based confirmation, there are part of preferences in giving authorizations for just approved clients who are enrolled with a substantial mail id and portable numbers, but still face an issue with SQL infusions.
- 3. In the crude Bio Metric based validation systems, all the clients fingerprints are caught and put away in a mystery area and thus attempt to coordinate the clients regularly dependent on their thumb. But this is additionally having a ton of impediments like making an intermediary layer for the thumb impression and imagining as a substantial client at the hour of confirmation.
- 4. There is no single technique which can give best security regarding verification and approval by utilizing IRIS

## IV. PROPOSED SYSTEM AND METHODS

In the proposed system we try to design Iris recognition and authentication as main source for recognizing a person by analyzing the apparent pattern of his or her iris. In comparison to face, fingerprint and other biometric traits there is still a great need for substantial mathematical and computer-vision research and insight into iris recognition. The project converts a photo of an eye to an 'unrolled' depiction of the subject's iris and matches the eye to the agent's memory. If a match is found, it outputs a best match. The current functionality matches that proposed in the original requirements.

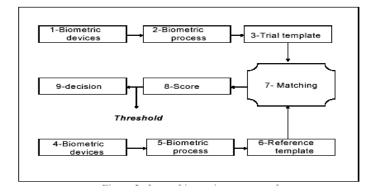
#### ADVANTAGES OF THE PROPOSED SYSTEM

The following are the advantages of the proposed system. They are as follows:

- 1. The current system uses Eye as a main source for authentication.
- 2. The current system try to capture eye images and convert that IRIS into unrolled images which is not at all identified by any one.
- 3. The current system is not having any sort of limitations to morph or pretend by the un-authorized users.

13CR

#### V. THE PROPOSED APPROACH



#### **MODULES**

Implementation is the stage where the theoretical design is converted into programmatically manner. In this stage we will divide the application into a number of modules and then coded for deployment. We have implemented the proposed concept on Java programming language with JSE as the chosen language in order to show the performance this proposed Mixed Stegnography. The front end of the application takes AWT,SWINGS and SECURITY PACKAGE and as a Back-End Data base we took some sample digital data collected from the PC. The application is divided mainly into following 5 modules. They are as follows:

- 1) File
  - a) Load agent
  - b) exit
- 2) Scan an Eye
  - a) Preprocessing Techniques
- 3) Save into memory
- 4) Match against my memory
- 5) View my Memory

Now let us discuss about each and every module in detail as follows:

#### 1 File Module

In this module the Application will try to loan the file as input. Here the file is nothing but an sample IRIS image with clear picture clarity and appearance. Once the image is uploaded the image will undergo the internal process and this image will be converted into gray scale image and then finally this will be converted into unrolled manner. This unrolled state acts as a agent for verification of user during user authentication.

## 2 Scan an Eye Module

In this module the sender will try to choose scan an eye module in which he want to verify the identity of user. At this stage the user will browse the option like scan eye and then he will load the eye and once the eye is loaded now he can press pre-process button and this will be loaded into the application for verification purpose.

#### 3 Save into Memory Module

In this module the eye which is scanned will be automatically loaded into the memory and this memory will acts as a backup for storing this unrolled data. Once the image is loaded inside the un rolled state the values are stored in the my memory section and if the image is matched with any of the previous unrolled data, the memory willupdate as image is matched and found.

#### 4 Match against the Memory Module

In this module the user who try to scan an eye and match the image with previously stored images in the database, he will first convert the image into un rolled state and once the image is converted into unrolled state the coordinates are matched with the previous loaded images and if they both have similarity then the application will show the result as image is found and it will also display the name of that matched user.

#### 5 View My memory Module

In this module those images which are matched by the database and the application will store the history of all such images into the memory location. This will be used for the reference as log purpose for the admin.

#### VI. **RESULTS AND SCREENS**

## Match the Eye Against the Memory

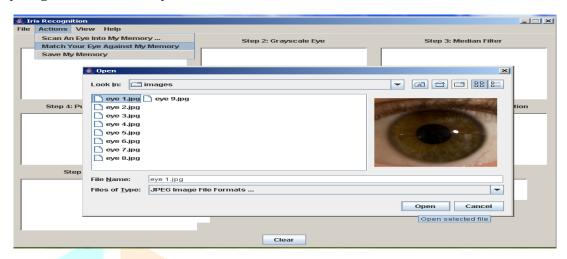


Figure Match the Eye Against the Memory

## Image is Matched and Result Found

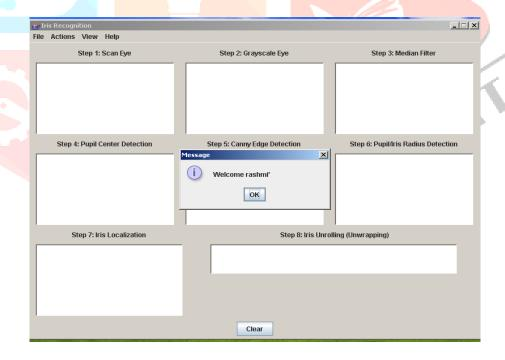


Figure Represents the Image is Matched

## When Image is not Matched with memory

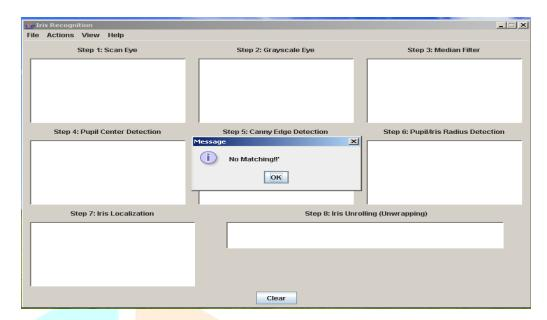
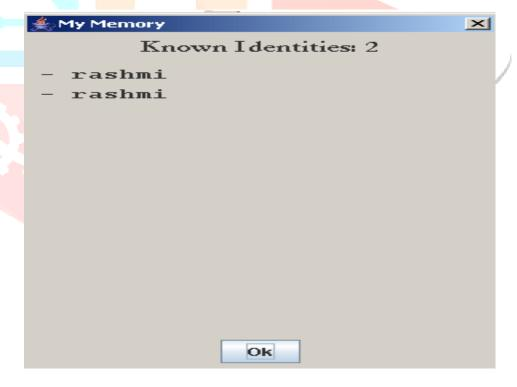


Figure Represents the Image Not Matched

## **View My Memory**



#### VII. CONCLUSION

The essential focal point of this work is an individual validation framework dependent on human iris check utilizing wavelet parcels decay. The proposed strategy utilizes just suitable bundles with prevailing energies to encode iris surface concurring the adjusted edges. The convenience of this methodology was affirmed in the tests led here, which uncovers that the check results with an EER=0.3% has been gotten for bundles mix, which implies that our framework is suitable for high security situations.

#### VIII. REFERENCES

- [1] Ales Muron and Jaroslav Pospisil, "The human iris structure and its usages," *Acta Univ. Palacki. Olomuc. Fac.Rerum Nat. Phys.*, vol. 39, 2000, pp. 87–95.
- [2] J.G. Daugman, "High confidence visual recognition of persons by a test of statistical independence," *IEEE Trans. on Pattern Analysis and Machine Intelligence*, vol. 15, no. 11, Nov 1993, pp. 1148–1160.
- [3] J.G. Daugman, "Demodulation by Complex-Valued Wavelets for Stochastic Pattern Recognition," *Int'l J. Wavelets, Multiresolution and Information Processing*, vol. 1, no. 1, 2003, pp. 1-17.
- [4] R. Wildes, J. Asmuth, G. Green, S. Hsu, R. Kolczynski, J. Matey, and S. McBride, "A Machine-Vision System for Iris Recognition," *Machine Vision and Applications*, vol. 9, 1996, pp. 1-8.
- [5] H. Proenc and L. A. Alexandre, "Toward Noncooperative Iris Recognition:

  A Classification Approach Using Multiple Signatures", IEEE Trans.

  on Pattern Analysis and Machine Intelligence, vol. 29, no. 4, Nov 2007, pp.
- [6] Kwanghyuk Bae, Seungin Noh, and Jaihei Kim, "Iris feature extraction using independent component analysis," Proc. 4th Intl. Conf. on Audio and Video Based Biometric Person Authentication LNCS, vol. 2688, 2003, pp.